

2006 Reader-Friendly Adopted Budget

2005-06 Budget Comparison

| | 2005 Adopted | 2006 Adopted |
|---------------------------------------|--------------|--------------|
| Total Budget | 123,669,469 | 125,160,189 |
| Non Local Share | 59,888,370 | 59,356,482 |
| Local Share | 63,781,099 | 65,803,707 |
| Revenues Sales Tax | 24,769,403 | 26,000,000 |
| Property Tax | 33,103,540 | 33,102,442 |
| General Fund | 1,454,235 | 2,818,820 |
| Other | 3,445,975 | 3,872,674 |
| Property Tax Tax Per \$1,000 Assessed | 7.18 | 6.59 |
| Rate Increase/Decrease | -3.9% | -8.2% |
| Tax on \$100,000 home | \$718.00 | \$659.00 |
| Tax Levy Change | \$2,046,137 | -\$1,098 |
| Tax Levy % Change | 6.59% | 0% |

More than half of the County's total budget revenues come from State and Federal aid, user fees, and various non-tax sources.

The other portion of the budget, known as the "Local Share", is supported with locally raised revenues, primarily sales and property tax.

Each 1 percent increase in County property tax levy raises about \$310,574 in revenue.

Contents

| INTRODUCTION | 1 |
|---------------------------------------|------------|
| CHARTS AND GRAPHS | |
| CAPITAL PROJECTS | |
| MANDATES | |
| 2006 ADOPTED BUDGET BREAKDOWN | |
| BUDGET AND CAPITAL | |
| Personnel Department | 26 |
| Outside Colleges | 28 |
| Tompkins Cortland Community College | 28 |
| Capital Projects | 29 |
| Contingent Fund | 29 |
| Insurance Reserve | 29 |
| Non Property Tax | 30 |
| FACILITIES AND INFRASTRUCTURE | 31 |
| Facilities Division | 31 |
| Highway Division | 32 |
| Information Technology Services | 34 |
| Ithaca Tompkins Regional Airport | 35 |
| Public Works Administration | 35 |
| Solid Waste Management Division | 36 |
| GOVERNMENT OPERATIONS | 37 |
| Board of Elections | 37 |
| County Administration | 38 |
| County Attorney | 39 |
| County Clerk | 40 |
| Department of Assessment | 41 |
| Finance Department | 42 |
| Human Rights Commission | 43 |
| Legislature | 44 |
| Weights and Measures | 4 5 |
| County Historian | 4 5 |
| Rural Library Services | 46 |
| The History Center in Tompkins County | 46 |
| Tompkins County Public Library | 47 |

| HEALTH AND HUMAN SERVICES | 48 |
|---|----------------|
| Finance Department- Dog Damage | 4 8 |
| Health Department | 48 |
| Mental Health Department | 54 |
| Office for the Aging | 59 |
| Recreation Partnership- Youth Services Department | 61 |
| Social Services, Department of | 62 |
| Youth Services Department | 64 |
| Animal Control - SPCA | 66 |
| Cooperative Extension | 67 |
| Human Services Coalition - Planning | 67 |
| Human Services Coalition - Community Agencies | 68 |
| Tompkins Community Action | 71 |
| PLANNING, DEVELOPMENT & ENVIRON. QUALITY | 72 |
| Planning Department | 72 |
| Workforce Development | 73 |
| Community Celebrations | 74 |
| Ithaca-Tompkins County Transportation Council | 74 |
| Soil & Water Conservation District | 75 |
| Tompkins Consolidated Area Transit | 75 |
| Tompkins County Area Development | 76 |
| Tourism Promotion & Community Arts Partnership | 76 |
| PUBLIC SAFETY | 77 |
| Assigned Counsel | 77 |
| District Attorney | 78 |
| Emergency Response | 79 |
| Probation and Community Justice Department | 80 |
| Sheriff's Office | 83 |
| STOP DWI | 85 |
| Community Dispute Resolution Center | 85 |
| Offender Aid & Restoration | 86 |
| Offender Aid & Restoration GLOSSARY OF TERMS | 86 8 |

INTRODUCTION

ABOUT COUNTY GOVERNMENT

The primary function of a county government in New York State is to protect the health, safety, and well-being of all its residents; and to provide leadership and support in countywide concerns.

COUNTYWIDE SERVICES: County government is the local deliverer of state and federally regulated welfare, mental health, and public health services. County government is the main repository for public records. County government maintains an extensive network of roads and bridges. It provides police protection through a sheriff's office, and is responsible for prosecution of criminals and the disposition of offenders. It carries out election law and assures the right of every citizen to vote. These services and others are carried out by county employees and through contracts with not-for-profit agencies and service providers.

DEPARTMENTS AND AGENCIES: Services are delivered by the Counties twenty-seven departments, and through contracts with local and regional not-for-profit agencies.

COUNTY LEGISLATURE: Tompkins County's services, spending, and taxation are overseen by the 15 members of the County Legislature, who are elected every four years from 15 legislative districts of approximately equal population size. The current Legislature is January1, 2006 until December 31, 2009. The Legislature's role is to set policy and determine the best use of taxpayer money. Policy decisions and oversight of service delivery are carried out by the County Administrator and heads of departments and divisions within County government.

PROGRAM COMMITTEES: Most policy decisions made by the Legislature are first discussed by program committees, which oversee activities and budgets for departments, agencies, and programs. The 2005 standing program committees:

- Budget and Capital Program Committee
- Facilities and Infrastructure Committee
- Government Operations Committee
- Health and Human Services Committee
- Planning, Development and Environmental Quality Committee
- Public Safety Committee

TOTAL BUDGET VS. LOCAL SHARE: The total County Budget includes all revenues and expenses, including state and federal aid. A significant portion of County government's revenue consists of state and federal funding mandated or earmarked for specific programs, primarily in the fields of public health, mental health, probation, and social services. The **Local Share** is the portion of the budget that is supported with revenue raised within the county, primarily through sales and real property tax. Some programs have no, or very little, local funding. Other programs depend completely on local funding.

FROM REQUESTS TO FINAL BUDGET: Tompkins County's fiscal year corresponds to the calendar year. The annual process of determining a budget starts when the Legislature sets fiscal guidelines for the year to come. The departments and funded agencies then submit budget requests to the County Administrator. The Administrator reviews the requests and presents a recommended tentative budget to the Legislators, who meet as the Expanded Budget Committee under the leadership of the Budget Committee chair. The Expanded Budget Committee recommends amendments (reductions or additions) to the tentative budget. The tentative budget is then presented for public review and comment. A public hearing is held, and the final budget approval is made by simple majority vote of the Legislature, usually in November.

OVER-TARGET REQUESTS: All county departments and directly-funded agencies are required to present "over-target requests" for funding above their current year's base. These over-target requests (OTRs) are reviewed first by the County Administrator and then the Expanded Budget Committee.

PROPERTY TAX LEVY AND RATE: The property tax levy is the entire amount that must be raised from property tax. The property tax rate is the amount of tax charged per each \$1,000 of assessed property value. Tompkins County property tax makes up about one-fourth of the average property tax bill. The remainder is school, city, town, and village tax. Property owners who have experienced increases in assessed value will pay more in taxes than those whose property values have remained flat or declined.

MANDATES: Public services that the County is required by law to provide are called mandates. Some mandates come with adequate funding from the state or federal government. Others are "un-funded mandates" and must be paid for from local tax revenues. New York State has recently slowed a trend of pushing more and more of the expenses for Medicaid and other mandated services down to county governments, allowing soaring local property tax rates to level off.

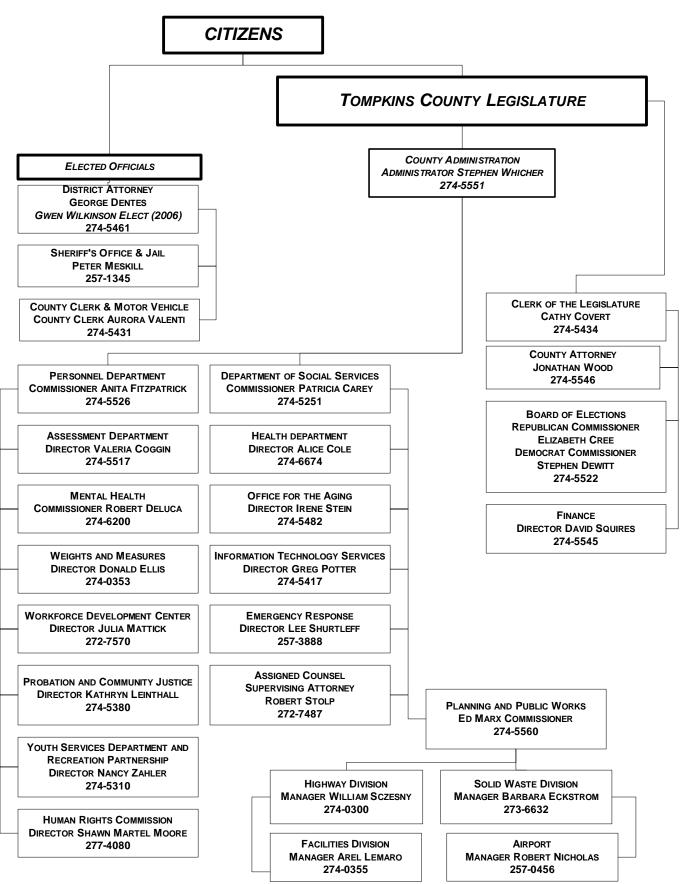
TOMPKINS COUNTY LEGISLATURE

320 North Tioga Street, Ithaca, NY 14850 Phone: 607-274-5434 Fax: 607-274-5430 www.tompkins-co.org/bor 2005 Chair: Tim Joseph 2005 Vice-Chair: Michael Lane

2005 Budget and Capital Committee Chair: Michael Koplinka - Loehr

| District 1, City of Ithaca | Barbara Blanchard (D) Retired | | 277-1374 | bb35@cornell.edu |
|-----------------------------------|-------------------------------|---|----------|---|
| Legislator Elect (2006) | Pamela Mackesey (D) | 323 Pleasant St Ithaca, NY 14850 | 273-6203 | pmakesey@tweny.rr.com |
| District 2, City of Ithaca | Leslyn McBean-Clairborne (D) | 528 West Clinton St. Ithaca 14850 | 277-5104 | |
| District 3, City of Ithaca | Richard Booth (D) | 510 Mitchell Street, Ithaca 14850 | 272-6573 | rsb6@cornell.edu |
| District 4, City of Ithaca | Nancy Schuler (D) Retired | | 272-7298 | |
| Legislator Elect (2006) | Nathan Shinagawa (D) | 307 Stewart Ave Ithaca, NY 14850 | 280-7557 | nshinagawa@tompkins.co.org |
| District 5, City of Ithaca | Katherine Luz Herrera (D) | 116 Utica Street Ithaca 14850 | 273-8169 | klh7@cornell.edu |
| District 6, Lansing | Thomas Todd (R) Retired | | 533-7350 | |
| Legislator Elect (2006) | Michael Sigler (R) | 218 Peruville Rd Freeville, NY 13068 2585 Slaterville Rd. | 339-7978 | Mike.sigler@yahoo.com |
| District 7, Danby/Caroline | Frank Proto (R) | Slaterville Springs 14881 | 277-4875 | |
| District 8, Enfield/Newfield | Daniel Winch (R) Retired | | 564-7813 | dmw3@cornell.edu |
| Legislator Elect (2006) | Greg Stevenson (D) | 130 Harvey Hill Road Ithaca, NY 14850 | 273-2439 | gwstevens@htva.net |
| District 9, Groton/Dryden | George Totman (R) Retired | | 838-3444 | |
| Legislator Elect (2006) | Duane "Tyke" Randall (R) | 305 West Groton Rd Groton, NY 13073 | | district9_tompcolegislature@ya hoo.com |
| District 10, NE Ithaca/Lansing | Dooley Kiefer (D) | 629 Highland Road Ithaca 14850 | 257-7453 | |
| District 11, SE Ithaca Town | Michael Koplinka-Loehr (D) | 124 Crest Lane Ithaca 14850 772 Elm Street | 257-2329 | mak11@cornell.edu |
| District 12, W Ithaca Town | Tim Joseph (D) | Extension Ithaca 14850 | 277-2519 | joseph@tompkins-co.org |
| District 13, Dryden | Martha Robertson (D) | 1655 Ellis Hollow Road Ithaca 14850 | 272-0584 | mrob@twcny.rr.com |
| District 14, Dryden | Michael Lane (D) Retired | | 844-8440 | |
| Legislator Elect (2006) | Michael Hattery (R) | 4 Greystone Drive Dryden, NY 13053 | 844-4361 | mrh @cornell.edu |
| District 15, Ulysses/Enfield | Peter Penniman (D) Retired | | 387-5897 | |
| Legislator Elect (2006) | Jim Dennis (D) | 47 Elm Street Trumansburg, NY 14886 | 387-4058 | Jpd821@yahoo.com |





Tompkins County Facilities

All County facilities are handicapped accessible.

Biggs B Building, 401 Dates Drive

Health Department

County Courthouse, 320 N. Tioga Street

County Clerk

County Legislature

District Attorney

Office for the Aging

Airport Administration Building, 72 Brown Rd.

Ithaca Tompkins Regional Airport Administration

Emergency Response Center, 92 Brown Road

Department of Emergency Response

Facilities Building, 170 Bostwick Road

Highway Division

Facilities Division

Weights & Measures

Human Services Building, 320 W. State St.

Department of Social Services

Probation and Community Justice Services

Youth Services

Ithaca-Tompkins Regional Airport, 1 Culligan Drive

Airport Terminal

Mental Health Building, 201 E. Green Street

Mental Health Department

Old Jail Office Building, 125 E. Court Street

Budget and Finance

County Administration

County Attorney

Personnel

Old Courthouse, 121 E. Court Street

Planning Department

New Library Building, 101 E. Green St.

Tompkins County Public Library

Old Library Building, 312 N. Cayuga Street

Community Justice Center

Records Management

Public Safety Building, 779 Warren Road

Sheriff's Office

Corrections

Solid Waste & Recycling Center, 122 Commercial Ave.

Solid Waste Management Division

Tompkins County Annex, 128 E. Buffalo St.

Assessment Department

Board of Elections

Information Technology Services

All of the above facilities are County-owned.

County offices occupying leased space are:

Assigned Council, 171 The Commons

Department of Motor Vehicles, 301Third St.

Human Rights Commission, 120 W. State St.

Workforce Development, Center Ithaca

2006 Adopted Budget

LOCAL SHARE, 2003-2006

| Expenses | 2003 | 2004 | 2005 | 2006 |
|--|-----------------|-----------------|-----------------|-----------------|
| Total | \$52,710,344 | \$59,255,236 | \$63,781,099 | \$65,803,707 |
| Included in total expenses: | | | | |
| Mandated Services | 13,769,142 | 17,245,202 | 17,993,642 | 16,908,068 |
| Non-mandated Services (base budgets) | 27,864,259 | 32,708,303 | 36,113,877 | 39,000,578 |
| Over Target Requests – Programs and Operating | 5,069,368 | 3,025,470 | 1,989,428 | 3,394,477 |
| Over Target Requests - Capital Projects | 287,471 | 1,121,998 | 2,513,939 | 360,618 |
| Revenues | | | | |
| Included in total revenues: | | | | |
| Sales Tax | 22,300,000 | 22,781,743 | 24,769,403 | 26,000,000 |
| Property Tax | 25,113,783 | 31,057,403 | 33,103,540 | 33,102,442 |
| Other General Revenue** | 3,705,202 | 3,628,666 | 3,445,975 | 3,872,674 |
| General Fund Appropriation | 1,456,922 | 1,568,720 | 2,312,981 | 2,818,820 |
| TOTAL ASSESSED PROPERTY VALUE | \$3,891,104,591 | \$4,159,058,557 | \$4,612,905,463 | \$5,024,073,912 |
| PROPERTY TAX | . , , , | . , , , | . , , , | . , , , |
| Tax Levy*** (total of all property tax collected) | +17.80% | +23.67% | +6.59% | 0.00% |
| Tax Rate (per \$1,000 of assessed value) | +13.44% | +15.70% | -3.9% | -8.20% |
| Tax Amount (per \$1,000 of assessed value) | \$6.45 | \$7.46 | \$7.18 | \$6.59 |
| Taxes on \$100,000 Taxable Property | +\$76.47 | +\$101.33 | -\$29.11 | -\$58.75 |
| Fund Balance Used to Reduce Tax Levy | \$46,000 | _ | 1,201,703 | \$1,361,615 |
| ** very entre of the medical entre of the contract of the cont | | | | |

^{**} revenues from interest on investments, rental fees, interest and penalties on delinquent taxes, etc.

ASSESSED VALUE, TAX LEVY, PROPERTY TAX, AND FUND BALANCE: 10-YEAR HISTORY

| | Total Assessed Value | County Tax Levy | Levy Change | County Property Tax | County Property Tax on a \$100,000 Home | Increase / Decrease |
|------|-------------------------|--------------------|-------------|------------------------|---|------------------------|
| 1996 | 3,503,501,212 | 17,482,118 | 0.34% | \$4.99 | \$499 | \$1 |
| 1997 | 3,530,312,370 | 17,919,915 | 2.50% | \$5.08 | \$508 | \$9 |
| 1998 | 3,529,220,885 | 17,649,481 | -1.51% | \$5.00 | \$500 | -\$8 |
| 1999 | 3,538,873,273 | 18,388,879 | 4.19% | \$5.20 | \$520 | \$20 |
| 2000 | 3,558,007,723 | 18,914,064 | 2.86% | \$5.32 | \$532 | \$12 |
| 2001 | 3,679,415,322 | 20,033,105 | 5.92% | \$5.44 | \$544 | \$13 |
| 2002 | 3,747,276,753 | 21,319,784 | 6.42% | \$5.69 | \$569 | \$24 |
| 2003 | 3,891,104,591 | 25,113,783 | 17.80% | \$6.45 | \$645 | \$76 |
| 2004 | 4,159,058,557 | 31,057,403 | 23.67% | \$7.47 | \$747 | \$101 |
| 2005 | 4,612,905,463 | 33,103,560 | 6.59% | \$7.18 | \$718 | -\$29 |
| 2006 | 5,022,756,306 | 33,102,442 | 0.00% | \$6.59 | \$659 | -\$59 |

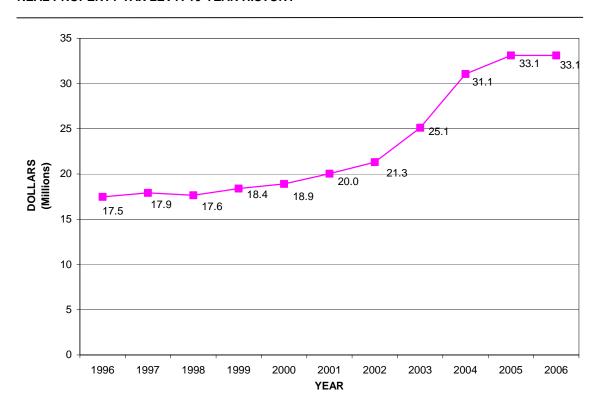
Definitions:

Total assessed value is the sum of the assessments of all taxable properties in the County.

Tax levy is the total amount of property tax needed to balance the County budget after all other revenues are calculated. The **median assessment** for residential property in Tompkins County in 2005 was \$131,000. However, to reduce confusion, the sample tax payments above are calculated from a base of \$100,000.

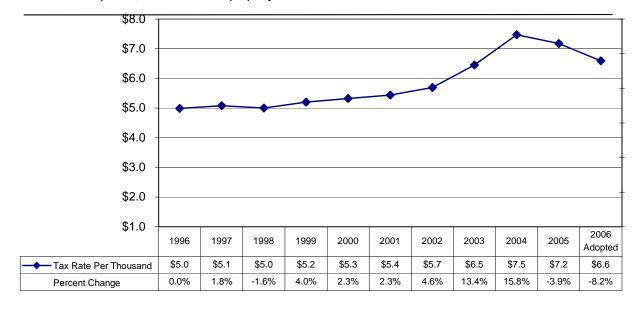
^{***} Each 1 percent increase in tax levy raises \$310,574

REAL PROPERTY TAX LEVY: 10-YEAR HISTORY

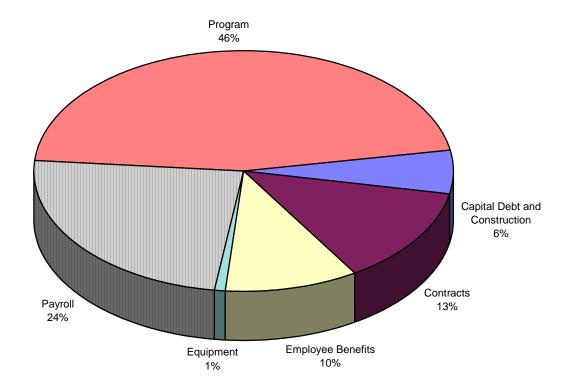


TOMPKINS COUNTY PROPERTY TAX RATE: 10-YEAR HISTORY

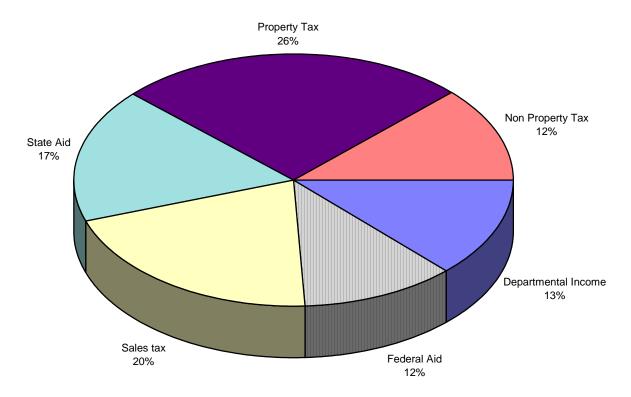
Gross tax rate per \$1,000 of assessed property value.



Expense



Revenue



Budget

| | <u>2005</u> | <u>2006</u> | <u>2007</u> | 2008 | 2009 | <u>2010</u> | Retired |
|---|-------------|-------------|-------------|-----------|-----------|-------------|---------|
| Approved Capital Budget | | | | | | | |
| Road Maintenance Program | 0 | 0 | 201,500 | 403,000 | 604,500 | 806,000 | |
| Highway Federal Aid Projects | 147,839 | 147,839 | 172,325 | 172,325 | 172,325 | 172,325 | 2015 |
| Total Approved Capital Budget: | 147,839 | 147,839 | 373,825 | 575,325 | 776,825 | 978,325 | |
| Debt Service | | | | | | | |
| Ellis Hollow Road Reconstruction | 0 | 28,357 | 52,843 | 237,568 | 237,568 | 237,568 | 2016 |
| TCAT Construction | 26,377 | 21,348 | 21,348 | 21,348 | 21,348 | 21,348 | 2012 |
| GIS Development | 46,036 | 42,668 | 42,668 | 42,668 | 42,668 | 42,668 | 2012 |
| Road Reconstruction Equipment | 0 | 123,375 | 123,375 | 123,375 | 123,375 | 123,375 | 2011 |
| Human Services Space Study & Bldg Construction | 752,687 | 728,076 | 728,076 | 728,076 | 728,076 | 728,076 | 2016 |
| Mental Health Building | 293,419 | 267,241 | 293,419 | 293,419 | 293,419 | 293,419 | 2010 |
| Old Jail | 138,205 | 91,238 | 91,238 | 91,238 | 91,238 | 91,238 | 2012 |
| Public Library | 489,265 | 473,962 | 473,962 | 473,962 | 473,962 | 473,962 | 2019 |
| Salt Storage Facility | 21,093 | 17,071 | 17,071 | 17,071 | 17,071 | 17,071 | 2012 |
| Campus Master Plan Phase 1 & II | 0 | 0 | 243,777 | 243,777 | 243,777 | 243,777 | 2020 |
| Facilities Improvements | 341,807 | 191,041 | 191,041 | 191,041 | 191,041 | 191,041 | 2015 |
| Library Entry | 15,735 | 12,734 | 12,734 | 12,734 | 12,734 | 12,734 | 2012 |
| Judd Falls Road | 61,772 | 58,896 | 58,896 | 58,896 | 58,896 | 58,896 | 2010 |
| Public Safety Communication System | 0 | 1,053,000 | 1,500,000 | 1,500,000 | 1,500,000 | 1,500,000 | 2017 |
| Total Debt Service: | 2,513,939 | 3,448,156 | 4,092,226 | 4,276,951 | 4,276,951 | 4,276,951 | |
| Debt Service - Anticipated | | | | | | | |
| Road Reconstruction Equipment | 123,375 | 0 | 0 | 0 | 0 | 0 | |
| Public Safety Communication System | 1,500,000 | 447,000 | 0 | 0 | 0 | 0 | |
| Total Debt Service - Anticipated: | 1,623,375 | 447,000 | 0 | 0 | 0 | 0 | |
| Over-Target Request - Onetir | ne | | | | | | |
| Tompkins County Surficial Aquifer Studies | 77,255 | 77,255 | 77,255 | 84,370 | 122,114 | 122,114 | |
| TCAT Construction | 86,952 | 35,767 | 40,350 | 28,383 | 0 | 0 | |
| Road Maintenance Program | 237,366 | 0 | 0 | 0 | 0 | 0 | |
| Highway Federal Aid Projects | 0 | 24,396 | 0 | 0 | 0 | 0 | |
| Total Over-Target Request - Onetime: | 401,573 | 137,418 | 117,605 | 112,753 | 122,114 | 122,114 | |
| Over-Target Request - Ongoi | ng | | | | | | |
| Center of Government and Downtown Public Buildings Restoration & Construction Project | 50,000 | 0 | 0 | 623,665 | 623,665 | 623,665 | 2025 |
| Health Department Building Construction Project | 50,000 | 0 | 510,408 | 510,408 | 510,408 | 510,408 | 2025 |
| Road Maintenance Program | 0 | 201,500 | 201,500 | 201,500 | 201,500 | 201,500 | |
| Total Over-Target Request - Ongoing: | 121,700 | 223,200 | 733,608 | 1,357,273 | 1,357,273 | 1,357,273 | |
| Total Capital Program Cost: | 4,808,426 | 4,403,613 | 5,317,264 | 6,322,302 | 6,533,163 | 6,734,663 | |

Note: Most projects are tentative in scope and commitment. Funds are generally appropriated for planning and design prior to finalization. Projects are funded by enterprise funds (generated by the department) or county local share (taxes). Resolutions must be brought forward as projects reach full definition to award bid or authorize a bond issuance. Amendments to the Capital Program and authorization to borrow funds requires a 2/3 vote.

| | Adopted | | | Pro | | |
|---|----------|-----------|-----------|-----------|-----------|-----------|
| | 2005 | 2006 | 2007 | 2008 | 2009 | 2010 |
| Approved Capital Budget | | | | | | |
| Road Maintenance Program | 0 | 0 | 201,500 | 403,000 | 604,500 | 806,000 |
| Start:2006 Completion: 2010 Project Cost: 15,345,000 Local Share: 8,830,000 This project will support a five-year rehabilitati reconstruction highway maintenance plan. Oversight Committee: Facilities and Infrastructure | | | | | | |
| Highway Federal Aid Projects | 147,839 | 147,839 | 172,325 | 172,325 | 172,325 | 172,325 |
| Road maintenance program supported by federal aid. Oversight Committee: Facilities and Infrastructure | | | | | | |
| Total Approved Capital Budget: | 5147,839 | \$147,839 | \$373,825 | \$575,325 | \$776,825 | \$978,325 |

Note: Most projects are tentative in scope and commitment. Funds are generally appropriated for planning and design prior to finalization. Projects are funded by enterprise funds (generated by the department) or county local share (taxes). Resolutions must be brought forward as projects reach full definition to award bid or authorize a bond issuance. Amendments to the Capital Program and authorization to borrow funds requires a 2/3 vote.

| | • | Adopted | | Proje | | |
|---|--|---------|---------|---------|---------|---------|
| | 2005 | 2006 | 2007 | 2008 | 2009 | 2010 |
| Debt Service | | | | | | |
| Ellis Hollow Road Reconstruction | 0 | 28,357 | 52,843 | 237,568 | 237,568 | 237,568 |
| Project Cost: 2,105,000 Local Share: 2,105,000 Because of heavy vehicular use and a very deteriorated production, Ellis Hollow Road requires pavement, should drainage reconstruction in order to accommodate the murusers. The project is 3.10 miles long. There are two consections: Fox Hollow Road to Genung Road (1.6 miles) Genung Road to Thomas Road (1.5 miles). Ellis Hollow classified as a Rural Major Collector and is used by responsible as a Rural Major Collector and is used by responsible (ADT) count ranging from 3,000 - 4,500 vehicles pealso serves a significant number of pedestrians and bicyclass recreation and a mode of travel to such destinations as University and East Hill Plaza. **Oversight Committee: Facilities and Infrastructure** | avement der and lti-modal ntinuous les) and road is sidential, ge Daily er day. It ists both | | | | | |
| TCAT Construction | 26,377 | 21,348 | 21,348 | 21,348 | 21,348 | 21,348 |
| Start:2004 Completion: 2009 Project Cost: 14,775,179 Local Share: 433,569 Consolidated transit center on Willow Avenue Oversight Committee: Budget and Capital | | | | | | |
| GIS Development | 46,036 | 42,668 | 42,668 | 42,668 | 42,668 | 42,668 |
| Start:2006 Completion: 2006 Project Cost: 50,000 Local Share: 0 The project will include the development of a complex catalog of the airport's infrastructure to make information and future construction easier. Oversight Committee: Facilities and Infrastructure | | | | | | |
| Road Reconstruction Equipment | 0 | 123,375 | 123,375 | 123,375 | 123,375 | 123,375 |
| Replaced gradall and dump truck Oversight Committee: Facilities and Infrastructure | | | | | | |
| Human Services Space Study & Bldg Construction | 752,687 | 728,076 | 728,076 | 728,076 | 728,076 | 728,076 |
| Analysis, planning, and building construction. Oversight Committee: Budget and Capital | | | | | | |
| Mental Health Building | 293,419 | 267,241 | 293,419 | 293,419 | 293,419 | 293,419 |
| Construction of the Mental Health Building on East Green Oversight Committee: Budget and Capital | Street. | | | | | |
| Old Jail | 138,205 | 91,238 | 91,238 | 91,238 | 91,238 | 91,238 |
| Conversion of former jail for use as County Offices an space. | d public | | | | | |

Note: Most projects are tentative in scope and commitment. Funds are generally appropriated for planning and design prior to finalization. Projects are funded by enterprise funds (generated by the department) or county local share (taxes). Resolutions must be brought forward as projects reach full definition to award bid or authorize a bond issuance. Amendments to the Capital Program and authorization to borrow funds requires a 2/3 vote.

Oversight Committee: Budget and Capital

| | Adopted | | | Proj | | |
|--|---------|-----------|-----------|-----------|-----------|-----------|
| | 2005 | 2006 | 2007 | 2008 | 2009 | 2010 |
| Debt Service | | | | | | |
| Public Library | 489,265 | 473,962 | 473,962 | 473,962 | 473,962 | 473,962 |
| Renovations to new library building, East Green Street Oversight Committee: Budget and Capital | | | | | | |
| Salt Storage Facility | 21,093 | 17,071 | 17,071 | 17,071 | 17,071 | 17,071 |
| Construction of facility for dry storage of road salt Oversight Committee: Budget and Capital | | | | | | |
| Campus Master Plan Phase 1 & II | 0 | 0 | 243,777 | 243,777 | 243,777 | 243,777 |
| Tompkins County's share of TC3 facility improvements. Oversight Committee: Budget and Capital | | | | | | |
| Facilities Improvements | 341,807 | 191,041 | 191,041 | 191,041 | 191,041 | 191,041 |
| Improvements to miscellaneous County buildings Oversight Committee: Facilities and Infrastructure | | | | | | |
| Library Entry | 15,735 | 12,734 | 12,734 | 12,734 | 12,734 | 12,734 |
| Reconstruction of steps and entry to old library, including Oversight Committee: Budget and Capital | g ramp | | | | | |
| Judd Falls Road | 61,772 | 58,896 | 58,896 | 58,896 | 58,896 | 58,896 |
| Ongoing Debt Service - Historic information not on file Oversight Committee: Budget and Capital | | | | | | |
| Public Safety Communication System | 0 | 1,053,000 | 1,500,000 | 1,500,000 | 1,500,000 | 1,500,000 |
| Start: 2004 Completion: 2007 | | | | | | |

Start:2004 Completion: 2007

Project Cost: 20,953,810 Local Share: 20,953,810

The Public Safety Communication System (PSCS) project will provide voice, data, and paging service to public safety

provide voice, data, and paging service to public safety responders countywide. The purpose of this project is to replace the existing microwave, separate voice, data, and paging systems, by upgrading or establishing new infrastructure sites (e.g. towers, shelters, security, generators) as necessary, to house microwave, integrated voice and data systems, and paging transmission equipment. A microwave system provides a pipeline allowing voice and data communications transmitted on frequencies from portable and mobile units in the field, to be sent and received countywide on a Land Mobile Radio system.

Oversight Committee: Public Safety

Total Debt Service: \$2.

\$2,513,939 \$3,448,156 \$4,092,226 \$4,276,951 \$4,276,951 \$4,276,951

| | | Adopted | | Projected | | |
|---|---|-----------|------|-----------|------------|------|
| | 2005 | 2006 | 2007 | 2008 | 2009 | 2010 |
| Debt Service - Anticipated | | | | | | |
| Road Reconstruction Equipment | 123,375 | 0 | 0 | 0 | 0 | 0 |
| Replaced gradall and dump truck Oversight Committee: Facilities and Infrastructu | ıre | | | | | |
| Public Safety Communication System | 1,500,000 | 447,000 | 0 | 0 | 0 | 0 |
| Start:2004 Completion: 2007 Project Cost: 20,953,810 Local Share: 2 The Public Safety Communication System (PS provide voice, data, and paging service to responders countywide. The purpose of this protente existing microwave, separate voice, data, and by upgrading or establishing new infrastructure shelters, security, generators) as necessary, to hintegrated voice and data systems, and paging equipment. A microwave system provides a provide and data communications transmitted on portable and mobile units in the field, to be secountywide on a Land Mobile Radio system. Oversight Committee: Public Safety | SCS) project will o public safety ject is to replace paging systems, ites (e.g. towers, ouse microwave, ing transmission pipeline allowing frequencies from | | | | | |
| Total Debt Service - Anticipated: | \$1,623,375 | \$447,000 | \$0 | \$0 | \$0 | \$0 |

Note: Most projects are tentative in scope and commitment. Funds are generally appropriated for planning and design prior to finalization. Projects are funded by enterprise funds (generated by the department) or county local share (taxes). Resolutions must be brought forward as projects reach full definition to award bid or authorize a bond issuance. Amendments to the Capital Program and authorization to borrow funds requires a 2/3 vote.

| | | Adopted | | Pro | | |
|---|---|-----------|-----------|-----------|-----------|-----------|
| | 2005 | 2006 | 2007 | 2008 | 2009 | 2010 |
| Over-Target Request - Onetime | | | | | | |
| Tompkins County Surficial Aquifer Studies | 77,255 | 77,255 | 77,255 | 84,370 | 122,114 | 122,114 |
| Project Cost: 6,530,396 Local Share: 2,34 Products: Water Resources Investigation Reports models for select aquifers. Data and information include well locations, surficial geology, groundwat flow, water quality data, general aquifer charact groundwater-surface water interactions. Project w more thorough understanding of aquifers to help ensure adequate public drinking water supplistrategies for groundwater protection, identify aquifer supporting future development, ensure heal environments, and comply with the State's Scassessment Program. **Oversight Committee: Planning** | , maps, and obtained will er directional teristics, and will provide a protect and les, developers suitable for lithy aquatic | | | | | |
| TCAT Construction | 86,952 | 35,767 | 40,350 | 28,383 | 0 | 0 |
| Start:2004 Completion: 2009 Project Cost: 14,775,179 Local Share: 433, Consolidated transit center on Willow Avenue Oversight Committee: Budget and Capital | 569 | | | | | |
| Road Maintenance Program | 237,366 | 0 | 0 | 0 | 0 | 0 |
| Start:2006 Completion: 2010 Project Cost: 15,345,000 Local Share: 8,83 This project will support a five-year rehab reconstruction highway maintenance plan. Oversight Committee: Facilities and Infrastructure | • | | | | | |
| Highway Federal Aid Projects | 0 | 24,396 | 0 | 0 | 0 | 0 |
| Road maintenance program supported by federal aid. Oversight Committee: Facilities and Infrastructure | | | | | | |
| Total Over-Target Request - Onetime: | \$401,573 | \$137,418 | \$117,605 | \$112,753 | \$122,114 | \$122,114 |

| | Adopted | | | Projected | | |
|--|---------|-----------|--------------|---------------|--------------|-----------|
| | 2005 | 2006 | 2007 | 2008 | 2009 | 2010 |
| Over-Target Request - Ongoing | | | | | | |
| Center of Government and Downtown Public Buildings Restoration & Construction Project | 0,000 | 0 | 0 | 623,665 | 623,665 | 623,665 |
| Start:2003 Completion: 2008 | | | | | | |
| Project Cost : 8,300,813 Local Share : 8,300,813 | | | | | | |
| This project is part of a comprehensive study currently un review to address the long-term space needs of various co- departments. | | | | | | |
| Oversight Committee: Facilities and Infrastructure | | | | | | |
| Health Department Building Construction Project 50 | ,000 | 0 | 510,408 | 510,408 | 510,408 | 510,408 |
| Start:2003 Completion: 2007 Project Cost: 6,545,100 Local Share: 6,545,100 This project is currently under review. This project includes cost of planning, designing, and constructing a new building the Health Department. | | | | | | |
| Oversight Committee: Facilities and Infrastructure | | | | | | |
| Road Maintenance Program | 0 | 201,500 | 201,500 | 201,500 | 201,500 | 201,500 |
| Start:2006 Completion: 2010 | | | | | | |
| Project Cost: 15,345,000 Local Share: 8,830,000 | | | | | | |
| This project will support a five-year rehabilitation reconstruction highway maintenance plan. | and | | | | | |
| Oversight Committee: Facilities and Infrastructure | | | | | | |
| Total Over-Target Request - Ongoing: \$121 | ,700 | \$223,200 | \$733,608 \$ | 1,357,273 \$1 | ,357,273 \$1 | 1,357,273 |

Adopted Projected
2005 2006 2007 2008 2009 2010

Tompkins County Airport Enterprise Funding

Expand GA Ramp Phase III

No Local Share

Start:2009 Completion: 2010

Project Cost: 580,000 Local Share: 0

Expand the GA Ramp by 10,000 square yards. This project will provide additional parking for transient and GA aircraft. At times the ramp can become congested with general aviation aircraft.

Oversight Committee: Facilities and Infrastructure

Build Second General Aviation (GA) Hangar

No Local Share

Start:2006 Completion: 2007

Project Cost: 1,000,000 Local Share: 0

The overall Fixed Base Operator (FBO) improvements include construction of a large multi-purpose hangar to replace an existing hangar. The current hangar is in very poor condition and a new one will be more energy efficient and present a much better image of the FBO and airport.

Oversight Committee: Facilities and Infrastructure

General Obstruction Clearance inc. Environmental Analysis

Start:2004 Completion: 2006

Project Cost: 650,000 Local Share: 0

Removal of shrubs and small trees in Runway Protection Zone (RPZ) Runway 32 Approach End. This needs to be done periodically to ensure continued safe operation of aircraft.

Oversight Committee: Facilities and Infrastructure

Reconfiguration of Parking Lots

Start:2006 Completion: 2006

Project Cost: 125,000 Local Share: 0

Reconfigure terminal public parking lots, reducing the number of short term spaces, while increasing the number of long term spaces, producing an overall net increase of 53 parking spaces. Both parking lots are close to capacity at certain times of the year. This project is dependent on future parking lot usage.

Oversight Committee: Facilities and Infrastructure

Runway Safety Area Analysis and Improveme

Start:2007 Completion: 2009

Project Cost: 3,000,000 Local Share: 0

This project will include a study required by Federal Aviation Administration to ensure the airport operates at an optimum level of safety. The study will produce various options that will be reviewed by County Legislature and the FAA to determine the best option

Oversight Committee: Facilities and Infrastructure

No Local Share

No Local Share

No Local Share

Adopted Projected
2005 2006 2007 2008 2009 2010

Tompkins County Airport Enterprise Funding

Multi-Purpose Snow Blower/Broom

No Local Share

Start:2006 Completion: 2006

Project Cost: 300,000 Local Share: 0
Periodic replacement of Airport snow removal equipment.

Oversight Committee: Facilities and Infrastructure

Air Freight Building/Aircraft Maintenance Faci

No Local Share

Start:2010 Completion: 2010

Project Cost: 1,000,000 Local Share: 0

The project will include the construction of a new building and ramp area to provide space needed by airlines for aircraft

maintenance or freight handing and storage.

Oversight Committee: Facilities and Infrastructure

Ten Unit Set of T Hangars Phase II

No Local Share

Start:2010 Completion: 2010

Project Cost: 150,000 Local Share: 0

Construct hangars to increase private (GA) aircraft storage

capacity. To be built on an as-needed basis.

Oversight Committee: Facilities and Infrastructure

Security Improvements

No Local Share

Start:2007 Completion: 2007

Project Cost: 150,000 Local Share: 0

Replacing ID System including card readers, computer, software, panels, and adding closed circuit television. Necessary to meet Transportation Security Administration (TSA) requirements.

Oversight Committee: Facilities and Infrastructure

Parallel Taxiway Phase III

No Local Share

Start:2005 Completion: 2006

Project Cost: 2,450,000 Local Share: 0

Final phase of a relocation project to provide 400 foot separation between runway and taxiway in accordance with new Federal

Standards.

Oversight Committee: Facilities and Infrastructure

Ten Unit Set of T Hangars Phase I

No Local Share

Start:2006 Completion: 2007

Project Cost: 350,000 Local Share: 0

Set of ten assorted t-hangars together with paved foundation.

Oversight Committee: Facilities and Infrastructure

Note: Most projects are tentative in scope and commitment. Funds are generally appropriated for planning and design prior to finalization. Projects are funded by enterprise funds (generated by the department) or county local share (taxes). Resolutions must be brought forward as projects reach full definition to award bid or authorize a bond issuance. Amendments to the Capital Program and authorization to borrow funds requires a 2/3 vote.

| A | dopted | | Projec | ted | |
|------|--------|------|--------|------|------|
| 2005 | 2006 | 2007 | 2008 | 2009 | 2010 |

Tompkins County Airport Enterprise Funding

Removal of GA Facility and Ramp Constructio

No Local Share

Start:2007 Completion: 2007

Project Cost: 1,000,000 Local Share: 0

This project would remove the existing General Aviation offices and hangars and convert that space into an aircraft ramp. This will occur after Phase III of the FBO development is complete.

Oversight Committee: Facilities and Infrastructure

| A | dopted | | Projec | | |
|------|--------|------|--------|------|------|
| 2005 | 2006 | 2007 | 2008 | 2009 | 2010 |

Tompkins County Solid Waste Enterprise Funding

RSWC Refurbish No Local Share

Start:2006 Completion: 2006

Project Cost: 119,000 Local Share: 0

Replacement of County owned main In-Feed conveyor for the

recyclable container processing line.

Oversight Committee: Facilities and Infrastructure

Total Capital Program Cost: \$4,808,426 \$4,403,613 \$5,317,264 \$6,322,302 \$6,533,163 \$6,734,663

MANDATED SERVICES

Legal Defense (Assigned Counsel)

For those who are financially unable to obtain their own attorney, County Law 722 requires that the County pay an attorney to represent clients charged with a crime or petitioned into Family Court (Family Court Act 262).

Outside Community Colleges

Tompkins County residents who attend a community college outside of Tompkins County are eligible for the reduced resident rate. The "home" county reimburses the college for the difference between resident and non-resident rates.

Education of Handicapped Children

Education Law, Section 4410, requires counties to pay for evaluations, therapy services, teacher / transportation aides, special education teachers, service coordinators and transportation of children ages 3 to 5 who are physically or developmentally delayed. The County has a vote on all 6 committees for pre-school special education. Services for mandate is through contracts with specialized not-for-profit agencies capable of providing the required services.

Jail Board Outs

If the Tompkins County Jail is at maximum capacity, the Sheriff must contract with other jail facilities for the boarding of prisoners. This account covers the costs associated with boarding prisoners out of the County.

Jail Medical

Prisoners remanded to the custody of the Tompkins County Sheriff may require medical attention. The NYS Division of Corrections requires that the Sheriff attend to all prisoners and see that medical needs are met.

Medical Examiner

This account pays for forensic medical services including autopsies, laboratory and radiology. Also covered are the costs for transportation from the scene to the morgue and authorized facility for the autopsy.

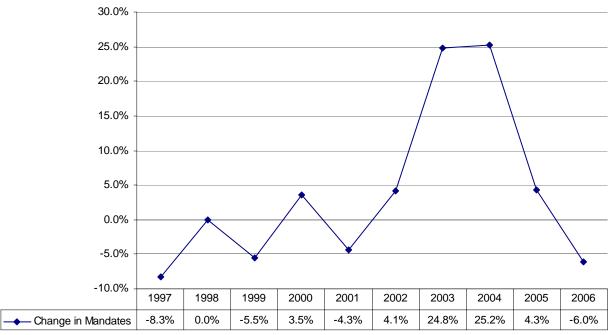
Psychiatric Expense

The cost of hospitalizing persons considered to be incompetent to stand trial and the cost of hospitalization of Tompkins County Jail inmates in psychiatric facilities.

Social Services

Programs include assistance to people in meeting their basic needs for food, clothing, and shelter and to assist those in need to become self-sufficient. Components include cash assistance, food stamps, emergency aid with shelter, food, relocation services, transitional benefits such as child care, enforcement of child support obligations, fuel and utility payment assistance, trash tag subsidies, and detection and prosecution of fraud. Additional components are in the area of services to at-risk families such as living options for children and adults who are at risk of harm from abuse or neglect, child protective services, foster care, day care inspections, and parenting classes. A major cost is Medical Assistance in the form of Medicaid. Medicaid helps to maintain its client's physical well-being by providing access to medical care for those unable to afford it. Medicaid provides payments to medical providers for a full range of services.

Percent Change in Mandates 1997 Adopted to 2006 Adopted



Percent Change

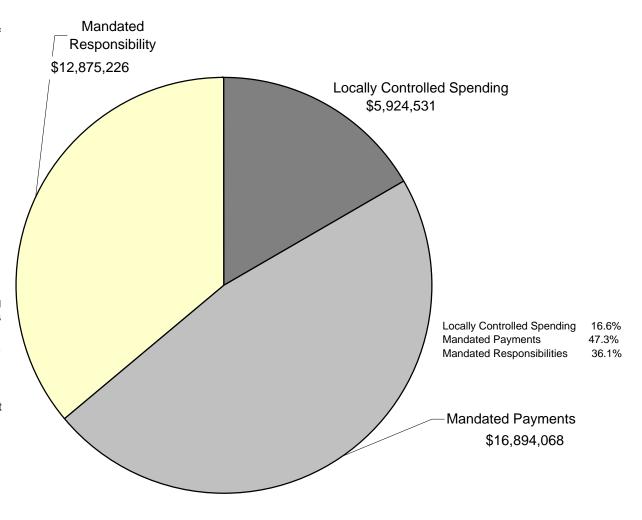
Definitions: Mandated Payments are

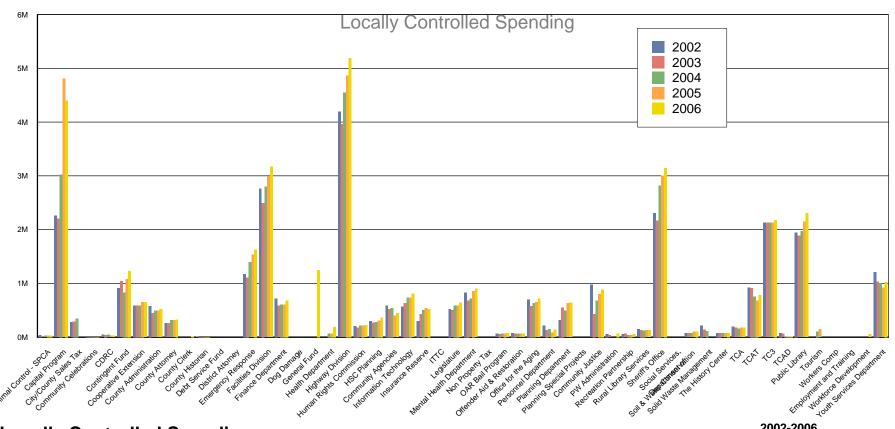
payments the County makes to, or on behalf of, others in programs that it is required to provide according to state or federal law, or as a result of court decisions. No staff or equipment costs needed to administer payments are included. The County must make these payments, but it can indirectly affect the costs through local efforts to reduce the number of people needing the services.

Mandated Responsibilities are services the County is required to provide, including administration of mandated payments. The County has some control over the cost by applying efficiencies or controlling how the mandated services are delivered.

What remains of the budget after mandated programs and responsibilities are paid is called **Locally Controlled Spending**, that is, the cost of operating County government and maintaining non-mandated programs that the Legislature has approved. These include programs the public considers core purposes for County government, such as road maintenance and the Sheriff's patrol. It also includes preventive programs that can reduce the cost of restorative or long-term remedial services. No higher level of government requires the provision of these services, which could be eliminated by Legislative action.

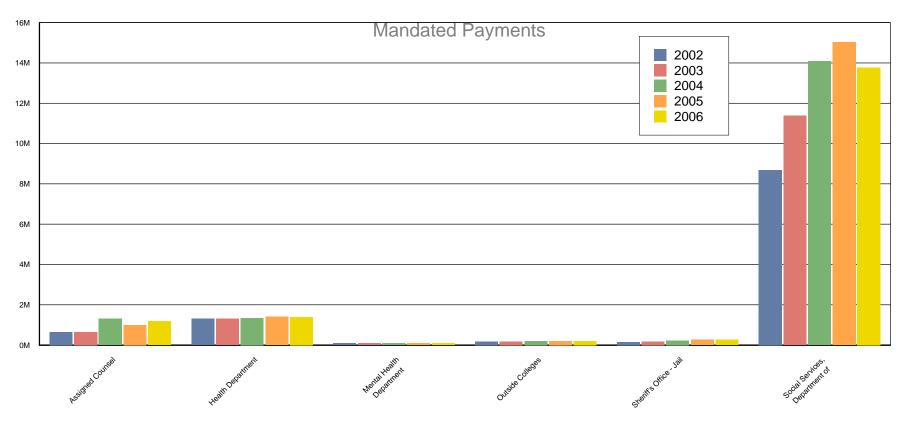
2006 Adopted Budget



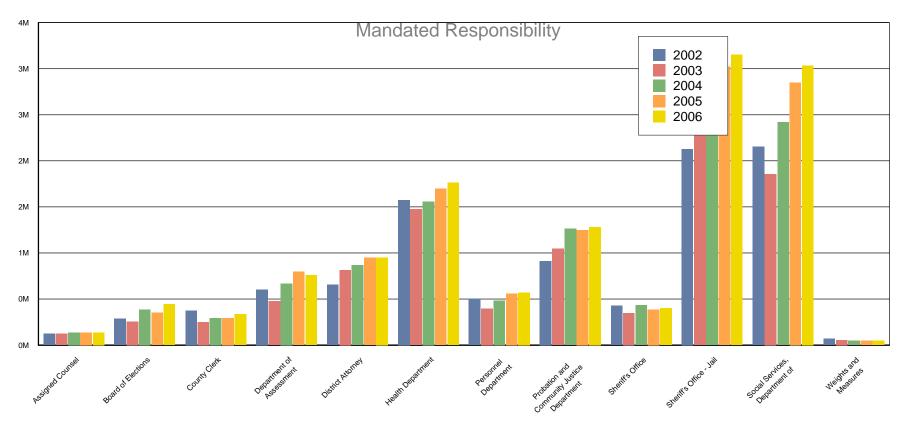


| Locally Controlled Spending | 2002 | 2003 | 2004 | 2005 | 2006 | 2002-2006 % Chg |
|-------------------------------------|-----------|-----------|-----------|-----------|-----------|--------------------|
| Animal Control - SPCA | 40,170 | 16,066 | 26,857 | 27,394 | 28,216 | -29.8% |
| Capital Program | 2,259,312 | 2,198,926 | 3,023,849 | 4,808,426 | 4,403,612 | 94.9% |
| City/County Sales Tax Agreement | 274,833 | 290,133 | 345,922 | 0 | 0 | 0.0% |
| Community Celebrations | 1,532 | 1,226 | 1,226 | 1,226 | 1,226 | -20.0% |
| Community Dispute Resolution Center | 45,815 | 40,080 | 41,143 | 24,344 | 24,344 | -46.9% |
| Contingent Fund | 908,515 | 1,036,929 | 830,000 | 1,080,000 | 1,230,000 | 35.4% |
| Cooperative Extension | 588,580 | 588,580 | 588,580 | 654,815 | 650,774 | 10.6% |
| County Administration | 579,880 | 441,891 | 490,744 | 490,144 | 518,475 | -10.6% |
| County Attorney | 258,329 | 256,278 | 313,246 | 314,996 | 325,825 | 26.1% |
| County Clerk | -56,026 | -72,011 | -245,538 | -38,007 | 9,935 | -117.7% |
| County Historian | 4,900 | 1,000 | 1,000 | 1,000 | 1,000 | -79.6% |
| Emergency Response | 1,172,022 | 1,108,401 | 1,393,003 | 1,533,620 | 1,630,901 | 39.2% |
| Facilities Division | 2,757,776 | 2,496,276 | 2,794,922 | 2,983,427 | 3,169,579 | 14.9% |

| | 2002 | 2003 | 2004 | 2005 | 2006 | 2002-2006 % Chg |
|--|-------------|-------------|-------------|-------------|-------------|--------------------|
| Finance Department | 717,033 | 584,293 | 607,107 | 607,107 | 683,308 | -4.7% |
| General Fund Distribution | 0 | 0 | 0 | 0 | 1,250,103 | 0.0% |
| Health Department | -157,590 | -219,327 | 65,058 | 64,917 | 186,592 | -218.4% |
| Highway Division | 4,193,370 | 3,958,494 | 4,545,308 | 4,868,993 | 5,194,887 | 23.9% |
| Human Rights Commission | 205,390 | 176,239 | 209,045 | 215,045 | 218,040 | 6.2% |
| Human Services Coalition - Planning | 299,595 | 269,636 | 282,970 | 308,944 | 364,988 | 21.8% |
| Human Services Coalition - Community | 587,070 | 521,676 | 541,206 | 396,474 | 441,473 | -24.8% |
| Information Technology Services | 563,372 | 635,037 | 736,953 | 736,953 | 807,022 | 43.2% |
| Insurance Reserve | 300,000 | 425,000 | 505,231 | 537,000 | 522,200 | 74.1% |
| Legislature | 524,234 | 500,427 | 586,818 | 586,818 | 636,262 | 21.4% |
| Mental Health Department | 828,780 | 680,322 | 712,660 | 857,478 | 901,809 | 8.8% |
| Non Property Tax | -24,021,274 | -26,005,202 | -27,478,666 | -28,215,378 | -29,872,674 | 24.4% |
| OAR Bail Program | 62,232 | 59,786 | 61,979 | 64,979 | 71,979 | 15.7% |
| Offender Aid & Restoration | 76,476 | 65,675 | 62,483 | 60,612 | 62,279 | -18.6% |
| Office for the Aging | 699,084 | 578,534 | 633,084 | 647,211 | 711,018 | 1.7% |
| Personnel Department | 209,613 | 132,274 | 143,526 | 86,828 | 137,128 | -34.6% |
| Planning Department | 318,227 | 550,765 | 489,265 | 632,378 | 638,838 | 100.7% |
| Probation and Community Justice Department | 975,802 | 428,401 | 675,017 | 803,095 | 884,663 | -9.3% |
| Public Works Administration | 55,543 | 36,446 | 0 | 0 | 64,969 | 17.0% |
| Recreation Partnership- Youth Services | 59,495 | 60,097 | 38,110 | 38,110 | 52,682 | -11.5% |
| Rural Library Services | 146,020 | 131,188 | 122,688 | 126,369 | 126,369 | -13.5% |
| Sheriff's Office | 2,308,908 | 2,170,225 | 2,818,972 | 3,002,003 | 3,146,655 | 36.3% |
| Soil & Water Conservation District | 74,323 | 74,323 | 74,323 | 100,000 | 104,000 | 39.9% |
| Solid Waste Management Division | 217,217 | 134,437 | 113,704 | 0 | 0 | 0.0% |
| The History Center in Tompkins County | 77,173 | 77,173 | 70,000 | 70,000 | 77,500 | 0.4% |
| Tompkins Community Action | 194,433 | 173,045 | 155,740 | 173,045 | 173,045 | -11.0% |
| Tompkins Consolidated Area Transit | 917,466 | 915,276 | 757,564 | 680,281 | 778,227 | -15.2% |
| Tompkins Cortland Community College | 2,127,192 | 2,127,192 | 2,127,577 | 2,127,577 | 2,176,785 | 2.3% |
| Tompkins County Area Development | 75,825 | 60,660 | 10,000 | 10,000 | 10,000 | -86.8% |
| Tompkins County Public Library | 1,946,594 | 1,887,499 | 1,967,499 | 2,143,999 | 2,302,985 | 18.3% |
| Tourism Promotion & Community Arts | 0 | 0 | 105,000 | 149,200 | 0 | 0.0% |
| Workforce Development Center | 0 | 0 | 0 | 0 | 52,444 | 0.0% |
| Youth Services Department | 1,209,470 | 1,036,029 | 1,001,689 | 916,565 | 1,025,068 | -15.2% |
| Locally Controlled Spending | 4,626,711 | 629,395 | 2,346,864 | 4,677,988 | 5,924,531 | |



| Mandated Payments | 2002 | 2003 | 2004 | 2005 | 2006 | 2002-2006 % Chg |
|--------------------------------|------------|------------|------------|------------|------------|--------------------|
| Assigned Counsel | 650,000 | 650,000 | 1,300,000 | 1,000,000 | 1,177,000 | 81.1% |
| Health Department | 1,307,960 | 1,304,892 | 1,347,600 | 1,410,170 | 1,393,750 | 6.6% |
| Mental Health Department | 85,000 | 85,000 | 85,000 | 85,000 | 85,000 | 0.0% |
| Outside Colleges | 172,000 | 172,000 | 207,000 | 207,000 | 207,000 | 20.3% |
| Sheriff's Office - Jail | 155,000 | 175,000 | 225,000 | 261,162 | 261,162 | 68.5% |
| Social Services, Department of | 8,692,474 | 11,382,250 | 14,080,602 | 15,030,310 | 13,770,156 | 58.4% |
| Mandated Payments | 11,062,434 | 13,769,142 | 17,245,202 | 17,993,642 | 16,894,068 | |



| Mandated Responsibility | 2002 | 2003 | 2004 | 2005 | 2006 | 2002-2006 % Chg |
|--|-----------|-----------|------------|------------|------------|--------------------|
| Assigned Counsel | 122,700 | 123,927 | 136,119 | 136,119 | 138,000 | 12.5% |
| Board of Elections | 284,266 | 255,201 | 387,133 | 351,411 | 444,467 | 56.4% |
| County Clerk | 376,845 | 251,822 | 292,818 | 292,818 | 335,596 | -10.9% |
| Department of Assessment | 603,662 | 477,010 | 668,254 | 796,208 | 759,049 | 25.7% |
| District Attorney | 654,392 | 815,802 | 866,628 | 948,776 | 950,612 | 45.3% |
| Health Department | 1,575,089 | 1,473,454 | 1,559,313 | 1,695,944 | 1,761,832 | 11.9% |
| Personnel Department | 502,216 | 397,992 | 484,394 | 558,593 | 572,375 | 14.0% |
| Probation and Community Justice Department | 912,463 | 1,046,577 | 1,264,293 | 1,250,559 | 1,282,559 | 40.6% |
| Sheriff's Office | 428,249 | 349,245 | 431,606 | 387,276 | 399,135 | -6.8% |
| Sheriff's Office - Jail | 2,129,636 | 2,783,694 | 3,340,341 | 3,020,341 | 3,150,085 | 47.9% |
| Social Services, Department of | 2,154,134 | 1,856,242 | 2,417,984 | 2,849,585 | 3,034,184 | 40.9% |
| Weights and Measures | 69,233 | 55,290 | 45,760 | 45,760 | 47,332 | -31.6% |
| Mandated Responsibility | 9,812,885 | 9,886,256 | 11,894,643 | 12,333,390 | 12,875,226 | |

BUDGET AND CAPITAL PROGRAM COMMITTEE

County Departments

Personnel Department

125 E Court Street Ithaca, NY, 14850

Anita Fitzpatrick, Commissioner

Phone: 274-5426

Email: afitzpatrick@tompkins-co.org

The Personnel Department administers the Civil Service Program for all County departments, BOCES, Tompkins Cortland Community College, and area school districts including recruitment, testing, and notification functions. Serves as the lead for diversity initiatives including recruitment, retention, employee orientation, and training. The department administers the County's benefits program, which encompasses health insurance, workers' compensation, disability, flexible benefits, deferred compensation, and retirement programs. The Personnel Department operations also include contract negotiations, disciplinary, grievance, and arbitration issues and actions.

6215 CENTRAL SERVICES - LOCALLY CONTROLLED SPENDING

Central Services includes mail courier services to all County departments, pick-up and delivery of U.S. mail, interoffice mail, package shipping, and management/billing for convenience copiers for several County departments.

| | 2002 | 2003 | 2004 | 2005 | 2006 |
|-------------------------|---------|---------|---------|---------|--------|
| CONTRACTUAL | 39,808 | 39,808 | 43,270 | 42,346 | 10,346 |
| EMPLOYEE BENEFITS | 14,778 | 16,003 | 17,234 | 21,080 | 21,080 |
| PERSONAL SERVICES | 56,838 | 59,272 | 44,191 | 54,052 | 54,052 |
| ROLLOVER | 0 | -16,219 | 0 | 0 | 0 |
| SUPPLIES | 1,400 | 1,300 | 1,350 | 1,350 | 1,650 |
| TOTAL EXPENSE | 112,824 | 100,164 | 106,045 | 118,828 | 87,128 |
| INTERGOVNMENTAL CHARGES | -30,000 | -30,000 | -31,800 | -32,000 | 0 |
| Total County Cost | 82.824 | 70.164 | 74.245 | 86.828 | 87.128 |

6302 RECORDS MANAGEMENT - MANDATED RESPONSIBILITY

Records Management includes the storage, archiving, record retrieval and proper disposition of records for County Departments.

| | 2002 | 2003 | 2004 | 2005 | 2006 |
|-----------------------|--------|---------|---------|---------|---------|
| CONTRACTUAL | 1,450 | 704 | 2,070 | 2,070 | 2,070 |
| EMPLOYEE BENEFITS | 13,478 | 5,940 | 11,655 | 11,647 | 11,647 |
| PERSONAL SERVICES | 51,837 | 22,000 | 29,885 | 29,865 | 29,865 |
| SUPPLIES | 500 | 200 | 200 | 200 | 200 |
| TOTAL EXPENSE | 67,265 | 28,844 | 43,810 | 43,782 | 43,782 |
| MISCELL LOCAL SOURCES | -3,500 | -13,500 | -31,000 | -13,500 | -13,500 |
| Total County Cost | 63,765 | 15,344 | 12,810 | 30,282 | 30,282 |

Note: 2002-2006 are adopted budgets

Mandated Payments are payments the County it is required to make according to state or federal law, or as a result of court decisions.

Mandated Responsibilities are services the County is required to provide, including administration of mandated payments.

Locally Controlled Spending are costs of operating County government and maintaining non-mandated programs that the Legislature has approved.

6700 PERSONNEL - MANDATED RESPONSIBILITY

| | 2002 | 2003 | 2004 | 2005 | 2006 |
|-------------------|---------|---------|---------|---------|---------|
| CONTRACTUAL | 29,275 | 22,969 | 24,675 | 32,625 | 34,741 |
| EMPLOYEE BENEFITS | 81,720 | 92,138 | 134,270 | 136,096 | 139,306 |
| EQUIPMENT | 2,150 | 1,250 | 1,250 | 1,250 | 1,250 |
| PERSONAL SERVICES | 314,306 | 341,251 | 344,284 | 348,740 | 357,196 |
| ROLLOVER | 0 | -84,610 | -42,645 | 0 | 0 |
| SUPPLIES | 11,000 | 9,650 | 9,750 | 9,600 | 9,600 |
| TOTAL EXPENSE | 438,451 | 382,648 | 471,584 | 528,311 | 542,093 |
| Total County Cost | 438,451 | 382,648 | 471,584 | 528,311 | 542,093 |

6705 INSERVICE TRAINING - LOCALLY CONTROLLED SPENDING

The In-Service Education program provides Tompkins County employees with the information and skills needed to perform their jobs efficiently and effectively. This program has the primary responsibility for creating and implementing an organizational development plan for all County departments and in this role contracts with trainers and consultants, provides group facilitation, schedules and tracks all daily management & cross-functional team activities.

| | 2002 | 2003 | 2004 | 2005 | 2006 |
|----------------------------|---------|---------|---------|---------|---------|
| CONTRACTUAL | 53,200 | 26,858 | 6,450 | 30,654 | 15,900 |
| EMPLOYEE BENEFITS | 22,648 | 24,394 | 13,927 | 15,988 | 9,159 |
| EQUIPMENT | 1,600 | 500 | 500 | 0 | 700 |
| PERSONAL SERVICES | 87,107 | 90,347 | 46,854 | 40,997 | 23,485 |
| ROLLOVER | -40,516 | -81,439 | 0 | -30,654 | 0 |
| SUPPLIES | 2,750 | 1,450 | 1,550 | 0 | 756 |
| TOTAL EXPENSE | 126,789 | 62,110 | 69,281 | 56,985 | 50,000 |
| MISCELL LOCAL SOURCES | 0 | 0 | 0 | -56,985 | 0 |
| Total County Cost | 126,789 | 62,110 | 69,281 | 0 | 50,000 |
| Total Personnel Department | 711,829 | 530,266 | 627,920 | 645,421 | 709,503 |

County Supported Agencies

Outside Colleges

This state-mandated budget item subsidizes tuition charges for Tompkins County residents attending community colleges outside Tompkins County.

| 0500 COMMUNITY COLLEGES OUTS | IDE THE COUNTY | - MANDAT | ED PAYMEN | ITS | |
|------------------------------|----------------|----------|-----------|---------|---------|
| | 2002 | 2003 | 2004 | 2005 | 2006 |
| CONTRACTUAL | 190,000 | 190,000 | 225,000 | 225,000 | 225,000 |
| TOTAL EXPENSE | 190,000 | 190,000 | 225,000 | 225,000 | 225,000 |
| INTERGOVNMENTAL CHARGES | -18,000 | -18,000 | -18,000 | -18,000 | -18,000 |
| Total County Cost | 172,000 | 172,000 | 207,000 | 207,000 | 207,000 |
| Total Outside Colleges | 172,000 | 172,000 | 207,000 | 207,000 | 207,000 |

Tompkins Cortland Community College

170 North Street Dryden, NY,13053

Carl Haynes, President Email: taetzsb@sunytccc.edu

Tompkins Cortland Community College is part of the State University of New York (SUNY) system, and is accredited by the New York State Education Department and the Middle States Association. The curriculum prepares students for careers that include business administration, accounting, hotel and restaurant management, sport management, computer forensics, engineering science, communications, electronics, and computer information systems. Many of the 34-degree programs prepare students for transfer to a four-year college or university. TC3 is primarily supported by tuition, New York State operating assistance, and support from its local sponsors, Tompkins and Cortland counties.

Phone: 844-8211

| 0505 TOMPKINS CORTLAND COMMUN | ITY COLLEGE | - LOCALLY | CONTROLL | ED SPENDIN | IG |
|-----------------------------------|-------------|-----------|-----------|------------|-----------|
| | 2002 | 2003 | 2004 | 2005 | 2006 |
| CONTRACTUAL | 2,127,192 | 2,127,192 | 2,127,577 | 2,127,577 | 2,176,785 |
| TOTAL EXPENSE | 2,127,192 | 2,127,192 | 2,127,577 | 2,127,577 | 2,176,785 |
| Total County Cost | 2,127,192 | 2,127,192 | 2,127,577 | 2,127,577 | 2,176,785 |
| Total Tompkins Cortland Community | 2,127,192 | 2,127,192 | 2,127,577 | 2,127,577 | 2,176,785 |

Note: 2002-2006 are adopted budgets

Mandated Payments are payments the County it is required to make according to state or federal law, or as a result of court decisions.

Mandated Responsibilities are services the County is required to provide, including administration of mandated payments.

Locally Controlled Spending are costs of operating County government and maintaining non-mandated programs that the Legislature has approved.

Finance or Budget Accounts

Capital Program

Tompkins County's Capital Projects Program is a five-year planning guide for major, non-recurring projects such as construction, land purchase, or infrastructure systems. Costs in the Capital Program may be paid for entirely or with a combination of cash, state or federal grants, or through the issuance of bonds. Several projects have been paid for with tobacco settlement funds that were securitized (sold on the bond market) to gain a lump sum to be applied to the capital program. Inclusion in the Capital Program does not, by itself, authorize approval of any particular project. Funds must still be appropriated in the County budget, and in almost all cases, bids must be received and any borrowing must be approved.

6800 OTHER DBT.SERVICE. & CAPITAL - LOCALLY CONTROLLED SPENDING

| | 2002 | 2003 | 2004 | 2005 | 2006 |
|-----------------------|-----------|-----------|-----------|-----------|-----------|
| CONTRACTUAL | 2,259,312 | 2,198,926 | 3,023,849 | 4,808,426 | 4,403,612 |
| TOTAL EXPENSE | 2,259,312 | 2,198,926 | 3,023,849 | 4,808,426 | 4,403,612 |
| Total County Cost | 2,259,312 | 2,198,926 | 3,023,849 | 4,808,426 | 4,403,612 |
| Total Capital Program | 2,259,312 | 2,198,926 | 3,023,849 | 4,808,426 | 4,403,612 |

Contingent Fund

An account to which funds have been appropriated for unforeseen expenses and opportunities. Money in the contingent fund must be transferred to another account from which it may then be spent.

6900 CONTINGENT FUND - LOCALLY CONTROLLED SPENDING

| | 2002 | 2003 | 2004 | 2005 | 2006 |
|-----------------------|---------|-----------|---------|-----------|-----------|
| CONTRACTUAL | 908,515 | 1,036,929 | 830.000 | 1.080.000 | 1,230,000 |
| TOTAL EXPENSE | 908,515 | 1,036,929 | 830,000 | 1,080,000 | 1,230,000 |
| Total County Cost | 908,515 | 1,036,929 | 830,000 | 1,080,000 | 1,230,000 |
| Total Contingent Fund | 908.515 | 1,036,929 | 830,000 | 1,080,000 | 1,230,000 |

Insurance Reserve

Insurance Reserve Fund - Funds set aside to pay for potential losses that Tompkins County has chosen to self-insure, including most negligence claims, auto claims, and the costs of defending such claims.

7050 INSURANCE RESERVE - LOCALLY CONTROLLED SPENDING

| | 2002 | 2003 | 2004 | 2005 | 2006 |
|-------------------------|---------|---------|---------|---------|---------|
| CONTRACTUAL | 308,079 | 433,079 | 513,310 | 550,000 | 535,200 |
| TOTAL EXPENSE | 308,079 | 433,079 | 513,310 | 550,000 | 535,200 |
| MISCELL LOCAL SOURCES | -8,079 | -8,079 | -8,079 | -13,000 | -13,000 |
| TOTAL REVENUE | -8,079 | -8,079 | -8,079 | -13,000 | -13,000 |
| Total County Cost | 300,000 | 425,000 | 505,231 | 537,000 | 522,200 |
| Total Insurance Reserve | 300,000 | 425,000 | 505,231 | 537,000 | 522,200 |

Note: 2002-2006 are adopted budgets

Mandated Payments are payments the County it is required to make according to state or federal law, or as a result of court decisions.

Mandated Responsibilities are services the County is required to provide, including administration of mandated payments.

Locally Controlled Spending are costs of operating County government and maintaining non-mandated programs that the Legislature has approved.

Non Property Tax

Unallocated Revenues include: Sales Tax, Interest Income, Rent on County owned properties, Payments in Lieu of Tax, Interest & Penalties on delinquent taxes, and other non-departmental revenue

9990 UNALLOCATED REVENUES - LOCALLY CONTROLLED SPENDING

| | 2002 | 2003 | 2004 | 2005 | 2006 |
|---------------------------|-------------|-------------|-------------|-------------|-------------|
| DEPARTMENTAL INCOME | -430,000 | -500,000 | -800,000 | -600,000 | -600,000 |
| INTERFUND REVENUES | -123,000 | -190,531 | -239,992 | -350,000 | -350,000 |
| MISCELL LOCAL SOURCES | -117,674 | -117,674 | -247,674 | -247,674 | -117,674 |
| NON PROPERTY TAXES | -20,550,000 | -22,300,000 | -23,850,000 | -24,769,403 | -26,000,000 |
| REAL PROPERTY TAX ITEMS | -963,000 | -993,000 | -1,086,000 | -1,066,000 | -1,370,000 |
| SALE OF PROPERTY/COMPEN F | -695,000 | -825,000 | -650,000 | -575,000 | -675,000 |
| STATE AID | -224,047 | -194,047 | 0 | 0 | 0 |
| USE OF MONEY & PROPERTY | -918,553 | -884,950 | -605,000 | -607,301 | -760,000 |
| TOTAL REVENUE | -24,021,274 | -26,005,202 | -27,478,666 | -28,215,378 | -29,872,674 |
| Total County Cost | -24,021,274 | -26,005,202 | -27,478,666 | -28,215,378 | -29,872,674 |
| Total Non Property Tax | -24,021,274 | -26,005,202 | -27,478,666 | -28,215,378 | -29,872,674 |

FACILITIES AND INFRASTRUCTURE COMMITTEE

County Departments

Facilities Division
170 Bostwick Road Ithaca, NY,14850
Arel LeMaro, Director of Facilities

Phone: (607)274-0355
Email: lemaro@tompkins-co.org

The Facilities Division provides engineering, maintenance, and cleaning services for the County's facilities. Services provided include planning, design, construction management, and contract administration of operations and capital projects; and the cleaning, maintenance, repair, and renovation of County-owned facilities. The Facilities Division has responsibility for the following: Public Safety Building, Emergency Response Center, Public Library, Human Services Building, Mental Health Building, Biggs B, Public Works Facility, Main Courthouse, Old Jail, Old Courthouse, Building C, Solid Waste Management Office, Old Library, and K-House.

4700 FACILITIES, MAINTENANCE AND ENGINEERING - LOCALLY CONTROLLED SPENDING

This program provides cleaning, maintenance, and engineering services for the County's facilities. Services provided include planning, design, construction management, and contract administration of operations and capital projects; and the cleaning, maintenance, repair, and renovation of county owned facilities. Facilities Division has responsibility for the following County owned facilities: Public Safety, Public Library, Human Services, Mental Health, Biggs B, Public Works Facility, Emergency Response Center, Main Courthouse, Old Jail, Old Courthouse, Bldg. C, Solid Waste Office, Old Library, and K-House.

| | 2002 | 2003 | 2004 | 2005 | 2006 |
|--------------------------|-----------|-----------|-----------|-----------|-----------|
| CONTRACTUAL | 260,975 | 231,894 | 243,102 | 337,772 | 323,721 |
| EMPLOYEE BENEFITS | 292,345 | 293,409 | 409,977 | 412,541 | 415,027 |
| EQUIPMENT | 18,310 | 7,732 | 6,330 | 28,610 | 5,510 |
| PERSONAL SERVICES | 1,078,600 | 1,045,537 | 1,037,972 | 1,034,670 | 1,036,041 |
| ROLLOVER | -20,780 | -119,385 | -84,168 | -34,353 | 0 |
| SUPPLIES | 34,900 | 33,900 | 42,900 | 45,750 | 54,575 |
| TOTAL EXPENSE | 1,664,350 | 1,493,087 | 1,656,113 | 1,824,990 | 1,834,874 |
| INTERFUND REVENUES | 0 | 0 | -71,488 | -71,488 | 0 |
| Total County Cost | 1.664.350 | 1.493.087 | 1.584.625 | 1.753.502 | 1.834.874 |

4705 UTILITIES, TAXES & INSUR. - LOCALLY CONTROLLED SPENDING

This program is responsible for the payment of utilities (electric, natural gas, fuel oil, water/sewer), property taxes, rent (DMV, Human Rights, Assigned Counsel, HSB parking), property damage and boiler insurance premiums, and IAQ testing services.

| | 2002 | 2003 | 2004 | 2005 | 2006 |
|-------------------------------------|--------------------|-----------------------|-----------------------|-----------------------|----------------------------|
| CONTRACTUAL | | | | | 5,000 |
| TOTAL CONTRACTUAL | 1,093,426 | 1,003,189 | 1,210,297 | 1,229,925 | 5,000 1,331,705 |
| TOTAL EXPENSE MISCELL LOCAL SOURCES | 1,093,426 0 | 1,003,189 0 | 1,210,297 0 | 1,229,925 0 | 1,331,705 -2,000 |
| TOTAL REVENUE | 0 | 0 | 0 | 0 | -2,000 |
| Total County Cost | 1,093,426 | 1,003,189 | 1,210,297 | 1,229,925 | 1,334,705 |
| Total Facilities Division | 2,757,776 | 2,496,276 | 2,794,922 | 2,983,427 | 3,169,579 |

Note: 2002-2006 are adopted budgets

Mandated Payments are payments the County it is required to make according to state or federal law, or as a result of court decisions.

Mandated Responsibilities are services the County is required to provide, including administration of mandated payments.

Locally Controlled Spending are costs of operating County government and maintaining non-mandated programs that the Legislature has approved.

Highway Division

170 Bostwick Road Ithaca, NY,14850

William Sczesny, Highway Manager

Phone: 274-0309

Email: wsczesny@tompkins-co.org

The Highway Division maintains 307 highway miles and 109 bridges in Tompkins County. The mission of the Highway Division is to provide highway and bridge construction, maintenance, and emergency services in a manner that is safe, effective, and efficient for the local and traveling public. Road maintenance staff constructs, maintain, and repairs roads; maintain intersections and roadside drainage; eliminate roadside hazards; repair guardrails; and maintain approximately 4,344 signs.

5000 COUNTY ROAD - LOCALLY CONTROLLED SPENDING

| | 2002 | 2003 | 2004 | 2005 | 2006 |
|---------------------------|------------|------------|------------|------------|------------|
| CONTRACTUAL | 918,889 | 913,163 | 1,029,028 | 1,030,556 | 1,330,756 |
| EMPLOYEE BENEFITS | 334,777 | 363,868 | 561,000 | 595,738 | 628,169 |
| EQUIPMENT | 4,500 | 1,000 | 1,450 | 16,450 | 7,950 |
| PERSONAL SERVICES | 1,250,330 | 1,309,845 | 1,461,671 | 1,580,184 | 1,563,268 |
| SUPPLIES | 1,526,611 | 1,273,967 | 1,322,289 | 1,547,821 | 1,648,800 |
| TOTAL EXPENSE | 4,035,107 | 3,861,843 | 4,375,438 | 4,770,749 | 5,178,943 |
| LICENSE & PERMITS | -10,000 | -14,000 | -14,000 | -14,000 | -14,000 |
| MISCELL LOCAL SOURCES | -10,000 | -10,000 | -10,000 | -12,000 | -7,000 |
| SALE OF PROPERTY/COMPEN F | 0 | -41,000 | 0 | -500 | -2,800 |
| STATE AID | -1,303,114 | -1,026,114 | -1,303,021 | -1,303,021 | -1,303,021 |
| Total County Cost | 2,711,993 | 2,770,729 | 3,048,417 | 3,441,228 | 3,852,122 |

5002 SNOW REMOVAL - LOCALLY CONTROLLED SPENDING

This Highway Division program serves the public in snow and ice control on State roads, providing safe driving conditions during inclement winter weather. This program is fundamental for the public's safety.

| | 2002 | 2003 | 2004 | 2005 | 2006 |
|-------------------------|-----------|----------|-----------|-----------|-----------|
| CONTRACTUAL | 729,547 | 561,500 | 1,080,017 | 819,859 | 719,231 |
| EMPLOYEE BENEFITS | 18,830 | 18,765 | 27,300 | 29,555 | 40,132 |
| PERSONAL SERVICES | 93,000 | 93,000 | 93,000 | 98,731 | 102,902 |
| SUPPLIES | 187,000 | 168,000 | 164,501 | 166,501 | 195,000 |
| TOTAL EXPENSE | 1,028,377 | 841,265 | 1,364,818 | 1,114,646 | 1,057,265 |
| INTERGOVNMENTAL CHARGES | -202,500 | -189,000 | -226,427 | -222,381 | -290,000 |
| Total County Cost | 825,877 | 652,265 | 1,138,391 | 892,265 | 767,265 |

Note: 2002-2006 are adopted budgets

Mandated Payments are payments the County it is required to make according to state or federal law, or as a result of court decisions. Mandated Responsibilities are services the County is required to provide, including administration of mandated payments.

Locally Controlled Spending are costs of operating County government and maintaining non-mandated programs that the Legislature has approved.

5005 BRIDGES - LOCALLY CONTROLLED SPENDING

This Highway Division program includes design and construction of new bridges and bridge repairs for spans of 20 feet or more on County roads and 25 feet or more on Town roads. Its purpose is to preserve and maintain the 108 bridge structures in good condition for safe and efficient movement of people, goods and services.

| | 2002 | 2003 | 2004 | 2005 | 2006 |
|--------------------------------|----------------------|---------------------------|---------------------------|--------------------------------------|--|
| CONTRACTUAL | 599,000 | 488,750 | 403,750 | 606,000 | 420,150 |
| EMPLOYEE BENEFITS | 6,500 | 6,750 | 9,750 | 9,750 | 25,350 |
| PERSONAL SERVICES | 25,000 | 25,000 | 25,000 | 25,000 | 65,000 |
| SUPPLIES | 25,000 | 25,000 | 35,000 | 60,750 | 75,000 |
| TOTAL EXPENSE | 655,500 | 545,500 | 473,500 | 701,500 | 585,500 |
| FEDERAL AID | 0 | 0 | 0 | -80,000 | 0 |
| MISCELL LOCAL SOURCES | 0 | -10,000 | -115,000 | -86,000 | -10,000 |
| Total County Cost | 655,500 | 535,500 | 358,500 | 535,500 | 575,500 |
| 9923 HWY MACHINERY INTERFUND - | LOCALLY CONT | ROLLED SP | PENDING | | |
| | 2002 | 2003 | 2004 | 2005 | 2006 |
| CONTRACTUAL | 57,200 | 49,780 | 46,150 | 44,100 | 46,100 |
| EMPLOYEE BENEFITS | 67,574 | 64,966 | 93,335 | 93,647 | 94,808 |
| EQUIPMENT | 454,000 | 300,000 | 360.495 | 309,295 | |
| PERSONAL SERVICES | | | | | 532,295 |
| 1 ENCONNE CENTICEC | 256,960 | 239,167 | 246,874 | 234,436 | 532,295 236,162 |
| SUPPLIES | 256,960 200,900 | 239,167 200,900 | 246,874 250,900 | , | • |
| | , | | , | 234,436 | 236,162 |
| SUPPLIES | 200,900 | 200,900 | 250,900 | 234,436 300,900 | 236,162 458,900 |
| SUPPLIES TOTAL EXPENSE | 200,900 1,036,634 | 200,900 854,813 | 250,900 997,754 | 234,436 300,900 982,378 | 236,162 458,900 1,368,265 |

4,193,370

3,958,494

4,545,308

4,868,993

5,194,887

Total Highway Division

Information Technology Services

128 East Buffalo Street Ithaca, NY,14850

Greg Potter, Director Email: gpotter@tompkins-co.org

Tompkins County Information Technology Services provides County departments with technical resources, infrastructure, and staff to assist individual departments and broader county efforts in the implementation and ongoing support of technology solutions and systems related to governmental missions, programs, and policy. Primary responsibilities include the management of core computer networking systems, telephone services, and numerous software applications. The department is organized into four units include: Administration, Telecommunications/Application Support, Network Systems Support, and Geographic Information Systems (GIS). The GIS Unit provides for the development, maintenance, and distribution of geographic data sets and cartographic mapping products, including support of related software, applications and the tax mapping.

Phone: 607-274-5417

6100 INFORMATION TECH. SERVICES - LOCALLY CONTROLLED SPENDING

| | 2002 | 2003 | 2004 | 2005 | 2006 |
|---------------------------------------|---------|---------|---------|---------|-----------------------|
| CONTRACTUAL | 4,750 | 92,170 | 127,718 | 102,930 | 110,590 |
| EMPLOYEE BENEFITS | 118,728 | 134,572 | 201,796 | 193,737 | 206,184 |
| EQUIPMENT | 40,500 | 36,500 | 32,000 | 32,000 | 28,000 |
| PERSONAL SERVICES | 456,644 | 498,414 | 476,103 | 499,844 | 526,513 |
| ROLLOVER | 0 | -64,329 | -39,554 | -30,448 | 0 |
| SUPPLIES | 9,250 | 5,910 | 5,350 | 5,350 | 5,155 |
| TOTAL EXPENSE INTERFUND REVENUES | 629,872 | 703,237 | 803,413 | 803,413 | 876,442 -5,120 |
| INTERGOVNMENTAL CHARGES | -66,500 | -68,200 | -66,460 | -66,460 | -64,300 |
| Total County Cost | 563,372 | 635,037 | 736,953 | 736,953 | 807,022 |
| Total Information Technology Services | 563,372 | 635,037 | 736,953 | 736,953 | 807,022 |

Note: 2002-2006 are adopted budgets

Mandated Payments are payments the County it is required to make according to state or federal law, or as a result of court decisions.

Mandated Responsibilities are services the County is required to provide, including administration of mandated payments.

Locally Controlled Spending are costs of operating County government and maintaining non-mandated programs that the Legislature has approved.

Ithaca Tompkins Regional Airport

72 Brown Road Ithaca, NY,14850

Robert Nicholas, Airport Manager

Phone: (607)257-0456

Email: bnicholas@tompkins-co.org

The mission of the Ithaca Tompkins Regional Airport is to provide a safe, efficient, clean, and enjoyable facility that exceeds the expectations of the traveling public, the airport tenants, and other airport users. The airport provides a vital link to the outside world by allowing business and leisure travelers to fly in directly to the community. The airport serves the community's travel needs by providing access to the national and international aviation system. The airport budget for 2006 is wholly funded through fees, rents, and federal aid.

4600 AIRPORT - LOCALLY CONTROLLED SPENDING

| | 2002 | 2003 | 2004 | 2005 | 2006 |
|--|------------|------------|------------|------------|------------|
| CONTRACTUAL | 1,061,517 | 1,227,000 | 1,201,636 | 1,220,214 | 1,310,398 |
| EMPLOYEE BENEFITS | 136,980 | 146,378 | 217,670 | 233,162 | 252,621 |
| EQUIPMENT | 67,259 | 128,293 | 67,895 | 42,400 | 20,986 |
| PERSONAL SERVICES | 510,523 | 528,289 | 547,077 | 605,399 | 632,206 |
| SUPPLIES | 93,550 | 87,250 | 86,750 | 82,400 | 157,850 |
| TOTAL EXPENSE | 1,869,829 | 2,117,210 | 2,121,028 | 2,183,575 | 2,374,061 |
| DEPARTMENTAL INCOME | -1,052,868 | -1,043,442 | -1,104,980 | -1,224,779 | -1,256,412 |
| FEDERAL AID | 0 | -255,500 | 0 | 0 | 0 |
| INTERFUND REVENUES | -20,000 | -18,000 | -10,000 | 0 | -53,100 |
| INTERGOVNMENTAL CHARGES | 0 | -1,250 | -500 | -500 | -1,144 |
| MISCELL LOCAL SOURCES | -4,120 | -4,120 | -4,120 | -1,000 | -925 |
| SALE OF PROPERTY/COMPEN F | -2,000 | -8,000 | 0 | -1,500 | 0 |
| USE OF MONEY & PROPERTY | -790,841 | -786,898 | -1,001,428 | -955,796 | -1,062,480 |
| TOTAL REVENUE | -1,869,829 | -2,117,210 | -2,121,028 | -2,183,575 | -2,374,061 |
| Total County Cost | 0 | 0 | 0 | 0 | 0 |
| Total Ithaca Tompkins Regional Airport | 0 | 0 | 0 | | 0 |

Public Works Administration

170 Bostwick Road Ithaca, NY,14850

Edward Marx, Commissioner of Planning and Public Works Email: emarx@tompkins-co.org

The Department of Public Works is responsible for the maintenance and operation of the County's infrastructure. Public Works Administration oversees and directs the efforts of and provides coordination between the four (4) Public Works Department's divisions of Airport, Facilities, Highway, and Solid Waste.

Phone: 274-5560

5799 PUBLIC WORKS ADMIN. - LOCALLY CONTROLLED SPENDING

| | 2002 | 2003 | 2004 | 2005 | 2006 |
|-----------------------------------|---------|---------|---------|---------|---------|
| CONTRACTUAL | 1,368 | 880 | 0 | 0 | 0 |
| EMPLOYEE BENEFITS | 13,818 | 14,793 | 27,977 | 27,977 | 41,079 |
| EQUIPMENT | 3,000 | 269 | 0 | 0 | 0 |
| PERSONAL SERVICES | 53,146 | 54,790 | 57,095 | 57,095 | 105,331 |
| ROLLOVER | -3,629 | -7,888 | 0 | 0 | -3,624 |
| SUPPLIES | 370 | 850 | 0 | 0 | 0 |
| TOTAL EXPENSE | 68,073 | 63,694 | 85,072 | 85,072 | 142,786 |
| INTERFUND REVENUES | -12,530 | -27,248 | -85,072 | -85,072 | -77,817 |
| Total County Cost | 55,543 | 36,446 | 0 | 0 | 64,969 |
| Total Public Works Administration | 55.543 | 36.446 | 0 | | 64.969 |

Note: 2002-2006 are adopted budgets

Mandated Payments are payments the County it is required to make according to state or federal law, or as a result of court decisions.

Mandated Responsibilities are services the County is required to provide, including administration of mandated payments.

Solid Waste Management Division

122 Commercial Avenue Ithaca, NY,14850 Barbara Eckstrom, Solid Waste Manager

Email: beckstrom@tompkins-co.org

Phone: 273-6632

The mission of the Solid Waste Management Division is to manage the solid waste of Tompkins County in a manner that is environmentally sound, cost-effective, socially responsible, and safe. This is accomplished through coordinated administrative, operational, and educational projects in waste reduction, reuse, recycling, composting, and disposal.

5100 RECY. & SOLID WASTE SVCS. - LOCALLY CONTROLLED SPENDING

The County has established goals for safe and wise resource management to comply with NYS mandates as defined by the NYS Solid Waste Management Act of 1988, which includes waste reduction goals and limits environmental impacts of disposal. The recycling programs provide for recyclable material collection and management. In addition, the County seeks to divert reusable goods from disposal and stimulate economic development through waste reduction programs. A permanent Household Hazardous Waste (HHW) management program provides Tompkins County residents and businesses with safe and environmentally friendly management alternatives for managing HHW.

| | 2002 | 2003 | 2004 | 2005 | 2006 |
|---------------------------|------------|------------|------------|------------|------------|
| CONTRACTUAL | 2,894,102 | 2,717,049 | 2,722,723 | 2,720,691 | 2,983,022 |
| EMPLOYEE BENEFITS | 114,520 | 104,890 | 142,209 | 133,689 | 135,362 |
| EQUIPMENT | 22,990 | 39,790 | 34,730 | 56,645 | 63,635 |
| PERSONAL SERVICES | 424,148 | 388,483 | 364,637 | 342,794 | 347,083 |
| SUPPLIES | 110,822 | 52,123 | 95,468 | 87,076 | 122,557 |
| TOTAL EXPENSE | 3,566,582 | 3,302,335 | 3,359,767 | 3,340,895 | 3,651,659 |
| DEPARTMENTAL INCOME | -2,518,364 | -2,469,471 | -2,687,549 | -2,632,756 | -2,598,078 |
| MISCELL LOCAL SOURCES | -831,001 | -698,427 | -647,218 | -666,639 | -1,010,927 |
| SALE OF PROPERTY/COMPEN F | 0 | 0 | 0 | -14,000 | 0 |
| STATE AID | 0 | 0 | -25,000 | -27,500 | -42,654 |
| Total County Cost | 217,217 | 134,437 | 0 | 0 | 0 |

5105 SOLID WASTE DISPOSAL - LOCALLY CONTROLLED SPENDING

The Solid Waste Disposal Program addresses the needs of the Tompkins County community for safe and efficient processing, transfer and disposal of county generated solid waste in compliance with national, state and local laws. The goal of this program is to manage solid waste in a manner that is environmentally sound, cost effective, socially responsible and that safeguards the health and safety of the community.

| | 2002 | 2003 | 2004 | 2005 | 2006 |
|---------------------------------------|------------|------------|------------|------------|------------|
| CONTRACTUAL | 1,453,511 | 1,319,123 | 1,360,209 | 1,332,633 | 1,517,999 |
| EMPLOYEE BENEFITS | 16,577 | 32,361 | 50,598 | 63,896 | 64,986 |
| EQUIPMENT | 7,015 | 0 | 1,100 | 300 | 2,800 |
| PERSONAL SERVICES | 61,395 | 119,857 | 129,739 | 163,836 | 166,632 |
| SUPPLIES | 4,170 | 1,355 | 4,070 | 7,860 | 7,207 |
| TOTAL EXPENSE | 1,542,668 | 1,472,696 | 1,545,716 | 1,568,525 | 1,759,624 |
| DEPARTMENTAL INCOME | -1,462,328 | -1,386,856 | -1,398,012 | -1,535,325 | -1,724,344 |
| FINES & FORFEITURES | -1,500 | -1,000 | -2,000 | -1,200 | -3,280 |
| INTERFUND REVENUES | -74,840 | -74,840 | -12,000 | -12,000 | 0 |
| LICENSE & PERMITS | -4,000 | -10,000 | -20,000 | -20,000 | -20,000 |
| USE OF MONEY & PROPERTY | 0 | 0 | 0 | 0 | -12,000 |
| TOTAL REVENUE | -1,542,668 | -1,472,696 | -1,432,012 | -1,568,525 | -1,759,624 |
| Total County Cost | 0 | 0 | 113,704 | 0 | 0 |
| Total Solid Waste Management Division | 217,217 | 134,437 | 113,704 | | 0 |

Note: 2002-2006 are adopted budgets

Mandated Payments are payments the County it is required to make according to state or federal law, or as a result of court decisions.

Mandated Responsibilities are services the County is required to provide, including administration of mandated payments.

GOVERNMENT OPERATIONS COMMITTEE

County Departments

Board of Elections

128 E Buffalo Street Ithaca, NY,14850 Phone: 607-274-5521

Stephen Dewitt Elizabeth Cree, Elections Commissioners Email: ecree@tompkins-co.org;

The Board of Elections is responsible for the administration of elections and the coordination of voter registration in Tompkins County. It supervises all federal, county, city, town, and village elections, and also provides technical and legal assistance to school and fire districts. The Board of Elections is a bipartisan office with two appointed Commissioners representing the state's major political parties. Board of Elections is a State mandated program.

Mission Statement:

"We believe an individual's most important right of citizenship is your right to vote. The Board of Elections remains committed to protecting your right and to promote fair, open, and accessible elections."

| | 2002 | 2003 | 2004 | 2005 | 2006 |
|--------------------------|-----------------|---------|---------|---------|----------|
| CONTRACTUAL | 40,920 | 43,926 | 46,075 | 43,820 | 198,382 |
| EMPLOYEE BENEFITS | 58,854 | 56,809 | 102,062 | 95,487 | 104,300 |
| EQUIPMENT | 400 | 400 | 5,612 | 400 | 7,036 |
| PERSONAL SERVICES | 226,361 | 210,402 | 267,730 | 245,038 | 268,775 |
| ROLLOVER | -9,099 | -20,513 | 0 | 0 | 0 |
| SUPPLIES | 43,460 | 43,807 | 54,349 | 45,661 | 57,429 |
| TOTAL EXPENSE | 360,896 | 334,831 | 475,828 | 430,406 | 635,922 |
| INTERGOVNMENTAL CHARGES | -71,530 | -74,530 | 0 | 0 | 0 |
| MISCELL LOCAL SOURCES | -5,100 | -5,100 | -88,695 | -78,995 | -169,719 |
| STATE AID | | | | | -21,736 |
| TOTAL REVENUE | -76,630 | -79,630 | -88,695 | -78,995 | -191,455 |
| Total County Cost | 284,266 | 255,201 | 387,133 | 351,411 | 444,467 |
| Total Board of Elections | <u> 284,266</u> | 255,201 | 387,133 | 351,411 | 444,467 |

Note: 2002-2006 are adopted budgets

Mandated Payments are payments the County it is required to make according to state or federal law, or as a result of court decisions.

Mandated Responsibilities are services the County is required to provide, including administration of mandated payments.

Locally Controlled Spending are costs of operating County government and maintaining non-mandated programs that the Legislature has approved.

County Administration

125 East Court Street Ithaca, NY,14850

Stephen Whicher, Administrator

Phone: 607-274-5551

Email: swhicher@tompkins-co.org

County Administration, under the leadership of the County Administrator, oversees and coordinates all operational aspects of county government in order to successfully carry out the policies of the County Legislature. Among the department's responsibilities are preparing preliminary and final budget documents, providing information to the Legislators for use in decision-making, performing contract and risk management, and making sure the public and the media are well-informed on County issues.

5900 COUNTY ADMINISTRATION - LOCALLY CONTROLLED SPENDING

County Administration, under the leadership of the County Administrator, oversees and coordinates all operational aspects of county government in order to successfully carry out the policies of the County Legislature. Among the department's responsibilities are preparing preliminary and final budget documents, providing information to the Legislators for use in decision-making, coordination of major capital projects; performing contract and risk management, and making sure the public and the media are well-informed on County issues.

| | 2002 | 2003 | 2004 | 2005 | 2006 |
|-----------------------|---------|---------|---------|---------|---------|
| CONTRACTUAL | 20,496 | 20,109 | 26,530 | 25,295 | 20,100 |
| EMPLOYEE BENEFITS | 73,854 | 78,441 | 118,155 | 99,693 | 101,805 |
| EQUIPMENT | 2,400 | 4,000 | 1,473 | 2,473 | 2,200 |
| PERSONAL SERVICES | 285,515 | 290,524 | 302,961 | 255,623 | 263,389 |
| ROLLOVER | 0 | -44,252 | -18,973 | 0 | 0 |
| SUPPLIES | 16,100 | 11,350 | 8,700 | 8,000 | 8,000 |
| TOTAL EXPENSE | 398,365 | 360,172 | 438,846 | 391,084 | 395,494 |
| INTERFUND REVENUES | 0 | 0 | -65,800 | 0 | 0 |
| MISCELL LOCAL SOURCES | -1,934 | -64,686 | 0 | 0 | 0 |
| Total County Cost | 396,431 | 295,486 | 373,046 | 391,084 | 395,494 |

5905 PUBLIC INFORMATION - LOCALLY CONTROLLED SPENDING

Public Information assures that residents receive accurate and timely information about County government issues and services, and that effective and appropriate mechanisms exist for residents to provide meaningful input to the County Legislature. The program creates and oversees internal and external communications strategies, and acts as the County Public Information Officer in long-term or large scale emergencies.

| | 2002 | 2003 | 2004 | 2005 | 2006 |
|-----------------------|---------|--------|---------|---------|--------|
| CONTRACTUAL | 40,792 | 31,673 | 31,018 | 25,218 | 25,818 |
| EMPLOYEE BENEFITS | 10,534 | 11,399 | 14,956 | 14,874 | 15,261 |
| EQUIPMENT | 7,500 | 2,000 | 2,000 | 2,000 | 2,000 |
| PERSONAL SERVICES | 40,516 | 42,243 | 38,349 | 38,138 | 39,130 |
| ROLLOVER | 0 | -2,000 | -28,018 | -24,113 | 0 |
| SUPPLIES | 3,000 | 1,300 | 550 | 0 | 0 |
| TOTAL EXPENSE | 102,342 | 86,615 | 58,855 | 56,117 | 82,209 |
| MISCELL LOCAL SOURCES | 0 | 0 | -2,000 | 0 | -2,350 |
| TOTAL REVENUE | 0 | 0 | -2,000 | 0 | -2,350 |
| Total County Cost | 102,342 | 86,615 | 56,855 | 56,117 | 79,859 |

Note: 2002-2006 are adopted budgets

Mandated Payments are payments the County it is required to make according to state or federal law, or as a result of court decisions.

Mandated Responsibilities are services the County is required to provide, including administration of mandated payments.

5910 RISK MANAGEMENT - LOCALLY CONTROLLED SPENDING

Risk Management, a program of County Administration, maintains a plan for recognizing and dealing with any exposure to accidental loss to property, liability, personnel and net income. This plan addresses the need to minimize risks, pay the lowest possible amount to Self Insurance Reserve, and provide a means of defending Tompkins County. This program also has the primary responsibility for processing all County contracts.

| | 2002 | 2003 | 2004 | 2005 | 2006 |
|-----------------------------|--|---------|---------|---------|---------|
| CONTRACTUAL | 41,839 | 19,330 | 17,060 | 200 | 200 |
| EMPLOYEE BENEFITS | 10,625 | 11,519 | 17,266 | 17,266 | 17,580 |
| PERSONAL SERVICES | 40,866 | 42,663 | 44,272 | 44,272 | 45,076 |
| SUPPLIES | 1,275 | 775 | 775 | 0 | 0 |
| TOTAL EXPENSE | 94,605 | 74,287 | 79,373 | 61,738 | 62,856 |
| INTERFUND REVENUES | 0 | 0 | -18,530 | -18,795 | -19,734 |
| MISCELL LOCAL SOURCES | -13,498 | -14,497 | 0 | 0 | 0 |
| Total County Cost | 81,107 | 59,790 | 60,843 | 42,943 | 43,122 |
| Total County Administration | <u>=====================================</u> | 441,891 | 490,744 | 490,144 | 518,475 |

County Attorney 125 E Court Street Ithaca, NY,14850 Jonathan Wood, County Attorney

Jonathan Wood, County Attorney

Email: jwood@tompkins-co.org

The County Attorney's Office is the sole legal advisor for Tompkins County and provides legal opinions and guidance to the County Legislature, County departments and staff. It represents the County as a government entity in civil litigation, bankruptcy, foreclosure, solid waste and health department matters, capital projects and County property transactions, and acts as prosecutor of juvenile cases in Family Court.

6600 CO. ATTORNEY (LAW DEPT.) - LOCALLY CONTROLLED SPENDING

County Attorney's Office is responsible for providing legal counsel and guidance to the County Legislature, departments and staff. It represents the County in civil litigation cases such as torts, bankruptcy, foreclosure, solid waste, health department and personnel matters, capital projects and County property transactions. Another major component of this office is the presentation of juvenile delinquency and PINS cases in Family Court.

Phone: 607-274-5546

| | 2002 | 2003 | 2004 | 2005 | 2006 |
|-------------------------|---------|---------|---------|---------|---------|
| CONTRACTUAL | 17,930 | 7,878 | 8,180 | 6,883 | 7,976 |
| EMPLOYEE BENEFITS | 58,469 | 62,708 | 94,966 | 94,966 | 97,661 |
| EQUIPMENT | 0 | 1,700 | 1,700 | 2,250 | 2,050 |
| PERSONAL SERVICES | 224,881 | 233,065 | 243,502 | 243,502 | 250,812 |
| ROLLOVER | -6,330 | -15,323 | -2,497 | 0 | 0 |
| SUPPLIES | 2,900 | 6,200 | 5,650 | 5,650 | 5,900 |
| TOTAL EXPENSE | 297,850 | 296,228 | 351,501 | 353,251 | 364,399 |
| INTERFUND REVENUES | -15,000 | -26,950 | -25,255 | -25,255 | -25,574 |
| MISCELL LOCAL SOURCES | -24,521 | -13,000 | -13,000 | -13,000 | 0 |
| REAL PROPERTY TAX ITEMS | 0 | 0 | 0 | 0 | -13,000 |
| Total County Cost | 258,329 | 256,278 | 313,246 | 314,996 | 325,825 |
| Total County Attorney | 258,329 | 256,278 | 313,246 | 314,996 | 325,825 |

Note: 2002-2006 are adopted budgets

Mandated Payments are payments the County it is required to make according to state or federal law, or as a result of court decisions.

Mandated Responsibilities are services the County is required to provide, including administration of mandated payments.

County Clerk 320 N Tioga Street Ithaca, NY,14850 **Aurora Valenti, County Clerk**

Email: avalenti@tompkins-co.org

Phone: 607-274-5431

The County Clerk's Office serves as the repository for all land records (deeds, mortgages, etc.). The County Clerk is the Clerk of the Supreme and County Courts and is responsible for all civil and criminal filings. Other functions that are provided include: notary public, corporate filings, passports, naturalization ceremonies, collector of mortgage and transfer taxes, federal and state tax filings. A County Clerk's office is required by law to exist in each county. The Clerk's Office also maintains the Department of Motor Vehicles, which provides the convenience of a local center to serve the vehicle licensing and registration needs of the community. The addition of enforcement transactions and official plate issuance has eliminated the necessity of travel to a district office for residents requiring those services.

6300 COUNTY CLERK - MANDATED RESPONSIBILITY

This department is required by law to exist in each county. We are the quardian for all land records (deeds, mortgages, etc.). The County Clerk is the Clerk of the Supreme and County Courts and is responsible for all civil and criminal filings. Some other functions that are provided are: Notary Public & corporate filings, passport acceptance agents, naturalization ceremonies, collectors of mortgage & transfer taxes, and federal & state tax

| | 2002 | 2003 | 2004 | 2005 | 2006 |
|-----------------------|---------|---------|----------|----------|----------|
| CONTRACTUAL | 59,094 | 32,481 | 33,845 | 44,610 | 64,610 |
| EMPLOYEE BENEFITS | 70,730 | 76,395 | 115,236 | 117,452 | 119,872 |
| EQUIPMENT | 10,400 | 2,100 | 10,100 | 10,500 | 10,500 |
| PERSONAL SERVICES | 272,038 | 282,941 | 295,478 | 301,159 | 307,363 |
| ROLLOVER | -24,800 | -99,200 | -18,541 | -38,103 | -20,000 |
| SUPPLIES | 4,978 | 6,700 | 6,700 | 8,700 | 8,700 |
| TOTAL EXPENSE | 392,440 | 301,417 | 442,818 | 444,318 | 491,045 |
| DEPARTMENTAL INCOME | 0 | 0 | -100,000 | -102,000 | -105,949 |
| MISCELL LOCAL SOURCES | -15,595 | -49,595 | -50,000 | -49,500 | -49,500 |
| Total County Cost | 376,845 | 251,822 | 292,818 | 292,818 | 335,596 |

6400 MOTOR VEHICLES - LOCALLY CONTROLLED SPENDING

This program provides the convenience of a local office to serve the licensing and registration needs of the community. The addition of enforcement transactions and official plate issuance has eliminated the necessity of travel to a district office for that segment of the community requiring those services.

| | 2002 | 2003 | 2004 | 2005 | 2006 |
|---------------------|----------|----------|----------|----------|----------|
| CONTRACTUAL | 6,410 | 5,670 | 6,150 | 7,986 | 7,536 |
| EMPLOYEE BENEFITS | 67,127 | 72,301 | 108,831 | 116,629 | 117,100 |
| EQUIPMENT | 500 | 300 | 300 | 2,473 | 0 |
| PERSONAL SERVICES | 258,179 | 267,781 | 279,054 | 299,049 | 300,256 |
| ROLLOVER | -13,200 | -24,200 | -226,073 | -50,994 | 0 |
| SUPPLIES | 1,750 | 1,200 | 1,200 | 1,850 | 1,850 |
| TOTAL EXPENSE | 320,766 | 323,052 | 169,462 | 376,993 | 426,742 |
| DEPARTMENTAL INCOME | -376,792 | -395,063 | -415,000 | -415,000 | -416,807 |
| Total County Cost | -56,026 | -72,011 | -245,538 | -38,007 | 9,935 |
| Total County Clerk | 320,819 | 179,811 | 47,280 | <u> </u> | 345,531 |

Note: 2002-2006 are adopted budgets

Mandated Payments are payments the County it is required to make according to state or federal law, or as a result of court decisions.

Mandated Responsibilities are services the County is required to provide, including administration of mandated payments.

Department of Assessment

125 East Buffalo Street Ithaca, NY,14850

Valeria Coggin, Director

Phone: 607-274-5517

Email: vcoggin@tompkins-co.org

The mission of the Tompkins County Department of Assessment is to maintain equitable and accurate full value property assessments for real property tax administration. The Department assesses properties at fair market value in order to equitably distribute the tax burden among the taxable properties within Tompkins County, to administer real property tax exemptions as provided by the New York State Real Property Tax Law and to educate the public about Real Property Assessment Administration.

6000 ASSESSMENT - MANDATED RESPONSIBILITY

| | 2002 | 2003 | 2004 | 2005 | 2006 |
|--------------------------------|----------|----------|----------|-----------|----------|
| CONTRACTUAL | 56,333 | 48,778 | 67,903 | 68,612 | 60,898 |
| EMPLOYEE BENEFITS | 164,630 | 161,166 | 237,139 | 220,856 | 254,328 |
| EQUIPMENT | 43,500 | 23,500 | 12,500 | 27,500 | 4,000 |
| PERSONAL SERVICES | 623,245 | 596,193 | 608,048 | 681,740 | 652,123 |
| ROLLOVER | -62,126 | -138,766 | -46,836 | 0 | 0 |
| SUPPLIES | 19,500 | 21,110 | 24,500 | 24,500 | 22,700 |
| TOTAL EXPENSE | 845,082 | 711,981 | 903,254 | 1,023,208 | 994,049 |
| DEPARTMENTAL INCOME | -25,000 | -34,971 | -30,000 | -32,000 | -40,000 |
| INTERFUND REVENUES | -5,000 | -5,000 | -15,000 | -15,000 | -15,000 |
| STATE AID | -211,420 | -195,000 | -190,000 | -180,000 | -180,000 |
| TOTAL REVENUE | -241,420 | -234,971 | -235,000 | -227,000 | -235,000 |
| Total County Cost | 603,662 | 477,010 | 668,254 | 796,208 | 759,049 |
| Total Department of Assessment | 603,662 | 477,010 | 668,254 | 796,208 | 759,049 |

Finance Department

125 East Court Street Ithaca, NY,14850

David Squires, Finance Director

Phone: 274-5544

Email: dsquires@tompkins-co.org

The Finance Director is the County's chief fiscal officer, whose duty it is to receive, disburse and account for all financial transactions of the organization.

6200 TREASURY - LOCALLY CONTROLLED SPENDING

Treasury is responsible for collecting, receiving, having custody of, depositing and disbursing County funds. The Treasury unit also coordinates enforcement activities related to delinquent property taxes, and issues Certificates of Residence for attendance at community college within the state.

| | 2002 | 2003 | 2004 | 2005 | 2006 |
|-------------------------|----------|----------|----------|----------|----------|
| CONTRACTUAL | 158,345 | 148,220 | 223,100 | 223,100 | 222,700 |
| EMPLOYEE BENEFITS | 47,579 | 49,502 | 74,552 | 68,363 | 69,457 |
| EQUIPMENT | 0 | 0 | 0 | 2,500 | 1,000 |
| PERSONAL SERVICES | 182,996 | 183,340 | 191,158 | 175,289 | 178,095 |
| SUPPLIES | 7,300 | 7,300 | 7,300 | 7,300 | 7,300 |
| TOTAL EXPENSE | 396,220 | 388,362 | 496,110 | 476,552 | 478,552 |
| DEPARTMENTAL INCOME | -133,000 | -143,300 | -157,300 | -173,000 | -147,750 |
| INTERFUND REVENUES | -15,000 | -15,000 | -15,000 | -15,000 | -15,390 |
| MISCELL LOCAL SOURCES | -100,000 | -100,000 | -175,000 | -176,000 | -176,000 |
| REAL PROPERTY TAX ITEMS | -34,000 | -34,000 | -34,000 | -34,000 | -34,000 |
| Total County Cost | 114,220 | 96,062 | 114,810 | 78,552 | 105,412 |

Note: 2002-2006 are adopted budgets

Mandated Payments are payments the County it is required to make according to state or federal law, or as a result of court decisions.

Mandated Responsibilities are services the County is required to provide, including administration of mandated payments.

6205 ACCOUNTING - LOCALLY CONTROLLED SPENDING

Accounting, also called Comptroller, provides oversight and protection of public assets through maintenance of financial systems in accordance with governmental standards. This unit is responsible for payroll and accounts payable disbursement; debt issuance and management, and assists County departments in maintaining appropriate systems of internal control.

| | 2002 | 2003 | 2004 | 2005 | 2006 |
|-----------------------|---------|---------|---------|---------|---------|
| CONTRACTUAL | 85,506 | 58,782 | 59,250 | 59,551 | 71,600 |
| EMPLOYEE BENEFITS | 95,178 | 86,840 | 124,785 | 108,986 | 129,500 |
| EQUIPMENT | 1,105 | 2,070 | 7,045 | 10,700 | 24,500 |
| PERSONAL SERVICES | 366,070 | 321,630 | 334,961 | 337,715 | 332,050 |
| ROLLOVER | -31,725 | -62,578 | -94,666 | -58,264 | -25,209 |
| SUPPLIES | 7,650 | 6,550 | 6,600 | 6,600 | 6,200 |
| TOTAL EXPENSE | 523,784 | 413,294 | 437,975 | 465,288 | 538,641 |
| DEPARTMENTAL INCOME | -1,930 | -2,000 | -4,000 | -4,000 | -5,300 |
| INTERFUND REVENUES | -8,117 | -8,117 | -8,117 | -8,117 | -8,329 |
| MISCELL LOCAL SOURCES | -10,000 | -10,000 | -8,500 | -9,500 | -10,500 |
| Total County Cost | 503,737 | 393,177 | 417,358 | 443,671 | 514,512 |

6210 PURCHASING - LOCALLY CONTROLLED SPENDING

Purchasing acts to secure the equipment, supplies, and services required for operations of County Departments. This activity includes solicitation of quotations and formal bids as required by Section 103 and 104 of the General Municipal Law. The County utilizes the Internet to promote most of it procurement activities.

| | 2002 | 2003 | 2004 | 2005 | 2006 |
|--------------------------|---------|---------|---------|---------|---------|
| CONTRACTUAL | 6,420 | 2,790 | 2,570 | 2,570 | 2,320 |
| EMPLOYEE BENEFITS | 18,640 | 19,271 | 19,926 | 22,220 | 16,291 |
| EQUIPMENT | 1,105 | 0 | 0 | 2,000 | 1,700 |
| PERSONAL SERVICES | 71,691 | 71,373 | 51,323 | 56,974 | 41,773 |
| SUPPLIES | 2,420 | 1,620 | 1,120 | 1,120 | 1,300 |
| TOTAL EXPENSE | 100,276 | 95,054 | 74,939 | 84,884 | 63,384 |
| INTERFUND REVENUES | -1,000 | 0 | 0 | 0 | 0 |
| MISCELL LOCAL SOURCES | -200 | 0 | 0 | 0 | 0 |
| Total County Cost | 99,076 | 95,054 | 74,939 | 84,884 | 63,384 |
| Total Finance Department | 717,033 | 584,293 | 607,107 | 607,107 | 683,308 |

Note: 2002-2006 are adopted budgets

Mandated Payments are payments the County it is required to make according to state or federal law, or as a result of court decisions.

Mandated Responsibilities are services the County is required to provide, including administration of mandated payments.

Human Rights Commission

120 W State Street Ithaca, NY,14850

Shawn Martel-Moore, Director

Phone: 277-4080

Email: smoore@tompkins-co.org

The Human Rights Commission is charged with filing complaints and conducting investigations of discrimination under federal, state, and local law within Tompkins County, as well as conducting educational advocacy regarding human rights law, affirmative action, diversity initiatives, and discrimination. The Commission is also charged with implementation and monitoring Equal Opportunity and Affirmative Action Contract Compliance program. The Commission offers telephone or in-office consultation regarding questions of rights, disputes, and alleged violations of anti-discrimination laws which provide protection in the areas of employment, housing, credit, public accommodation, and public non-sectarian educational institutions. The Commission investigators attempt to conciliate disputes on the local level and to assist complainants in filing formal complaints with state or federal agencies.

2300 HUMAN RIGHTS - LOCALLY CONTROLLED SPENDING

Charged with filing complaints, conducting investigations, and alternative dispute resolution of discrimination cases under federal, state and local law within Tompkins County, program management and educational advocacy regarding human rights law, affirmative action, diversity initiatives, and contract compliance.

| | 2002 | 2003 | 2004 | 2005 | 2006 |
|-------------------------------|------------------|---------|---------|---------|---------|
| CONTRACTUAL | 27,179 | 24,845 | 18,218 | 23,107 | 23,107 |
| EMPLOYEE BENEFITS | 38,132 | 39,079 | 51,575 | 48,752 | 51,527 |
| PERSONAL SERVICES | 146,663 | 144,737 | 132,241 | 136,176 | 143,289 |
| ROLLOVER | -13,634 | -37,842 | 0 | 0 | -6,893 |
| SUPPLIES | 7,050 | 7,050 | 7,011 | 7,010 | 7,010 |
| TOTAL EXPENSE | 205,390 | 177,869 | 209,045 | 215,045 | 218,040 |
| MISCELL LOCAL SOURCES | 0 | -1,630 | 0 | 0 | 0 |
| TOTAL REVENUE | 0 | -1,630 | 0 | 0 | 0 |
| Total County Cost | 205,390 | 176,239 | 209,045 | 215,045 | 218,040 |
| Total Human Rights Commission | <u>= 205,390</u> | 176,239 | 209,045 | 215,045 | 218,040 |

Note: 2002-2006 are adopted budgets

Mandated Payments are payments the County it is required to make according to state or federal law, or as a result of court decisions.

Mandated Responsibilities are services the County is required to provide, including administration of mandated payments.

Legislature

320 N Tioga Street Ithaca, NY,14850

Cathy Covert, Clerk of the Legislature

Phone: 607-274-5434

Email: ccovert@tompkins-co.org

The mission of the Tompkins County Legislature is to collectively meet the needs of residents and communities and to realize the Legislature's articulated vision, that is: County government will perform those functions not provided by individuals, the private sector, other levels of government, or the not-for-profit sector. County activities will be designed to protect and enhance the lives of the diverse residents and communities in ways that are compassionate, ethical, and creative within the limits of what residents financially support. The 15 members of the County Legislature are elected every four years from 15 legislative districts of approximately equal population size.

5800 LEGISLATURE - LOCALLY CONTROLLED SPENDING

The Legislature's role is to set policy and determine the best use of taxpayer money. This body elects a chair who resides over the Legislature meetings, determines committee membership and functions, works closely with the County Administrator, and provides policy-level oversight.

| | 2002 | 2003 | 2004 | 2005 | 2006 |
|-------------------|---------|---------|---------|---------|---------|
| CONTRACTUAL | 24,910 | 22,226 | 22,892 | 30,455 | 30,085 |
| EMPLOYEE BENEFITS | 62,465 | 64,867 | 93,698 | 96,720 | 105,788 |
| PERSONAL SERVICES | 240,250 | 240,250 | 240,250 | 248,000 | 271,250 |
| ROLLOVER | 0 | 0 | 0 | -11,000 | -5,000 |
| SUPPLIES | 700 | 700 | 700 | 700 | 700 |
| TOTAL EXPENSE | 328,325 | 328,043 | 357,540 | 364,875 | 402,823 |
| Total County Cost | 328,325 | 328,043 | 357,540 | 364,875 | 402,823 |

5810 CLERK, LEGISLATURE - LOCALLY CONTROLLED SPENDING

The Clerk of the Legislature is responsible for the day-to-day to administration of the office of the County Legislature and performs such other and related duties as may be conferred or imposed by the Legislature.

| | 2002 | 2003 | 2004 | 2005 | 2006 |
|-------------------|---------------------|---------|---------|---------|---------|
| CONTRACTUAL | 6,490 | 5,222 | 5,790 | 5,350 | 5,350 |
| EMPLOYEE BENEFITS | 35,826 | 38,727 | 58,230 | 58,230 | 60,124 |
| EQUIPMENT | 0 | 0 | 0 | 2,965 | 1,800 |
| PERSONAL SERVICES | 137,793 | 143,435 | 150,258 | 150,258 | 154,165 |
| ROLLOVER | 0 | -30,000 | 0 | -8,660 | -1,800 |
| SUPPLIES | 15,800 | 15,000 | 15,000 | 13,800 | 13,800 |
| TOTAL EXPENSE | 195,909 | 172,384 | 229,278 | 221,943 | 233,439 |
| Total County Cost | 195,909 | 172,384 | 229,278 | 221,943 | 233,439 |
| Total Legislature | <u>====</u> 524,234 | 500,427 | 586,818 | 586,818 | 636,262 |

Note: 2002-2006 are adopted budgets

Mandated Payments are payments the County it is required to make according to state or federal law, or as a result of court decisions. Mandated Responsibilities are services the County is required to provide, including administration of mandated payments.

Weights and Measures

170 Bostwick Road Ithaca, NY,14850

Donald F. Ellis, Jr., Director

Phone: 274-0353

Email: dellis@tompkins-co.org

The mission of Weights and Measures is to uphold the relevant state Agriculture and Market laws that protect and serve consumers as well as business owners. This is done through the inspection, testing and certification of all commercially used weighing and measuring devices (e.g., scales, gasoline pumps, fuel oil dispensers) in the County. Devices not in compliance are either ordered out of service for repair or condemned. Weights and Measures also inspects packaged commodities for accurate weight, measure, or numerical count, and responds to consumer complaints and questions. Fees are assessed for device testing and are used to offset the cost of operating the program. This is a state-mandated program.

1500 WEIGHTS AND MEASURES - MANDATED RESPONSIBILITY

| | 2002 | 2003 | 2004 | 2005 | 2006 |
|----------------------------|----------|---------|---------|---------|---------|
| CONTRACTUAL | 3,192 | 2,504 | 3,670 | 3,170 | 3,047 |
| EMPLOYEE BENEFITS | 18,558 | 15,723 | 16,965 | 16,965 | 17,504 |
| PERSONAL SERVICES | 71,377 | 58,232 | 43,500 | 43,500 | 44,881 |
| ROLLOVER | -1,853 | -2,744 | 0 | . 0 | 0 |
| SUPPLIES | 2,050 | 1,575 | 1,625 | 2,125 | 1,900 |
| TOTAL EXPENSE | 93,324 | 75,290 | 65,760 | 65,760 | 67,332 |
| DEPARTMENTAL INCOME | -22,000 | -20,000 | -20,000 | -20,000 | -20,000 |
| INTERFUND REVENUES | -2,091 | 0 | 0 | 0 | 0 |
| Total County Cost | 69,233 | 55,290 | 45,760 | 45,760 | 47,332 |
| Total Weights and Measures | <u> </u> | 55,290 | 45,760 | 45,760 | 47,332 |

County Supported Agencies

County Historian

Phone: 273-5298

Carol Kammen, County Historian

Email: ckk6@cornell.edu

The county historian is an appointed officer of the County charged with the collection, preservation, and use of county records, and with education and promotion of county history. The historian also coordinates the activities and lends aid to the appointed municipal historians in the county and currently serves on the State Commissioner of Education's Local History Advisory Council.

0202 COUNTY HISTORIAN - LOCALLY CONTROLLED SPENDING

| | 2002 | 2003 | 2004 | 2005 | 2006 |
|------------------------|-------|-------|-------|-------|-------|
| CONTRACTUAL | 4,900 | 1,000 | 1,000 | 1,000 | 1,000 |
| TOTAL EXPENSE | 4,900 | 1,000 | 1,000 | 1,000 | 1,000 |
| Total County Cost | 4,900 | 1,000 | 1,000 | 1,000 | 1,000 |
| Total County Historian | 4,900 | 1,000 | 1,000 | 1,000 | 1,000 |

Note: 2002-2006 are adopted budgets

Mandated Payments are payments the County it is required to make according to state or federal law, or as a result of court decisions.

Mandated Responsibilities are services the County is required to provide, including administration of mandated payments.

Rural Library Services

Groton Public Library - Steve Thane, President - 112 E Cortland Street, Groton NY 13073 (898-5055) Serving an area of 5,800 residents, the Groton Library has a collection of 24,000 books and periodicals; 660 CDs, records, cassettes and other audio materials, and 1,000 video items. Internet terminals are available for use by the general public.

Dryden Southworth Library - Mary Ellen Rumsey, President - 24 West Main Street, Dryden NY 13053 (844-4782) Website: http://www.southworthlibrary.org/. The Southworth Library serves the greater Dryden area as an educational and cultural center, which provides free printed, electronic, and audiovisual resources for the general public to inform, enlighten and entertain.

Ulysses Philomathic Library - Judy Barkee, Director - 74 E. Main Street, P.O. Box 705, Trumansburg, NY 14886 - Phone (607) 387-5623 E-mail: uphiloma@twcny.rr.com Website: http://www.tburg-info.com/upl/ Mission Statement: The Ulysses Philomathic Library is an educational and cultural resource center which strives to meet the informational, creative and leisure needs of all community residents. To that end, the Library provides a broad collection of materials and access to a wide network of contemporary resources and media.

Newfield Public Library - Lois Maki, Director - Main Street, Newfield NY 14867 (564-3594) Website: http://www.flls.org/memberpages/newfield.htm

Finger Lakes Library System - Karen Creenan, Director - 119 E Green Street, Ithaca NY 14850 (273-4074) Website: http://www.flls.org/. Mission Statement: "To stimulate, coordinate and strengthen library and information services within Cayuga, Cortland, Seneca, Tioga and Tompkins counties.

0300 LIBRARY SERVICES - LOCALLY CONTROLLED SPENDING 2002 2003 2004 2005

| CONTRACTUAL | 146,020 | 131,188 | 122,688 | 126,369 | 126,369 |
|------------------------------|---------|---------|---------|---------|---------|
| TOTAL EXPENSE | 146,020 | 131,188 | 122,688 | 126,369 | 126,369 |
| Total County Cost | 146,020 | 131,188 | 122,688 | 126,369 | 126,369 |
| Total Rural Library Services | 146,020 | 131,188 | 122,688 | 126,369 | 126,369 |

The History Center in Tompkins County 401 E State Street Ithaca, NY,14850

Matthew Braun, Director

communities.

The History Center in Tompkins County (THC) is the leading provider of historical services in Tompkins County. THC, serving as a public trust for Tompkins County, preserves in perpetuity and provides ongoing access to the archives, artifacts, and stories that have shaped the history of Tompkins County. THC delivers a diverse array of practical and educational programs and services to Tompkins County residents. THC is a unique resource that supports cultural and economic development through strong partnerships with public and private organizations throughout the County. Virtually 100% of THC's holdings relate specifically to the

development of Tompkins County - its people, organizations, businesses, government, educational and cultural assets, and

Phone: 273-8284

0200 THE HISTORY CENTER - LOCALLY CONTROLLED SPENDING

| | 2002 | 2003 | 2004 | 2005 | 2006 |
|--------------------------------------|--------|--------|--------|--------|--------|
| CONTRACTUAL | 77,173 | 77,173 | 70,000 | 70,000 | 77,500 |
| TOTAL EXPENSE | 77,173 | 77,173 | 70,000 | 70,000 | 77,500 |
| Total County Cost | 77,173 | 77,173 | 70,000 | 70,000 | 77,500 |
| Total The History Center in Tompkins | 77,173 | 77,173 | 70,000 | 70,000 | 77,500 |

Note: 2002-2006 are adopted budgets

Mandated Payments are payments the County it is required to make according to state or federal law, or as a result of court decisions.

Mandated Responsibilities are services the County is required to provide, including administration of mandated payments.

Locally Controlled Spending are costs of operating County government and maintaining non-mandated programs that the Legislature has approved.

2006

Tompkins County Public Library

101 E Green Street Ithaca, NY,14850

Janet Steiner, Director Email: jsteiner@tcpl.org

The mission of the Tompkins County Public Library is to enhance the lives of all people in Tompkins County by connecting them to the world's wisdom, knowledge, and culture through free and open access to information and creative expression in many formats. The library provides more than 240,000 items, including books, magazines, paperbacks, large print books, videos and DVDs, music CDs, and recorded books. An extensive interlibrary loan service obtains items not owned. Public programs include story time, author readings, book discussion groups, art exhibits, musical performances and a myriad of special one-time events. Public access to the Internet is offered on a first come first served basis, and in depth training in database and Internet searching is offered monthly. Professional adult and children's librarians offer full reference and research services, answering questions of all kinds via phone, e-mail or in person. Licensed databases extend information resources and are available via the library's website. Workstations equipped with special software and hardware for those wishing to learn English or those with low-vision are available. In addition to the main library in downtown Ithaca, the library directly supports community libraries in Danby, Caroline and Lansing. The library cooperates and coordinates library services with other Tompkins County public libraries in Groton, Dryden, Trumansburg and Newfield.

Phone: 272-4555

0400 PUBLIC LIBRARY - LOCALLY CONTROLLED SPENDING

| | 2002 | 2003 | 2004 | 2005 | 2006 |
|--------------------------------------|-----------|-----------|-----------|-----------|-----------|
| CONTRACTUAL | 1,946,594 | 1,887,499 | 1,967,499 | 2,143,999 | 2,302,985 |
| TOTAL EXPENSE | 1,946,594 | 1,887,499 | 1,967,499 | 2,143,999 | 2,302,985 |
| Total County Cost | 1,946,594 | 1,887,499 | 1,967,499 | 2,143,999 | 2,302,985 |
| Total Tompkins County Public Library | 1,946,594 | 1,887,499 | 1,967,499 | 2,143,999 | 2,302,985 |

Note: 2002-2006 are adopted budgets

Mandated Payments are payments the County it is required to make according to state or federal law, or as a result of court decisions.

Mandated Responsibilities are services the County is required to provide, including administration of mandated payments.

Lecally Controlled Spending are costs of operating County government and maintaining and mandated payments.

HEALTH AND HUMAN SERVICES COMMITTEE

County Departments

Finance Department- Dog Damage

125 East Court Street Ithaca, NY,14850 Phone: 274-5544

David Squires, Finance Director Email: dsquires@tompkins-co.org

Reimbursement to county residents for the value of livestock killed by dogs.

1600 DOG DAMAGE CLAIMS - LOCALLY CONTROLLED SPENDING

| | 2002 | 2003 | 2004 | 2005 | 2006 |
|--------------------------------------|---------|---------|--------|--------|--------|
| CONTRACTUAL | 10,500 | 10,500 | 9,500 | 9,500 | 9,500 |
| TOTAL EXPENSE | 10,500 | 10,500 | 9,500 | 9,500 | 9,500 |
| INTERGOVNMENTAL CHARGES | -10,500 | -10,500 | -9,500 | -9,500 | -9,500 |
| TOTAL REVENUE | -10,500 | -10,500 | -9,500 | -9,500 | -9,500 |
| Total County Cost | 0 | 0 | 0 | 0 | 0 |
| Total Finance Department- Dog Damage | | | 0 | | 0 |

Health Department

401 Harris B. Dates Drive Ithaca, NY,14850 Alice Cole, RN, MSE, Public Health Director Phone: 274-6674

Email: acole@tompkins-co.org

The mission of the Tompkins County Health Department (TCHD) is to promote, protect, preserve, and improve the health of the people of Tompkins County. The Department achieves its mission through collaboration with local providers, social service agencies, schools, business and individuals. As a full service health department TCHD provides a range of services. The Department is also responsible for communicable disease surveillance, investigation and reporting. The Environmental Health (EH) division monitors and ensures drinking water quality, safety of recreational and food preparation facilities; investigates rabies, lead and other environmental exposures; regulates on-site sewage systems and residential development, environmental hazards; and enforces anti-smoking and tobacco control regulations. TCHD's pre- and post- natal care programs provide a healthy start to families and children, and TCHD ensures that children with special health care needs receive necessary services. Tompkins County Home Health Care is a certified home health care agency that provides skilled nursing and other services to homebound patients regardless of their ability to pay. Prevention of chronic diseases such as cancer, heart disease and diabetes through education and community collaboration encourages public health and wellness. Through the Community Health Assessment and management of population based data, TCHD helps to establish local health priorities thereby strengthening the local health care system and maintaining health status. Forensic services are provided via a Medical Examiner to determine cause of death through investigation and certification. Bioterrorism preparation and response is accomplished by means of a Health Related Emergency Operations Plan and public education. The Vital Records Unit administers the system of vital statistic registration of birth and death certificates.

Note: 2002-2006 are adopted budgets

Mandated Payments are payments the County it is required to make according to state or federal law, or as a result of court decisions.

Mandated Responsibilities are services the County is required to provide, including administration of mandated payments.

1000 EDUCATION HANDICAPPED CHILDREN (3-5) - MANDATED PAYMENTS

This mandated Health Department program provides educational services to children ages 3 -5 that are cognitive, developmentally or physically delayed, with the goal of preventing more costly future services. Funds are paid to a variety of organizations (e.g. Franziska Racker Centers, public school districts, Birnie Bus Service) and to individuals providing transportation, education programs and itinerant services, such as speech therapy, and physical therapy.

| | 2002 | 2003 | 2004 | 2005 | 2006 |
|--------------------------|------------|------------|------------|------------|------------|
| CONTRACTUAL | 2,650,000 | 2,650,000 | 2,500,000 | 2,800,000 | 2,900,000 |
| TOTAL EXPENSE | 2,650,000 | 2,650,000 | 2,500,000 | 2,800,000 | 2,900,000 |
| DEPARTMENTAL INCOME | -50,000 | -100,000 | -150,000 | -300,000 | -400,000 |
| STATE AID | -1,547,000 | -1,517,250 | -1,398,250 | -1,487,500 | -1,487,500 |
| TOTAL REVENUE | -1,597,000 | -1,617,250 | -1,548,250 | -1,787,500 | -1,887,500 |
| Total County Cost | 1,053,000 | 1,032,750 | 951,750 | 1,012,500 | 1,012,500 |

1006 PLANNING AND COORDINATION (CSN) - MANDATED RESPONSIBILITY

This Health Department program provides the administrative support to seek reimbursement from the state and federal governments to reduce the county cost of Early Intervention, Education of Handicapped Children, and Physically Handicapped Children's Treatment service programs. The program also provides service coordination for children and families enrolled in the Early Intervention program, and acts as a referral source in linking families to appropriate services.

| | 2002 | 2003 | 2004 | 2005 | 2006 |
|---------------------|----------|----------|----------|----------|----------|
| CONTRACTUAL | 35,418 | 33,365 | 33,897 | 35,764 | 35,964 |
| EMPLOYEE BENEFITS | 113,987 | 110,866 | 167,412 | 186,558 | 208,385 |
| EQUIPMENT | 16,239 | 2,000 | 2,000 | 7,000 | 4,350 |
| PERSONAL SERVICES | 438,413 | 410,613 | 429,262 | 478,354 | 534,321 |
| ROLLOVER | -9,310 | -17,313 | -19,781 | 0 | 0 |
| SUPPLIES | 10,790 | 7,590 | 8,200 | 8,700 | 10,250 |
| TOTAL EXPENSE | 605,537 | 547,121 | 620,990 | 716,376 | 793,270 |
| DEPARTMENTAL INCOME | -40,000 | -65,000 | -80,000 | -95,000 | -105,000 |
| FEDERAL AID | -34,000 | -34,000 | -44,000 | -44,000 | -107,984 |
| STATE AID | -136,434 | -109,484 | -125,284 | -140,284 | -77,225 |
| TOTAL REVENUE | -210,434 | -208,484 | -249,284 | -279,284 | -290,209 |
| Total County Cost | 395,103 | 338,637 | 371,706 | 437,092 | 503,061 |

1008 PHYSICALLY HANDICAPPED CHILDREN TREATMENT - MANDATED RESPONSIBILITY

This Health Department program provides financial assistance to families for medical evaluations and treatment of children with chronic illnesses and who meet program and eligibility requirements. The program provides services from birth to age 21.

| | 2002 | 2003 | 2004 | 2005 | 2006 |
|---------------------|--------|--------|--------|--------|--------|
| CONTRACTUAL | 12,000 | 8,000 | 8,000 | 8,000 | 8,000 |
| TOTAL EXPENSE | 12,000 | 8,000 | 8,000 | 8,000 | 8,000 |
| DEPARTMENTAL INCOME | -1,000 | -500 | -200 | -200 | -200 |
| STATE AID | -5,500 | -3,750 | -3,900 | -3,900 | -3,900 |
| TOTAL REVENUE | -6,500 | -4,250 | -4,100 | -4,100 | -4,100 |
| Total County Cost | 5,500 | 3,750 | 3,900 | 3,900 | 3,900 |

Note: 2002-2006 are adopted budgets

Mandated Payments are payments the County it is required to make according to state or federal law, or as a result of court decisions.

Mandated Responsibilities are services the County is required to provide, including administration of mandated payments.

1012 EARLY INTERVENTION (0-2) - MANDATED PAYMENTS

This mandated Health Department program serves children with special needs, age 0-2, who are referred for evaluations and meet eligibility criteria. The goal is to prepare children for entry in the educational system and to prepare families for their ongoing care responsibilities. Services include speech, physical and occupational therapies, special education, social work, nursing, transportation, respite, psychologist, nutritionist, evaluation services, adaptive equipment, and assistive technology. Funds are paid to a variety of individuals and organizations providing the services.

| | 2002 | 2003 | 2004 | 2005 | 2006 |
|--------------------------|----------|----------|-----------|-----------|-----------|
| CONTRACTUAL | 700,000 | 875,500 | 1,250,000 | 1,250,000 | 1,250,000 |
| TOTAL EXPENSE | 700,000 | 875,500 | 1,250,000 | 1,250,000 | 1,250,000 |
| DEPARTMENTAL INCOME | -231,000 | -400,000 | -525,000 | -525,000 | -550,000 |
| FEDERAL AID | -10,000 | -12,000 | -16,000 | -16,000 | -16,000 |
| STATE AID | -234,000 | -237,750 | -362,500 | -362,500 | -350,000 |
| TOTAL REVENUE | -475,000 | -649,750 | -903,500 | -903,500 | -916,000 |
| Total County Cost | 225,000 | 225,750 | 346,500 | 346,500 | 334,000 |

1100 ENVIRONMENTAL HEALTH - MANDATED RESPONSIBILITY

The goals of the Health Department's Environmental Health Division are to fulfill the community need for; safe and plentiful drinking water; safe food served at public establishments; safely designed and operated public swimming pools, beaches, children's camps, hotels/motels, and residential developments; neighborhoods protected from disease and nuisances of untreated and exposed sewage; protection from rabies deaths and chemical exposures; investigation of childhood lead poisoning, sales of tobacco to minors and smoking complaints, preparation and response to public health emergencies and nuisances; and education about these and more environmental health issues.

| | 2002 | 2003 | 2004 | 2005 | 2006 |
|--------------------------|-----------|----------|-----------|-----------|-----------|
| CONTRACTUAL | 116,938 | 96,231 | 91,956 | 103,662 | 97,139 |
| EMPLOYEE BENEFITS | 177,771 | 192,298 | 278,373 | 283,512 | 285,162 |
| EQUIPMENT | 56,580 | 7,425 | 5,425 | 50,850 | 52,170 |
| PERSONAL SERVICES | 683,736 | 712,213 | 713,776 | 726,953 | 731,184 |
| ROLLOVER | -28,929 | -31,722 | 0 | 0 | 0 |
| SUPPLIES | 12,500 | 11,550 | 9,870 | 11,370 | 12,100 |
| TOTAL EXPENSE | 1,018,596 | 987,995 | 1,099,400 | 1,176,347 | 1,177,755 |
| DEPARTMENTAL INCOME | -147,115 | -150,580 | -238,760 | -255,605 | -264,430 |
| FEDERAL AID | 0 | 0 | 0 | -4,498 | -174,011 |
| FINES & FORFEITURES | -6,000 | -10,000 | -10,000 | -8,300 | -8,000 |
| MISCELL LOCAL SOURCES | -3,500 | -2,500 | -2,801 | -2,095 | -2,400 |
| STATE AID | -215,999 | -203,780 | -201,435 | -202,035 | -25,800 |
| TOTAL REVENUE | -372,614 | -366,860 | -452,996 | -472,533 | -474,641 |
| Total County Cost | 645,982 | 621,135 | 646,404 | 703,814 | 703,114 |

Note: 2002-2006 are adopted budgets

Mandated Payments are payments the County it is required to make according to state or federal law, or as a result of court decisions. Mandated Responsibilities are services the County is required to provide, including administration of mandated payments.

1200 OCCUPATIONAL HEALTH AND SAFETY - LOCALLY CONTROLLED SPENDING

The Health Department's Occupational Health and Safety program is a comprehensive health and safety program, to include supervision of County departmental safety training activities and conducting training on specific safety concerns or hazards; ensure that the requirements of local, state, and federal mandates and guidelines are met for the protection of employees, clients and the public when planning, implementing and coordinating all safety efforts. The program also provides ergonomic assessments and assistance to County departments, and hearing tests for County and other municipal Public Works departments.

| | 2002 | 2003 | 2004 | 2005 | 2006 |
|-----------------------|---------|---------|---------|---------|---------|
| CONTRACTUAL | 11,235 | 9,269 | 6,079 | 7,351 | 5,651 |
| EMPLOYEE BENEFITS | 11,834 | 12,796 | 19,098 | 19,098 | 17,430 |
| EQUIPMENT | 0 | 0 | 0 | 0 | 1,200 |
| PERSONAL SERVICES | 45,515 | 47,393 | 48,970 | 48,970 | 44,692 |
| SUPPLIES | 3,950 | 2,664 | 1,100 | 850 | 900 |
| TOTAL EXPENSE | 72,534 | 72,122 | 75,247 | 76,269 | 69,873 |
| MISCELL LOCAL SOURCES | -54,324 | -54,324 | -58,402 | -59,118 | -54,140 |
| STATE AID | -18,210 | -17,798 | -16,845 | -17,151 | -15,733 |
| TOTAL REVENUE | -72,534 | -72,122 | -75,247 | -76,269 | -69,873 |
| Total County Cost | | 0 | 0 | 0 | 0 |

1300 MEDICAL EXAMINER - MANDATED PAYMENTS

This program provides forensic medical services to determine cause of death. Services include autopsies, laboratory, and radiology. In addition, this program covers the cost of transportation from the scene to the morgue and authorized autopsy facilities.

| | 2002 | 2003 | 2004 | 2005 | 2006 |
|-------------------|---------|---------|---------|---------|---------|
| CONTRACTUAL | 42,800 | 66,275 | 70,500 | 73,100 | 67,500 |
| TOTAL EXPENSE | 42,800 | 66,275 | 70,500 | 73,100 | 67,500 |
| STATE AID | -12,840 | -19,883 | -21,150 | -21,930 | -20,250 |
| TOTAL REVENUE | -12,840 | -19,883 | -21,150 | -21,930 | -20,250 |
| Total County Cost | 29,960 | 46,392 | 49,350 | 51,170 | 47,250 |

1302 VITAL RECORDS AND MEDICAL EXAMINER - LOCALLY CONTROLLED SPENDING

This Health Department program provides timely copies of birth and death certificates. All requests for records of this nature would be forwarded to Albany if this local office were not in existence. The department is also able to use the statistical data for planning interventions and assessing a variety of health indicators.

The Medical Examiner oversees the process of forensic medical services to determine cause of death through appropriate investigation and certification by a forensic pathologist. In addition, the Medical Examiner may provide epidemiological data and community education as required, including advocating for changes as needed (e.g. suicide prevention education, improvement of traffic patterns at a hazardous intersection).

| | 2002 | 2003 | 2004 | 2005 | 2006 |
|---------------------|---------|---------|---------|---------|---------|
| CONTRACTUAL | 39,324 | 37,753 | 34,245 | 36,179 | 36,934 |
| EMPLOYEE BENEFITS | 14,493 | 11,157 | 17,932 | 18,475 | 18,611 |
| PERSONAL SERVICES | 56,781 | 41,324 | 45,980 | 47,373 | 47,721 |
| ROLLOVER | 0 | -6,167 | 0 | 0 | 0 |
| SUPPLIES | 2,125 | 1,200 | 700 | 950 | 1,500 |
| TOTAL EXPENSE | 112,723 | 85,267 | 98,857 | 102,977 | 104,766 |
| DEPARTMENTAL INCOME | -50,000 | -52,000 | -79,000 | -79,000 | -79,000 |
| STATE AID | -18,623 | -12,836 | -12,839 | -13,028 | -13,299 |
| TOTAL REVENUE | -68,623 | -64,836 | -91,839 | -92,028 | -92,299 |
| Total County Cost | 44,100 | 20,431 | 7,018 | 10,949 | 12,467 |

Note: 2002-2006 are adopted budgets

Mandated Payments are payments the County it is required to make according to state or federal law, or as a result of court decisions.

Mandated Responsibilities are services the County is required to provide, including administration of mandated payments.

1305 WOMENS, INFANTS, CHILDREN - LOCALLY CONTROLLED SPENDING

The Special Supplemental Nutrition Program for Women, Infants & Children (WIC) is a federally-funded program sponsored by the Health Department. The nutritional status of families with limited resources is improved by providing nutritious foods and basic nutrition education to women and their children under age five. Pregnant and breastfeeding women are counseled on ways to improve their dietary intake, and to avoid smoking, drugs and alcohol, thus improving their chances for a healthy baby, and reducing Medicaid costs for the care of sick or low-birth-weight infants.

| | 2002 | 2003 | 2004 | 2005 | 2006 |
|-------------------|----------|----------|----------|----------|----------|
| CONTRACTUAL | 30,391 | 30,182 | 33,668 | 43,775 | 51,301 |
| EMPLOYEE BENEFITS | 55,732 | 61,251 | 88,663 | 82,229 | 77,617 |
| EQUIPMENT | 700 | 600 | 500 | 500 | 300 |
| PERSONAL SERVICES | 214,352 | 226,854 | 227,340 | 210,843 | 199,017 |
| SUPPLIES | 5,277 | 4,644 | 6,000 | 5,712 | 5,609 |
| TOTAL EXPENSE | 306,452 | 323,531 | 356,171 | 343,059 | 333,844 |
| FEDERAL AID | -306,452 | -323,531 | -356,171 | -343,059 | -333,844 |
| Total County Cost | 0 | 0 | 0 | 0 | 0 |

1400 COMMUNITY HEALTH SERVICES - LOCALLY CONTROLLED SPENDING

The Community Health Services Division of the Health Department consists of the following programs: Health Promotion, Maternal/Child Services, Medicaid Obstetric & Maternal Services (MOMS), HIV Anonymous Counseling and Testing, Communicable Disease case investigation and follow up, childhood and adult immunization services, and a Certified Home Health Care Agency (CHHA). Programs meet the public need for professional and supportive home visits for medical conditions; enhancement and support of existing obstetrical services for families; cancer, diabetes and heart disease prevention; and tobacco control education and health promotion. The division maintains data on local health services and population health that help to set local health priorities.

| | 2002 | 2003 | 2004 | 2005 | 2006 |
|--------------------------|------------|------------|------------|------------|------------|
| CONTRACTUAL | 780,126 | 730,682 | 684,707 | 719,802 | 736,695 |
| EMPLOYEE BENEFITS | 368,835 | 371,591 | 498,072 | 510,245 | 553,733 |
| EQUIPMENT | 66,170 | 8,943 | 200 | 32,620 | 50,053 |
| PERSONAL SERVICES | 1,418,597 | 1,376,264 | 1,277,108 | 1,308,322 | 1,419,828 |
| ROLLOVER | -33,706 | -102,636 | 0 | 0 | 0 |
| SUPPLIES | 116,750 | 137,794 | 113,514 | 170,886 | 202,148 |
| TOTAL EXPENSE | 2,716,772 | 2,522,638 | 2,573,601 | 2,741,875 | 2,962,457 |
| DEPARTMENTAL INCOME | -1,733,280 | -1,533,775 | -1,389,578 | -1,472,699 | -1,519,861 |
| FEDERAL AID | -69,589 | -105,783 | -71,444 | -105,103 | -66,944 |
| STATE AID | -125,825 | -104,392 | -125,733 | -90,833 | -136,828 |
| TOTAL REVENUE | -1,928,694 | -1,743,950 | -1,586,755 | -1,668,635 | -1,723,633 |
| Total County Cost | 788,078 | 778,688 | 986,846 | 1,073,240 | 1,238,824 |

Note: 2002-2006 are adopted budgets

Mandated Payments are payments the County it is required to make according to state or federal law, or as a result of court decisions. Mandated Responsibilities are services the County is required to provide, including administration of mandated payments.

1405 PLANNING AND COORDINATION HEALTH - MANDATED RESPONSIBILITY

This program provides resources and oversight to the Public Health Department for efficient and optimal functioning of each division and program, according to state and federal rules and regulations. The mission of the program is to promote, protect, preserve and improve the health of the people of Tompkins County consistent with public health law. Center for Disease Control (CDC) funds for Bioterrorism Preparedness are managed in this program.

| | 2002 | 2003 | 2004 | 2005 | 2006 |
|---------------------|---------|---------|----------|----------|----------|
| CONTRACTUAL | 136,957 | 199,681 | 190,248 | 182,028 | 156,009 |
| EMPLOYEE BENEFITS | 80,604 | 90,058 | 134,164 | 146,205 | 150,351 |
| EQUIPMENT | 2,960 | 6,000 | 0 | 7,586 | 1,318 |
| PERSONAL SERVICES | 310,015 | 333,549 | 344,008 | 374,884 | 385,515 |
| ROLLOVER | 0 | -32,312 | 0 | 0 | 0 |
| SUPPLIES | 7,700 | 9,300 | 8,700 | 10,900 | 12,250 |
| TOTAL EXPENSE | 538,236 | 606,276 | 677,120 | 721,603 | 705,443 |
| DEPARTMENTAL INCOME | -200 | -200 | -100 | -100 | -100 |
| FEDERAL AID | 0 | -86,703 | -111,501 | -145,610 | -129,556 |
| STATE AID | -448 | 0 | 0 | 0 | 0 |
| TOTAL REVENUE | -648 | -86,903 | -111,601 | -145,710 | -129,656 |
| Total County Cost | 537,588 | 519,373 | 565,519 | 575,893 | 575,787 |

1406 PUBLIC HEALTH STATE AID - LOCALLY CONTROLLED SPENDING

This program reflects the Public Health Work State Aid for the Department. State Aid is calculated based on approved activities in our Municipal Health Services Plan and based on our State Aid Application.

| | 2002 | 2003 | 2004 | 2005 | 2006 |
|-------------------------|-----------|------------|-----------|------------|------------|
| STATE AID | -998,852 | -1,027,887 | -957,022 | -1,044,027 | -1,088,729 |
| TOTAL REVENUE | -998,852 | -1,027,887 | -957,022 | -1,044,027 | -1,088,729 |
| Total County Cost | -998,852 | -1,027,887 | -957,022 | -1,044,027 | -1,088,729 |
| Total Health Department | 2.725.459 | 2,559,019 | 2,971,971 | 3.171.031 | 3,342,174 |

Mental Health Department

201 E Green Street Ithaca, NY,14850

Robert De Luca, Commissioner

Phone: 274-6300

Email: rdeluca@tompkins-co.org

The Tompkins County Mental Health Department provides assessment, counseling, individual and group therapies, medication management, treatment, case management and crisis services to adults, children, and families with mental health challenges. All Tompkins County residents can receive these services regardless of ability to pay, based on a sliding fee scale. The department also provides court-ordered evaluations for family court; services to drug courts; and evaluates, provides or monitors mental health services for jail inmates. To provide these services it utilizes psychiatrists (MDs), psychiatric social workers, nurse practitioners, nurses, and other service providers. The Mental Health Department also sets policy for a comprehensive system of community-based preventative, rehabilitative, and treatment services for individuals and families affected by mental illness, chemical use disorders, and mental retardation/developmental disabilities. To accomplish this, the department administers state aid to mental health professionals and not-for-profit agencies with whom it contracts to provide a full array of additional mental health programs including advocacy, education, respite, 24-hour crisis counseling, outreach, referral, training, case management, employment, housing, alcohol and substance abuse services, and homeless services. In addition, the department contracts for a full range of services to individuals affected by mental retardation/developmental disabilities. These services include recreation mainstreaming, employment, speech therapy, occupational therapy, physical therapy, and counseling.

0700 MENTAL HEALTH PLANNING AND COORDINATION - LOCALLY CONTROLLED SPENDING

This program of the Mental Health Department is responsible for planning, developing, monitoring, improving and expanding all community-based preventative, rehabilitative and treatment services to persons with mental illness, mental retardation/developmental disabilities and alcohol/substance abuse or dependence. This program makes policy for such services and passes through state aid to private not-for-profit agencies, which provide some of these services.

| | 2002 | 2003 | 2004 | 2005 | 2006 |
|-------------------|----------|----------|----------|----------|----------|
| CONTRACTUAL | -573,392 | -648,210 | -743,104 | -772,707 | -680,355 |
| EMPLOYEE BENEFITS | 177,591 | 207,496 | 313,752 | 325,136 | 320,329 |
| EQUIPMENT | 7,910 | 710 | 710 | 20,000 | 23,800 |
| PERSONAL SERVICES | 683,042 | 768,505 | 804,493 | 814,535 | 821,356 |
| SUPPLIES | 11,275 | 11,275 | 11,275 | 10,300 | 10,500 |
| TOTAL EXPENSE | 306,426 | 339,776 | 387,126 | 397,264 | 495,630 |
| FEDERAL AID | 0 | -75,000 | -168,188 | -168,188 | -218,050 |
| STATE AID | -219,366 | -264,776 | -218,938 | -170,164 | -190,267 |
| TOTAL REVENUE | -219,366 | -339,776 | -387,126 | -338,352 | -408,317 |
| Total County Cost | 87,060 | 0 | 0 | 58,912 | 87,313 |

Note: 2002-2006 are adopted budgets

Mandated Payments are payments the County it is required to make according to state or federal law, or as a result of court decisions.

Mandated Responsibilities are services the County is required to provide, including administration of mandated payments.

Locally Controlled Spending are costs of operating County government and maintaining non-mandated programs that the Legislature has approved.

0706 MENTAL HEALTH AGENCIES - LOCALLY CONTROLLED SPENDING

The Mental Health Department contracts for mental health services with the following not-for-profit community agencies:

- Family and Children's Services to provide emergency outreach services to children and adolescents, specialized mental health services to children from 0-5 and their families, and respite and supportive counseling for older adults affected by mental illness and their families.
- The Mental Health Association to provide advocacy, support groups, peer services, respite services to children and families, education, information and referral concerning mental health issues and services to adults and families.
- Unity House to provide support services to persons with mental illness who are served in a community adult residence.
- Suicide Prevention to provide a 24-hour hotline for individuals in crisis, educational programs regarding stress, trauma and suicide prevention, and post-vention services for individuals and groups affected by traumatic events.
- The Tompkins County Chapter of the American Red Cross operates a homeless shelter. County funding provides additional short-term case management for individuals who come to the shelter and who may have mental health problems. These individuals frequently have multiple problems, and this service works cooperatively with other services and mental health providers as well as managing the immediate crisis needs associated with homelessness.
- Lakeview Mental Health Services to provide direct rent subsidies and support services for persons affected by serious and persistent mental illness.
- Catholic Charities to provide a parent advocate to assist parents of children affected by serious emotional disturbance.

| | 2002 | 2003 | 2004 | 2005 | 2006 |
|-----------------------|----------|-----------|------------|----------|----------|
| CONTRACTUAL | 930,790 | 1,019,885 | 1,033,472 | 997,900 | 986,249 |
| TOTAL EXPENSE | 930,790 | 1,019,885 | 1,033,472 | 997,900 | 986,249 |
| FEDERAL AID | -35,526 | -35,526 | -36,680 | -36,680 | -36,592 |
| MISCELL LOCAL SOURCES | -54,423 | -54,423 | -60,181 | -60,181 | -70,200 |
| STATE AID | -817,205 | -906,300 | -916,341 | -880,769 | -859,187 |
| TOTAL REVENUE | -907,154 | -996,249 | -1,013,202 | -977,630 | -965,979 |
| Total County Cost | 23,636 | 23,636 | 20,270 | 20,270 | 20,270 |

0716 DEVEL, DISABIL, AGENCIES - LOCALLY CONTROLLED SPENDING

The Mental Health Department contracts with the following agencies for provision of services to individuals affected by mental retardation and/or developmental disabilities:

- Challenge Industries provides support and training to individuals affected by severe mental illness to identify and achieve employment related goals. The range of services offered are: career exploration, values clarification, skill and interest identification, exposure to work settings, pre-employment skill building, resume development, interviewing skills, community employer networking, work try-outs, job placement, volunteer placement, on- and off-work site support, benefits advisement, and referrals to other employment related services.
- The Ithaca Youth Bureau operates the recreation mainstreaming services that provide programming for youth and adults with developmental disabilities. Activities include highly structured day camp opportunities, mainstream camp opportunities, mainstream fitness activities for adults, and choral and dance opportunities for youth and adults.
- The Franziska Racker Centers provide a wide range of services to children and adults who face the challenges of mental retardation and developmental disabilities as well as mental illness. This funding provides a variety of clinical and rehabilitative services as well as specialized housing services for persons affected by mental retardation and developmental disabilities.

| | 2002 | 2003 | 2004 | 2005 | 2006 |
|--------------------|-----------|-----------|-----------|-----------|-----------|
| CONTRACTUAL | 1,089,347 | 1,151,416 | 1,103,411 | 1,103,411 | 1,079,348 |
| TOTAL EXPENSE | 1,089,347 | 1,151,416 | 1,103,411 | 1,103,411 | 1,079,348 |
| NON PROPERTY TAXES | 0 | 0 | 0 | -78,673 | -78,673 |
| STATE AID | -820,570 | -882,639 | -904,634 | -904,634 | -880,571 |
| TOTAL REVENUE | -820,570 | -882,639 | -904,634 | -983,307 | -959,244 |
| Total County Cost | 268,777 | 268,777 | 198,777 | 120,104 | 120,104 |

0726 ALC/SUBSTANCE AGENCIES - LOCALLY CONTROLLED SPENDING

The Mental Health Department contracts for alcohol/subtance abuse/dependence and prevention services with the following not-for-profit community agencies:

- The Alcohol and Drug Council provides a range of alcohol/substance abuse/dependency services including outpatient alcoholism and substance abuse services, some psychiatry services for individuals with mental health and chemical addictions and prevention education programs for the community at large.
- -The Board of Cooperative Educational Services (BOCES) provides school-based prevention and education programs dealing with the use, effects and risks associated with alcohol and other drug use and abuse. This program serves children and adolescents within various Tompkins County school districts.
- Cayuga Addiction Recovery Services provides a range of alcohol/substance abuse/dependency services. Services provided include outpatient alcoholism and substance abuse services, long term residential treatment services and a supportive apartment program.

| | 2002 | 2003 | 2004 | 2005 | 2006 |
|--------------------------|------------|------------|------------|------------|------------|
| CONTRACTUAL | 1,684,045 | 1,316,259 | 1,316,259 | 1,339,360 | 1,258,042 |
| TOTAL EXPENSE | 1,684,045 | 1,316,259 | 1,316,259 | 1,339,360 | 1,258,042 |
| STATE AID | -1,657,265 | -1,258,479 | -1,258,479 | -1,281,580 | -1,200,262 |
| TOTAL REVENUE | -1,657,265 | -1,258,479 | -1,258,479 | -1,281,580 | -1,200,262 |
| Total County Cost | 26,780 | 57,780 | 57,780 | 57,780 | 57,780 |

Note: 2002-2006 are adopted budgets

Mandated Payments are payments the County it is required to make according to state or federal law, or as a result of court decisions.

Mandated Responsibilities are services the County is required to provide, including administration of mandated payments.

0736 CLINIC SERVICES - LOCALLY CONTROLLED SPENDING

The Mental Health Clinic provides a wide variety of mental health services for the citizens of Tompkins County. These services include: individual and group therapy, medication management, psychiatric evaluations, psychological testing, emergency outreach, forensic services. It is highly integrated with various levels of case management and day treatment services that are also County-operated and in the same facility. This program provides services to people of all ages, from children to older adults, affected by a wide range of mental health challenges. It is the primary provider of clinical services to families and individuals affected by serious mental illness in Tompkins County.

| | 2002 | 2003 | 2004 | 2005 | 2006 |
|---------------------|------------|------------|------------|------------|------------|
| CONTRACTUAL | 569,781 | 471,418 | 625,538 | 681,466 | 648,091 |
| EMPLOYEE BENEFITS | 467,067 | 499,565 | 856,672 | 885,905 | 848,457 |
| EQUIPMENT | 0 | 0 | 0 | 0 | 1,614 |
| PERSONAL SERVICES | 1,796,411 | 1,850,240 | 2,196,593 | 2,180,694 | 2,175,530 |
| SUPPLIES | 17,897 | 17,897 | 21,197 | 21,062 | 52,505 |
| TOTAL EXPENSE | 2,851,156 | 2,839,120 | 3,700,000 | 3,769,127 | 3,726,197 |
| DEPARTMENTAL INCOME | -1,849,715 | -2,227,268 | -2,759,250 | -2,765,837 | -2,612,984 |
| FEDERAL AID | -75,000 | 0 | -4,421 | -4,421 | 0 |
| STATE AID | -503,914 | -281,723 | -500,496 | -398,457 | -499,035 |
| TOTAL REVENUE | -2,428,629 | -2,508,991 | -3,264,167 | -3,168,715 | -3,112,019 |
| Total County Cost | 422,527 | 330,129 | 435,833 | 600,412 | 614,178 |

0746 CONTINUING DAY TREATMENT - LOCALLY CONTROLLED SPENDING

The Skylight Club is a Mental Health Department day treatment program that provides a comprehensive array of services to address the needs of adults who have severe and persistent mental illness. This program helps them to improve, restore and sustain clients' functioning so that they can live productively in the community. It also addresses the needs of their families and support systems, helping them to manage more effectively the short- and long-term effects of their family member's mental illness. Individuals can participate up to five hours a day, five days a week.

| | 2002 | 2003 | 2004 | 2005 | 2006 |
|--------------------------|----------|----------|----------|----------|----------|
| CONTRACTUAL | 211,512 | 112,921 | 125,969 | 132.145 | 119,117 |
| EMPLOYEE BENEFITS | 0 | 116,048 | 137,350 | 138,783 | 142,031 |
| EQUIPMENT | 5,100 | 5,052 | 5,052 | . 0 | 1,000 |
| PERSONAL SERVICES | 382,570 | 429,808 | 352,178 | 352,289 | 364,183 |
| SUPPLIES | 8,400 | 8,400 | 8,400 | 8,650 | 6,750 |
| TOTAL EXPENSE | 607,582 | 672,229 | 628,949 | 631,867 | 633,081 |
| DEPARTMENTAL INCOME | -548,485 | -613,579 | -570,000 | -631,867 | -630,917 |
| STATE AID | -59,097 | -58,650 | -58,949 | 0 | 0 |
| TOTAL REVENUE | -607,582 | -672,229 | -628,949 | -631,867 | -630,917 |
| Total County Cost | | | 0 | | 2.164 |

Note: 2002-2006 are adopted budgets

Mandated Payments are payments the County it is required to make according to state or federal law, or as a result of court decisions. Mandated Responsibilities are services the County is required to provide, including administration of mandated payments.

0756 CASE MANAGEMENT - LOCALLY CONTROLLED SPENDING

The Mental Health Department's Community Support Services (CSS) program provides comprehensive case management services to persons with significant mental health problems. Two levels of service are provided: Supported Case Management and Intensive Case Management. Direct services include financial management, assistance with finding and maintaining housing, nutrition, referrals to and coordination of medical and other mental health services, protection, advocacy, supportive counseling, and any other supportive services that assist clients in maintaining a higher quality of life in the community and foster the ability to live as independently as possible. This program provides services to adults (18+) including persons with multiple disabilities such as mental illness and chemical addictions and/or mental retardation. Issues such as homelessness, repeat hospitalizations, and legal difficulties are common problems. Virtually all clients are affected by a serious and persistent mental illness.

| | 2002 | 2003 | 2004 | 2005 | 2006 |
|--------------------------|------------|------------|----------|----------|----------|
| CONTRACTUAL | 330,318 | 374,685 | 331,346 | 350,412 | 337,253 |
| EMPLOYEE BENEFITS | 170,708 | 174,190 | 164,804 | 164,854 | 164,757 |
| EQUIPMENT | 17,280 | 0 | 0 | 0 | 1,000 |
| PERSONAL SERVICES | 656,549 | 645,151 | 422,573 | 422,452 | 422,452 |
| SUPPLIES | 5,200 | 5,200 | 1,900 | 3,100 | 3,100 |
| TOTAL EXPENSE | 1,180,055 | 1,199,226 | 920,623 | 940,818 | 928,562 |
| DEPARTMENTAL INCOME | -591,857 | -674,537 | -531,561 | -535,205 | -566,530 |
| STATE AID | -588,198 | -524,689 | -389,062 | -405,613 | -362,032 |
| TOTAL REVENUE | -1,180,055 | -1,199,226 | -920,623 | -940,818 | -928,562 |
| Total County Cost | 0 | | 0 | 0 | 0 |

0815 PSYCHIATRIC EXPENSE - MANDATED PAYMENTS

This budget item provides mandated county payment for the cost of hospitalizing persons considered to be incompetent to stand trial, and of Tompkins County jail inmates.

| | 2002 | 2003 | 2004 | 2005 | 2006 |
|--------------------------------|--|---------|---------|---------|---------|
| CONTRACTUAL | 85,000 | 85,000 | 85,000 | 85,000 | 85,000 |
| TOTAL EXPENSE | 85,000 | 85,000 | 85,000 | 85,000 | 85,000 |
| Total County Cost | 85,000 | 85,000 | 85,000 | 85,000 | 85,000 |
| Total Mental Health Department | <u>=====================================</u> | 765,322 | 797,660 | 942,478 | 986,809 |

Office for the Aging

320 North Tioga Street Ithaca, NY,14850

Irene Stein, Director

Phone: 274-5485

Email: istein@tompkins-co.org

--Acting Director Lisa Holmes-- The mission of the Tompkins County Office for the Aging (COFA) is to assist the senior population of Tompkins County to remain independent in their homes as long as possible and appropriate, and with a decent quality of life. COFA seeks to make life better for older people, and with the help of its advisory committee, to keep seniors informed about events and issues that affect their lives. Through close cooperation with other community organizations, COFA strives for a network of services that promotes independent living for all seniors. Services are offered directly through the Office for the Aging and through subcontracts with community agencies. The needs of minorities, low income persons, frail elderly, and those who living alone are of special concern. COFA receives funding from the Federal government through the Older American's Act, the New York State Office for the Aging, Tompkins County, fees, and charitable contributions.

2200 SUPPORTIVE SERVICES - LOCALLY CONTROLLED SPENDING

This program includes information and referral, legal assistance, services and benefits counseling advocacy, public information, caregiver counseling and Alzheimer's support, home repairs, outreach, food shopping, and employment. This network of services helps seniors maintain independent living with dignity. The program includes the administrative and clerical support for all office programs.

| | 2002 | 2003 | 2004 | 2005 | 2006 |
|--------------------------|----------|----------|----------|----------|----------|
| CONTRACTUAL | 103,363 | 103,351 | 103,690 | 98,037 | 141,880 |
| EMPLOYEE BENEFITS | 79,554 | 80,138 | 118,848 | 118,238 | 125,868 |
| EQUIPMENT | 1,185 | 0 | 3,120 | 7,133 | 1,500 |
| PERSONAL SERVICES | 322,456 | 310,297 | 320,669 | 319,111 | 338,673 |
| ROLLOVER | 0 | -34,912 | -3,120 | 0 | 0 |
| SUPPLIES | 6,569 | 5,090 | 5,551 | 5,007 | 5,451 |
| TOTAL EXPENSE | 513,127 | 463,964 | 548,758 | 547,526 | 613,372 |
| DEPARTMENTAL INCOME | -10,750 | -10,750 | -15,063 | -12,363 | -12,363 |
| FEDERAL AID | -149,855 | -166,729 | -165,441 | -165,121 | -183,778 |
| MISCELL LOCAL SOURCES | -18,645 | -18,645 | -23,234 | -17,359 | -17,359 |
| STATE AID | -96,397 | -100,295 | -100,495 | -100,068 | -152,191 |
| TOTAL REVENUE | -275,647 | -296,419 | -304,233 | -294,911 | -365,691 |
| Total County Cost | 237,480 | 167,545 | 244,525 | 252,615 | 247,681 |

Note: 2002-2006 are adopted budgets

Mandated Payments are payments the County it is required to make according to state or federal law, or as a result of court decisions.

Mandated Responsibilities are services the County is required to provide, including administration of mandated payments.

2205 FOOD (INDEP. LIVING) - LOCALLY CONTROLLED SPENDING

This program provides funding for Foodnet, Inc., which provides daily meals that are delivered five days a week to the homes of frail, disabled and sick persons unable to prepare or have others prepare their daily main meals. Meals are also provided in five congregate sites to promote health and relief from isolation. Nutrition counseling and education are also provided.

| | 2002 | 2003 | 2004 | 2005 | 2006 |
|-------------------|----------|----------|----------|----------|----------|
| CONTRACTUAL | 564,177 | 534,473 | 527,531 | 527,531 | 614,346 |
| EMPLOYEE BENEFITS | 2,846 | 3,036 | 4,516 | 4,516 | 4,516 |
| PERSONAL SERVICES | 10,947 | 11,243 | 11,579 | 11,579 | 11,579 |
| ROLLOVER | 0 | -9,819 | 0 | 0 | -22,000 |
| SUPPLIES | 60 | 0 | 0 | 0 | 0 |
| TOTAL EXPENSE | 578,030 | 538,933 | 543,626 | 543,626 | 608,441 |
| FEDERAL AID | -188,497 | -196,940 | -205,606 | -205,159 | -229,778 |
| STATE AID | -129,268 | -128,913 | -128,886 | -128,886 | -136,390 |
| TOTAL REVENUE | -317,765 | -325,853 | -334,492 | -334,045 | -366,168 |
| Total County Cost | 260,265 | 213,080 | 209,134 | 209,581 | 242,273 |

2210 EXPANDED IN-HOME SERVICES - LOCALLY CONTROLLED SPENDING

The Expanded In-Home Services for the Elderly Program (EISEP) is an Office for the Aging program that provides case management, personal care and housekeeping/chore services with a goal of maintaining disabled seniors in their homes as long a possible. Clients must be above the Medicaid-eligible income level and share costs according to an income-based sliding scale. These clients are almost always nursing-home eligible and this program saves the county Medicaid dollars that would be incurred in hursing home placements.

| | 2002 | 2003 | 2004 | 2005 | 2006 |
|-----------------------|----------|----------|----------|----------|----------|
| CONTRACTUAL | 292,059 | 297,810 | 297,710 | 303,210 | 382,616 |
| EMPLOYEE BENEFITS | 3,217 | 2,821 | 4,291 | 4,291 | 7,134 |
| PERSONAL SERVICES | 12,373 | 10,448 | 11,003 | 11,003 | 18,292 |
| ROLLOVER | 0 | -9,819 | -32,091 | -30,595 | 0 |
| SUPPLIES | 100 | 50 | 50 | 50 | 50 |
| TOTAL EXPENSE | 307,749 | 301,310 | 280,963 | 287,959 | 408,092 |
| FEDERAL AID | | | | | -47,966 |
| MISCELL LOCAL SOURCES | -1,500 | -1,500 | -1,500 | -1,500 | -1,500 |
| STATE AID | -100,071 | -101,444 | -101,444 | -101,444 | -137,562 |
| TOTAL REVENUE | -101,571 | -102,944 | -102,944 | -102,944 | -187,028 |
| Total County Cost | 206,178 | 198,366 | 178,019 | 185,015 | 221,064 |

Note: 2002-2006 are adopted budgets

Mandated Payments are payments the County it is required to make according to state or federal law, or as a result of court decisions.

Mandated Responsibilities are services the County is required to provide, including administration of mandated payments.

2215 PERSONAL EMERGENCY RESPONSE - LOCALLY CONTROLLED SPENDING

Medical alert equipment is provided to seniors in danger of falling or unconsciousness to summon assistance. This service helps seniors remain in independent living as long as possible. Clients pay fees on an income-based sliding scale.

| | 2002 | 2003 | 2004 | 2005 | 2006 |
|----------------------------|---------|---------|---------|---------|---------|
| CONTRACTUAL | 5,087 | 5,794 | 5,042 | 5,336 | 7,336 |
| EMPLOYEE BENEFITS | 3,915 | 6,362 | 10,231 | 11,353 | 11,353 |
| EQUIPMENT | 2,370 | 0 | 0 | 0 | 0 |
| PERSONAL SERVICES | 15,059 | 23,564 | 26,233 | 29,111 | 29,111 |
| SUPPLIES | 1,330 | 1,530 | 500 | 900 | 900 |
| TOTAL EXPENSE | 27,761 | 37,250 | 42,006 | 46,700 | 48,700 |
| DEPARTMENTAL INCOME | -32,000 | -37,107 | -40,000 | -46,000 | -48,000 |
| MISCELL LOCAL SOURCES | -600 | -600 | -600 | -700 | -700 |
| Total County Cost | -4,839 | -457 | 1,406 | 0 | 0 |
| Total Office for the Aging | 699,084 | 578,534 | 633,084 | 647,211 | 711,018 |

Recreation Partnership- Youth Services Department

320 W. State Street Ithaca, NY,14850 Phone: 274-5310

Nancy Zahler, Director Email: nzahler@tompkins-co.org

The Intermunicipal Recreation Partnership is comprised of ten municipalities and Tompkins County, making 90% of the County's youth eligible to participate in a wide array of affordable recreation programs. It is one of the largest and most successful collaborations of its kind in the country. The Recreation Partnership jointly plans, funds, and oversees a set of 20+ programs with a total registration of 5,875 by over 3,300 different youth from all municipalities in 2004. It provides the primary source of public recreation programs for some municipalities and unique offerings that complement the recreation programs of other communities. The inter-municipal agreement establishing the Partnership calls for the County Youth Services Department to provide support to the Partnership Board, collect municipal contributions, and manage contracts with the Ithaca Youth Bureau and other providers on behalf of the Recreation Partnership. From its inception, the County has been a key financial partner making it possible for other municipal partners to participate. In 2002, the County agreed to contribute 25% of the total municipal cost not covered by fees or other revenue.

2401 RECREATION PARTNERSHIP - LOCALLY CONTROLLED SPENDING

| | 2002 | 2003 | 2004 | 2005 | 2006 |
|-------------------------------------|----------|----------|----------|----------|----------|
| CONTRACTUAL | 190,552 | 190,552 | 181,024 | 190,552 | 210,728 |
| EMPLOYEE BENEFITS | 2,447 | 2,649 | 0 | . 0 | 0 |
| PERSONAL SERVICES | 9,410 | 9,810 | 0 | 0 | 0 |
| TOTAL EXPENSE | 202,409 | 203,011 | 181,024 | 190,552 | 210,728 |
| MISCELL LOCAL SOURCES | -142,914 | -142,914 | -142,914 | -152,442 | -158,046 |
| TOTAL REVENUE | -142,914 | -142,914 | -142,914 | -152,442 | -158,046 |
| Total County Cost | 59,495 | 60,097 | 38,110 | 38,110 | 52,682 |
| Total Recreation Partnership- Youth | 59,495 | 60,097 | 38,110 | <u> </u> | 52,682 |

Note: 2002-2006 are adopted budgets

Mandated Payments are payments the County it is required to make according to state or federal law, or as a result of court decisions.

Mandated Responsibilities are services the County is required to provide, including administration of mandated payments.

Social Services, Department of

320 W State Street Ithaca, NY,14850

Patricia Carey, Commissioner

Phone: 607-274-5252

Email: pcarey@tompkins-co.org

The Department of Social Services (DSS) provides benefits and services to sustain families and individuals in need. This is accomplished by meeting eligible recipients' basic needs for food, clothing, and shelter, and helping them to become self-sufficient through employment services, training, day care, paternity establishment and enforcement of child support, and other programs. DSS also provides services to at-risk families, children, and adults, and both administers and subsidizes foster care and adoptions. Lastly, DSS administers mandated Medicaid access to health care.

1800 ECONOMIC SECURITY - MANDATED PAYMENTS

Economic Security comprises the following mandatory Federal and/or State programs: cash assistance for poor persons, (both families with children and childless adults); heating fuel assistance payments for low-income households; food subsidies; emergency assistance to aged, blind or disabled individuals who are eligible for or receiving federal supplemental security income benefits; and day care subsidies for children of working parents and those engaged in education or training to increase their self-sufficiency. The costs are shared by federal, state, and local governments.

| | 2002 | 2003 | 2004 | 2005 | 2006 |
|-----------------------|------------|------------|------------|------------|------------|
| CONTRACTUAL | 7,776,000 | 8,614,000 | 10,127,912 | 10,150,000 | 10,700,000 |
| TOTAL EXPENSE | 7,776,000 | 8,614,000 | 10,127,912 | 10,150,000 | 10,700,000 |
| DEPARTMENTAL INCOME | -812,600 | -861,000 | -943,560 | -1,015,000 | -990,000 |
| FEDERAL AID | -2,813,880 | -3,119,988 | -3,250,600 | -3,280,000 | -3,840,000 |
| MISCELL LOCAL SOURCES | -10,000 | -16,000 | -26,120 | -31,000 | -31,000 |
| STATE AID | -2,603,200 | -2,918,506 | -3,245,507 | -3,579,800 | -3,647,400 |
| TOTAL REVENUE | -6,239,680 | -6,915,494 | -7,465,787 | -7,905,800 | -8,508,400 |
| Total County Cost | 1,536,320 | 1,698,506 | 2,662,125 | 2,244,200 | 2,191,600 |

2000 SERVICES TO CHILDREN, FAMILIES AND ADULTS - LOCALLY CONTROLLED SPENDING

Through Services to At-Risk Children, Families, and Adults DSS pays for foster care, adoption subsidies, and miscellaneous expenditures made on behalf of children in foster care; detention for youths alleged to have committed a juvenile delinquent offense; and the special needs of residents of family-type homes.

| | 2002 | 2003 | 2004 | 2005 | 2006 |
|-----------------------|------------|------------|------------|------------|------------|
| CONTRACTUAL | 3,667,000 | 4,083,000 | 4,355,261 | 5,373,202 | 5,178,000 |
| TOTAL EXPENSE | 3,667,000 | 4,083,000 | 4,355,261 | 5,373,202 | 5,178,000 |
| DEPARTMENTAL INCOME | -67,200 | -97,000 | -133,092 | -131,600 | -140,000 |
| FEDERAL AID | -1,362,900 | -1,573,000 | -1,663,764 | -1,632,045 | -1,974,000 |
| MISCELL LOCAL SOURCES | -29,000 | -31,000 | -7,834 | -3,200 | 0 |
| STATE AID | -1,431,746 | -254,256 | -375,588 | -1,373,922 | -1,564,000 |
| TOTAL REVENUE | -2,890,846 | -1,955,256 | -2,180,278 | -3,140,767 | -3,678,000 |
| Total County Cost | 776,154 | 2,127,744 | 2,174,983 | 2,232,435 | 1,500,000 |

Note: 2002-2006 are adopted budgets

Mandated Payments are payments the County it is required to make according to state or federal law, or as a result of court decisions.

Mandated Responsibilities are services the County is required to provide, including administration of mandated payments.

2100 MEDICAID ASSIST. & LONG TERM CARE - MANDATED PAYMENTS

Medical Assistance consists of the local cost of Federal- and State-mandated Medicaid program.

Note: The amount by which the net local cost of Medicaid can increase over the previous year's figure has been capped by state law effective January of 2006.

| | 2002 | 2003 | 2004 | 2005 | 2006 |
|--------------------------|------------|------------|------------|------------|------------|
| CONTRACTUAL | 8,220,000 | 11,026,000 | 12,180,585 | 13,733,872 | 10,318,556 |
| TOTAL EXPENSE | 8,220,000 | 11,026,000 | 12,180,585 | 13,733,872 | 10,318,556 |
| DEPARTMENTAL INCOME | -450,000 | -450,000 | -680,000 | -800,000 | -800,000 |
| FEDERAL AID | 30,000 | 60,000 | 121,000 | 100,000 | 560,000 |
| STATE AID | -1,420,000 | -3,080,000 | -2,378,091 | -2,480,197 | 0 |
| TOTAL REVENUE | -1,840,000 | -3,470,000 | -2,937,091 | -3,180,197 | -240,000 |
| Total County Cost | 6,380,000 | 7,556,000 | 9,243,494 | 10,553,675 | 10,078,556 |

2105 PLANNING AND COORDINATION - DSS - MANDATED RESPONSIBILITY

These are the expenditures and revenues associated with the operation and administration of the Department of Social Services. All the Department's personnel, equipment, and supply costs are budgeted here, as are nearly all contracts for non-commodity goods or services purchased for the direct benefit of our clients.

| | 2002 | 2003 | 2004 | 2005 | 2006 |
|--------------------------------------|------------|------------|-------------|------------|-------------|
| CONTRACTUAL | 2,968,867 | 2,958,093 | 3,522,631 | 3,449,959 | 3,696,820 |
| EMPLOYEE BENEFITS | 1,651,928 | 1,718,129 | 2,578,201 | 2,521,180 | 2,614,368 |
| EQUIPMENT | 111,410 | 92,200 | 80,150 | 73,050 | 73,700 |
| PERSONAL SERVICES | 6,353,571 | 6,411,076 | 6,610,772 | 6,464,567 | 6,703,510 |
| ROLLOVER | -161,662 | -267,070 | -383,417 | 0 | 0 |
| SUPPLIES | 126,656 | 80,750 | 84,000 | 99,750 | 99,500 |
| TOTAL EXPENSE | 11,050,770 | 10,993,178 | 12,492,337 | 12,608,506 | 13,187,898 |
| DEPARTMENTAL INCOME | -167,000 | -168,000 | -185,554 | -229,546 | -195,162 |
| FEDERAL AID | -5,856,917 | -5,637,038 | -6,410,657 | -5,936,111 | -6,467,646 |
| MISCELL LOCAL SOURCES | 0 | 0 | -65,626 | -90,865 | -91,865 |
| STATE AID | -2,872,719 | -3,331,898 | -3,412,516 | -3,502,399 | -3,399,041 |
| TOTAL REVENUE | -8,896,636 | -9,136,936 | -10,074,353 | -9,758,921 | -10,153,714 |
| Total County Cost | 2,154,134 | 1,856,242 | 2,417,984 | 2,849,585 | 3,034,184 |
| Total Social Services, Department of | 10,846,608 | 13,238,492 | 16,498,586 | 17,879,895 | 16,804,340 |

Note: 2002-2006 are adopted budgets

Mandated Payments are payments the County it is required to make according to state or federal law, or as a result of court decisions.

Mandated Responsibilities are services the County is required to provide, including administration of mandated payments.

Youth Services Department

320 W. State Street Ithaca, NY,14850

Nancy Zahler, Director

Phone: 274-5310

Email: nzahler@tompkins-co.org

The Tompkins County Youth Services Department provides the state-required planning, contract management, coordination, and consultation services that enable the County to qualify for state aid to support effective youth development and delinquency prevention programs for 7,000 youth ages 0-20. Seventy-five percent of the Department's resources support youth programs offered locally and countywide through not-for-profit agencies, municipalities and schools. Programs target under-served youth and those at risk of child abuse, running away, homelessness, juvenile delinquency, substance abuse, pregnancy, dropping out, placement in foster care, jail, or institutions. Staff monitor contracts and outcomes of over 50 programs that serve over 7,000 youth per year. Staff gather and share information with families to help them find appropriate services for their children. Staff assist 100+volunteers on 13 county and municipal boards to assess needs, develop programs and plans, and make funding recommendations. They also work with county departments and planning groups and agencies to coordinate services, design programs to prevent expensive out of home placements, and write grants for non-county funds. In 2006, Youth Services will work even more closely with the Department of Social Services to complete a new, State-required plan describing services for all children, youth, and families in the County.

In late 2004, Youth Services received two grants. A four-year federal grant was awarded to help the Community Coalition for Healthy Youth prevent and reduce the use of alcohol, marijuana and tobacco among students in grades 6-12 and a Workforce Development grant funds staff to provide outreach to young people with barriers to employment eligible for the federally funded Job LINK program. Grant funded activities projected for 2006 represent 6% of the department's total budget.

| 2400 PLANNING AND COORDINATION YO | OUTH - LOCALLY CONTROLLED SPENDING |
|-----------------------------------|--------------------------------------|
| 2400 FLAMMING AND COUNDINATION TO | JUILI - LUCALLI CUNTINULLED SELNDING |

| | 2002 | 2003 | 2004 | 2005 | 2006 |
|-----------------------|---------|---------|---------|---------|----------|
| CONTRACTUAL | 18,695 | 8,636 | -5,304 | 7,978 | 47,693 |
| EMPLOYEE BENEFITS | 33,862 | 36,479 | 54,725 | 41,578 | 110,411 |
| EQUIPMENT | 2,000 | 1,000 | 1,000 | 0 | 0 |
| PERSONAL SERVICES | 130,239 | 135,107 | 140,325 | 106,610 | 283,105 |
| ROLLOVER | 0 | 0 | -12,576 | -12,058 | -9,500 |
| SUPPLIES | 6,805 | 3,200 | 3,900 | 3,530 | 10,923 |
| TOTAL EXPENSE | 191,601 | 184,422 | 182,070 | 147,638 | 442,632 |
| DEPARTMENTAL INCOME | 0 | 0 | -32,610 | 0 | 0 |
| FEDERAL AID | | | · | | -94,208 |
| MISCELL LOCAL SOURCES | 0 | 0 | -48,435 | 0 | -13,338 |
| STATE AID | -55,792 | -64,849 | 0 | -46,627 | -51,714 |
| TOTAL REVENUE | -55,792 | -64,849 | -81,045 | -46,627 | -159,260 |
| Total County Cost | 135,809 | 119,573 | 101,025 | 101,011 | 283,372 |

Note: 2002-2006 are adopted budgets

Mandated Payments are payments the County it is required to make according to state or federal law, or as a result of court decisions.

Mandated Responsibilities are services the County is required to provide, including administration of mandated payments.

Locally Controlled Spending are costs of operating County government and maintaining non-mandated programs that the Legislature has approved.

2405 YOUTH PROGRAM GRANTS - LOCALLY CONTROLLED SPENDING

Matching grants of state and county funds recommended by the County Youth Services Board and approved by the Legislature are made to not for profit agencies to serve isolated, under-served youth, and those at risk of delinquency or foster care. In this program, County Youth Services staff negotiate outcomes, provide research and consultation and monitor performance of 9 programs that serve 1220 youth at an average county cost of \$195/child/year. Programs provide youth development and delinquency prevention services for children who need extra support to succeed in K-2 grades in Dryden and Groton; victims of sexual abuse that need counseling and advocacy; runaway and homeless youth in need of crisis and transition services; pregnant and parenting teens needing health, education and employment life skills; young people who need mentors for support and career exploration; and isolated youth who need safe, positive services and academic help afterschool during the "Prime Time for Crime". The Departments of Social Services and Probation and others depend on these programs to offer skill development, supervised afterschool activity and preventive services that reduce the need for foster care, detention, or institutionalization at an average cost of \$50,000/year.

| | 2002 | 2003 | 2004 | 2005 | 2006 |
|--------------------------|----------|----------|----------|----------|----------|
| CONTRACTUAL | 463,813 | 458,654 | 377,494 | 369,990 | 378,554 |
| EMPLOYEE BENEFITS | 7,431 | 8,048 | 12,122 | 12,122 | 0 |
| PERSONAL SERVICES | 28,580 | 29,806 | 31,082 | 31,082 | 0 |
| ROLLOVER | -11,900 | -65,569 | -48,233 | -39,503 | -1,741 |
| TOTAL EXPENSE | 487,924 | 430,939 | 372,465 | 373,691 | 376,813 |
| FEDERAL AID | -22,614 | -23,240 | 0 | 0 | 0 |
| MISCELL LOCAL SOURCES | -35,426 | 0 | 0 | 0 | 0 |
| STATE AID | -136,754 | -152,380 | -152,178 | -146,788 | -138,366 |
| TOTAL REVENUE | -194,794 | -175,620 | -152,178 | -146,788 | -138,366 |
| Total County Cost | 293,130 | 255,319 | 220,287 | 226,903 | 238,447 |

2410 MUNIC. YOUTH SERVICES GRANTS - LOCALLY CONTROLLED SPENDING

The Municipal Youth Services program is an inter-governmental partnership with municipalities to provide 3,000 of the youth least likely to participate in sports, school programs, or Ithaca agencies with locally planned youth development services that address the unique needs of each community. County and state youth funds are matched by local municipalities. Department staff assist ten citizen planning groups serving all sixteen municipalities to gather and analyze needs data, inventory local services, set local priorities, develop budgets, design or purchase customized youth programs with the county-local funds, and to monitor program performance. Department staff also broker and coordinate a three-way partnership between the County, 15 of 16 municipalities and Cooperative Extension in which 13 CCE program managers work with 1,000 youth in customized programs that address local priorities for locally identified youth populations. The Municipal Jobs component of this program enables 254 young people from all municipalities to learn skills and gain work experience to prepare them for unsubsidized jobs. Department staff also facilitate inter-municipal coordination among youth development and recreation programs.

| | 2002 | 2003 | 2004 | 2005 | 2006 |
|--------------------------|---------|---------|---------|---------|---------|
| CONTRACTUAL | 381,707 | 350,639 | 339,431 | 338,227 | 357,455 |
| EMPLOYEE BENEFITS | 16,535 | 17,904 | 27,985 | 27,985 | 0 |
| PERSONAL SERVICES | 63,598 | 66,312 | 71,756 | 71,756 | 0 |
| ROLLOVER | -16,893 | -7,689 | 0 | 0 | -6,664 |
| TOTAL EXPENSE | 444,947 | 427,166 | 439,172 | 437,968 | 350,791 |
| Total County Cost | 444,947 | 427,166 | 439,172 | 437,968 | 350,791 |

Note: 2002-2006 are adopted budgets

Mandated Payments are payments the County it is required to make according to state or federal law, or as a result of court decisions.

Mandated Responsibilities are services the County is required to provide, including administration of mandated payments.

2415 CITY YOUTH BUREAU - LOCALLY CONTROLLED SPENDING

In addition to serving City youth with City funds, the Ithaca Youth Bureau is contracted to run three countywide youth development programs. The Big Brother/Sister Program, the Youth Employment Service, and Recreation Mainstreaming Service for youth with disabilities, reach a combined total of over 700 different youth each year from throughout Tompkins County. Since the County is the primary funder of these programs, their budgets and performance are tracked separately by County Youth Services staff.

NOTE: The City of Ithaca also qualifies for matching funds to serve local youth as a municipality. These funds are budgeted separately in the Municipal Youth Services Program (2410).

| | 2002 | 2003 | 2004 | 2005 | 2006 |
|---------------------------------|-----------|-----------|-----------|----------|-----------|
| CONTRACTUAL | 481,382 | 336,809 | 332,065 | 332,065 | 378,896 |
| EMPLOYEE BENEFITS | 2,447 | 2,649 | 3,989 | 3,989 | 0 |
| PERSONAL SERVICES | 9,410 | 9,810 | 10,227 | 10,227 | 0 |
| NON PROPERTY TAXES | 0 | 0 | 0 | -93,630 | -125,195 |
| STATE AID | -157,655 | -115,297 | -105,076 | -101,968 | -101,243 |
| TOTAL REVENUE | -157,655 | -115,297 | -105,076 | -195,598 | -226,438 |
| Total County Cost | 335,584 | 233,971 | 241,205 | 150,683 | 152,458 |
| Total Youth Services Department | 1,209,470 | 1,036,029 | 1,001,689 | 916.565 | 1,025,068 |

County Supported Agencies

Animal Control - SPCA
1640 Hanshaw Road Ithaca, NY,14850
James Tantillo. Executive Director

Phone: 257-1822 x27

Email: info@spcaonline.com

The Tompkins County SPCA accepts and cares for stray and owner surrendered cats as a service to the residents of Tompkins County. Tompkins County contracts with the SPCA for control and care of stray and abandoned cats, including 24- hour emergency services for sick, injured and vicious strays, and protecting the public from exposure to potentially diseased animals. As the Tompkins County Animal Control Authority, the SPCA is charged with the enforcement of New York State's mandated laws pertaining to domestic animals, including the investigation and prosecution of animal cruelty cases.

1610 ANIMAL CONTROL - LOCALLY CONTROLLED SPENDING

| | 2002 | 2003 | 2004 | 2005 | 2006 |
|-----------------------------|--------|--------|--------|--------|--------|
| CONTRACTUAL | 40,170 | 16,066 | 26,857 | 27,394 | 28,216 |
| TOTAL EXPENSE | 40,170 | 16,066 | 26,857 | 27,394 | 28,216 |
| Total County Cost | 40,170 | 16,066 | 26,857 | 27,394 | 28,216 |
| Total Animal Control - SPCA | 40,170 | 16,066 | 26,857 | 27,394 | 28,216 |

Note: 2002-2006 are adopted budgets

Mandated Payments are payments the County it is required to make according to state or federal law, or as a result of court decisions.

Mandated Responsibilities are services the County is required to provide, including administration of mandated payments.

Cooperative Extension

615 Willow Avenue Ithaca, NY,14850

Ken Schlather, Executive Director Email: ks47@cornell.edu

Cornell Cooperative Extension of Tompkins County is a unique education resource that equips citizens to improve their lives and communities. Cooperative Extension's mission to strengthen youth, adults, families, and communities is achieved through learning partnerships with citizens, businesses, organizations, and governmental agencies that put knowledge to work. Cornell Cooperative Extension of Tompkins County is part of a statewide and national network that extends the research of Cornell's land grant universities to local residents. Local funding leverages state and federal support as well as other grants and volunteer resources.

Phone: 272-2292

Phone: 273-8686

0100 COOPERATIVE EXTENSION - LOCALLY CONTROLLED SPENDING

| | 2002 | 2003 | 2004 | 2005 | 2006 |
|-----------------------------|---------|---------|---------|---------|---------|
| CONTRACTUAL | 588,580 | 588,580 | 588,580 | 654,815 | 650,774 |
| TOTAL EXPENSE | 588,580 | 588,580 | 588,580 | 654,815 | 650,774 |
| Total County Cost | 588,580 | 588,580 | 588,580 | 654,815 | 650,774 |
| Total Cooperative Extension | <u></u> | 588,580 | 588,580 | 654,815 | 650,774 |

Human Services Coalition - Planning

100 W Seneca Street Ithaca, NY,14850

Kathy Schlather, Executive Director Email: ms52@cornell.edu

The Human Services Coalition of Tompkins County, Inc. (HSC) is a private non-profit corporation focusing on efficient, effective planning and delivery of human service programs. The Coalition is made up of three programs: Human Services Planning, which provides oversight and coordination of County funding for not-for-profit community human service agencies; Information and Referral; and the Health Planning Council. These three programs work together to enhance consumer access to services, facilitate cooperation among service providers, and advise community funders. The Human Services Coalition provides technical assistance and advocacy to and for Tompkins County organizations, funders and policy makers. Human Service Planning encourages cooperation among providers to develop well-organized service delivery systems and provides links to local, regional and national decision-makers, including recommendations for action. This program also serves as a technical resource agency for providers at the request of staff, boards, and funding sources.

Information and Referral Service (I & R) maintains the most comprehensive database of services and programs in the county and assists callers through its information phone line. I & R publishes community services information on the web at <www.ir.tompkins.ny.us>, and at <www.hsctc.org>.

2600 HEALTH PLANNING COUNCIL - LOCALLY CONTROLLED SPENDING

The Human Services Coalition of Tompkins County, Inc. (HSC) is a private non-profit corporation focusing on efficient, effective planning and delivery of human service programs. The Coalition is made up of three programs: Human Services Planning, which provides oversight and coordination of County funding for not-for-profit community human service agencies; Information and Referral; and the Health Planning Council. These three programs work together to enhance consumer access to services, facilitate cooperation among service providers, and advise community funders. The Human Services Coalition encourages affiliations that provide group benefits, and evaluates the implications of change in state and federal law as they affect local health and human services.

| | 2002 | 2003 | 2004 | 2005 | 2006 |
|-------------------|--------|--------|--------|--------|--------|
| CONTRACTUAL | 68,079 | 62,489 | 65,837 | 65,837 | 69,696 |
| TOTAL EXPENSE | 68,079 | 62,489 | 65,837 | 65,837 | 69,696 |
| Total County Cost | 68,079 | 62,489 | 65,837 | 65,837 | 69,696 |

Note: 2002-2006 are adopted budgets

Mandated Payments are payments the County it is required to make according to state or federal law, or as a result of court decisions.

Mandated Responsibilities are services the County is required to provide, including administration of mandated payments.

2605 PLANNING AND COORDINATION HSC - LOCALLY CONTROLLED SPENDING

Human Service Planning encourages cooperation among providers to develop well-organized service delivery systems and provides links to local, regional and national decision-makers, including recommendations for funding. This program also serves as a technical resource agency for providers at the request of staff, boards, and funding sources.

| | 2002 | 2003 | 2004 | 2005 | 2006 |
|--------------------------|---------|---------|---------|---------|---------|
| CONTRACTUAL | 163,338 | 144,571 | 152,179 | 172,461 | 216,787 |
| TOTAL EXPENSE | 163,338 | 144,571 | 152,179 | 172,461 | 216,787 |
| Total County Cost | 163,338 | 144,571 | 152,179 | 172,461 | 216,787 |

2610 HSC INFO. & REFERRAL - LOCALLY CONTROLLED SPENDING

Information and Referral Service (I & R) maintains the most comprehensive database of services and programs in the county and assists callers through its information phone line. I & R publishes community services information on the web at www.ir.tompkins.ny.us and at hsctc.org.

| | 2002 | 2003 | 2004 | 2005 | 2006 |
|---|---------|---------|---------|---------|---------|
| CONTRACTUAL | 68,178 | 62,576 | 64,954 | 70,646 | 78,505 |
| TOTAL EXPENSE | 68,178 | 62,576 | 64,954 | 70,646 | 78,505 |
| Total County Cost | 68,178 | 62,576 | 64,954 | 70,646 | 78,505 |
| Total Human Services Coalition - Planning | 299,595 | 269,636 | 282,970 | 308,944 | 364,988 |

Human Services Coalition - Community Agencies

100 W Seneca Street Ithaca, NY,14850 Phone: 273-8686
Kathy Schlather, Executive Director Email: ms52@cornell.edu

The Human Services Coalition of Tompkins County, Inc. (HSC) is a private non-profit corporation focusing on efficient, effective planning and delivery of human service programs. The programs of the Coalition work together to enhance consumer access to services, to identify service needs, and to promote sharing of information. HSC provides technical assistance and advocacy to and for Tompkins County organizations, funders and policy makers; recommends and coordinates County funding to community human service agencies that provide or enhance services the County does not offer. Community Agencies are listed below:

The Advocacy Center of Tompkins County:

The Advocacy Center provides support and services to adults and teens who have been or are in abusive relationships, children who have witnessed domestic violence, youth (through age 18) who have been sexually abused, sexually harassed and/or raped, their non-offending family members and friends, and adult survivors of child sexual abuse. The Advocacy Center provides a 24-hour hotline, emergency shelter, legal advocacy, accompaniment to services (such as hospital or police), emotional support, support groups and information and referral. Specialized services are available for children and teens who have witnessed or been affected by domestic/relationship violence, dating violence or stalking.

American Red Cross of Tompkins County:

The American Red Cross is a humanitarian organization that provides relief to victims of disasters and helps people prevent, prepare for, and to respond to emergencies. The Tompkins County Chapter of the American Red Cross provides three lines of services: Homeless Service (Shelter Program, Friendship Center, Food Pantry, and Case Management), Emergency Services (Disaster Relief, Project Share, Armed Forces Emergency Services, International Social Services) and Health Services (Blood Services and courses in CPR/First Aid/Swimming and Water Safety/Baby-sitting, HIV Education, Pet First Aid).

Better Housing for Tompkins County:

Better Housing is a not-for-profit corporation dedicated to improving rural housing through assistance with home buying questions, home ownership counseling and education in relation to the Tompkins County Homeownership Program. The agency assists with the preparation of applications for home buying and home improvement loans, and provides maintenance and repair services to low income seniors and disabled homeowners. Housing Rehabilitation helps homeowners in targeted areas by providing access to loans, preparing work write-ups and cost estimates, and assisting homeowners with the bidding process, contractor selection and work progress inspections. The agency owns and maintains four senior housing projects, an Elder Cottage Program, and one family apartment building.

Catholic Charities of Tompkins County:

The mission of Catholic Charities of Tompkins County is to build community, strengthen families, reduce poverty, and advocate for

Note: 2002-2006 are adopted budgets

Mandated Payments are payments the County it is required to make according to state or federal law, or as a result of court decisions.

Mandated Responsibilities are services the County is required to provide, including administration of mandated payments.

Locally Controlled Spending are costs of operating County government and maintaining non-mandated programs that the Legislature has approved.

social justice. Catholic Charities offers several programs that strengthen the safety net that preserves the dignity of people in need. Catholic Charities operates the Samaritan Center, clothing bank, outreach for Food Stamps and Child Health Plus, as well as other services.

Drop-In Children's Center:

The Drop-In Children's Center is a not-for-profit New York State licensed and nationally accredited childcare center serving children 6 weeks to 5 years old. The Full-Day Program serves 31 and the Drop-In Program provides 18 spaces for flexible, short-term and emergency care. The atmosphere is warm, multicultural and family-like. The majority of the participant families are low-income.

Finger Lakes Independence Center:

The Finger Lakes Independence Center (FLIC) strives to educate individuals and organizations about their rights and responsibilities and to work with them to solve problems of independent living. The Center provides information about eligibility requirements and procedures, explanation of benefits and independent living skills training. Peer counseling and support groups are also available. Convalescent and adaptive equipment is available for loan. Modular ramps are also available. FLIC offers free community outreach speakers, workshops and training sessions to develop community awareness of disability issues. Taped reading of Ithaca Journal, sign language interpreter referrals and American Sign Language classes are offered. FLIC also provides architectural accessibility consultations.

Food Distribution Network, Tompkins County:

The Food Distribution Network supplies 13 food pantries across Tompkins County with the common goal to eliminate hunger and to provide the best quality food to meet that goal. The pantries serve people who are unemployed or underemployed, senior citizens, people in crisis, people with disabilities, people who are homeless or who are receiving mental health services, and anyone else who needs food. Loaves and Fishes, a congregate meal site, also receives County support through this request. They provide free meals each week day to those in need as well as providing a place of hospitality, advocacy, referral and social interaction.

Ithaca Breast Cancer Alliance:

The Ithaca Breast Cancer Alliance (IBCA) is an organization dedicated to providing support, information and advocacy for all people diagnosed with breast cancer or going through a breast cancer scare. Support services include support groups and a breast cancer survivor network to share information about personal experiences with treatments, practitioners, etc. There is a 24-hour "help line" available seven days per week, where calls are returned by a trained counselor within twenty-four hours. IBCA offers a broad range of information services including: a breast cancer information referral service, a resource center with a comprehensive library of books, tapes and clippings about breast cancer and related issues, a speaker's bureau, and a quarterly newsletter.

Ithaca Neighborhood Housing Services:

Ithaca Neighborhood Housing Services revitalizes Ithaca's neighborhoods, encourages stability and diversity, and assists low and moderate-income people to obtain quality and affordable housing on a long-term basis. Loans, house recycling, rentals, and home-buyer education/counseling are also available.

Law New York (Neighborhood Legal Services):

Law New York provides legal assistance to low-income individuals in civil cases only. Legal services are available for issues involving housing, public benefits, social security, unemployment benefits, and community groups. Law New York also provides state-mandated legal advocacy services for developmentally disabled adults.

Lifelong (Senior Citizen's Council):

Lifelong (formerly the Senior Citizen's Council) seeks to enhance the lives of adults in Tompkins County who are in the second half of life (age 50 and over). Lifelong's mission is achieved through health and wellness, learning, exercise, recreation, travel, life planning, and volunteer programs.

Multicultural Resource Center:

The Multicultural Resource Center, Inc. (MRC) seeks information about, focuses attention on, and creates dialogue around diversity issues. MRC strives to facilitate community work on these issues by sharing its cultural resources and seeking additional resources. MRC provides information, contacts, support, workshops, training, books, and tapes to the community. Employers may also seek assistance from the Resource Center to diversify personnel.

Tompkins Learning Partners:

Tompkins Learning Partners (formerly the Literacy Volunteers) provides local adults with free, confidential small group learning, computer assisted learning, and individual tutoring. Tompkins Learning Partners offers instruction in Adult Basic Education, which includes reading, writing and basic math, as well as pre-GED preparation. Instruction is also offered in English as a second language as well as Citizenship preparation. All tutoring is focused on helping students meet their educational goals in real life situations. Speakers for the community, business and civic groups about adult literacy issues are also available.

Note: 2002-2006 are adopted budgets

Mandated Payments are payments the County it is required to make according to state or federal law, or as a result of court decisions.

Mandated Responsibilities are services the County is required to provide, including administration of mandated payments.

Locally Controlled Spending are costs of operating County government and maintaining non-mandated programs that the Legislature has approved.

Unity House:

Unify House provides structured, supervised programs which prepare adults with psychiatric and/or developmental disabilities for fuller integration into the community. Instruction in living skills (nutrition, money management, health care, time management, coping skills, community utilization) are provided as well as supportive counseling for adults. Long term and transitional programs are available. Case management and housing-related services are also available in the individual's own (unlicensed) home.

Women's Opportunity Center:

The Women's Opportunity Center (WOC) provides information and help for individuals who are going through transitions in their lives due to a change in their personal or economic situations. WOC offers job training, resume creation and revision, and job search assistance as well as career and educational counseling. The Education and Training program offers information on returning to school and financial aid. Need based, nontraditional small scholarships are available to assist returning adult students. Computer workshops are provided along with one on one tutoring sessions. The Dressing Room provides individuals with a complete interview outfit for an interview, and assistance in developing a professional image.

| 2500 HUMAN SERVICE AGENCIES - | LOCALLY CONTROLLED SPENDING |
|-------------------------------|-----------------------------|
|-------------------------------|-----------------------------|

| | 2002 | 2003 | 2004 | 2005 | 2006 |
|--|--------|--------|---------|--------|---------|
| Advocacy Center | 68,480 | 59,229 | 57,798 | 54,798 | 60,798 |
| American Red Cross | 45,800 | 41,477 | 45,577 | 46,577 | 47,977 |
| Better Housing for Tompkins County | 35,900 | 32,339 | 35,839 | 38,378 | 63,378 |
| Catholic Charities | 20,000 | 18,791 | 22,791 | 22,791 | 22,791 |
| Drop-In Children's Center | 69,309 | 63,341 | 70,391 | 73,391 | 81,391 |
| Fingerlakes Independence Center | 0 | 1,000 | 2,000 | 2,000 | 3,600 |
| Food Pantry Network | 38,275 | 36,206 | 39,585 | 39,585 | 42,597 |
| Ithaca Breast Cancer Alliance | 20,572 | 17,719 | 17,719 | 17,719 | 25,000 |
| Ithaca Neighborhood Housing | 9,020 | 7,769 | 7,769 | 7,769 | 14,550 |
| Lifelong | 79,504 | 71,355 | 66,355 | 69,355 | 66,355 |
| Multicultural Resource Center | 20,000 | 16,865 | 16,865 | 16,865 | 20,365 |
| Tompkins Learning Partners | 74,771 | 65,608 | 68,627 | 68,627 | 74,771 |
| Tompkins/Tioga Neighborhood Legal Services | 37,793 | 34,470 | 37,470 | 47,470 | 47,470 |
| Unity House/Green Street Adult Res | 15,734 | 13,552 | 15,552 | 15,552 | 15,552 |
| Women's Opportunity Center | 53,146 | 46,104 | 49,104 | 69,104 | 61,604 |
| Rollover | -1,645 | -4,149 | -12,236 | 0 | -13,219 |

| | 2002 | 2003 | 2004 | 2005 | 2006 |
|----------------------------------|----------|---------|---------|----------|----------|
| CONTRACTUAL | 588,715 | 525,825 | 553,442 | 589,981 | 661,418 |
| ROLLOVER | -1,645 | -4,149 | -12,236 | 0 | -13,219 |
| TOTAL EXPENSE | 587,070 | 521,676 | 541,206 | 589,981 | 648,199 |
| NON PROPERTY TAXES | 0 | 0 | 0 | -193,507 | -206,726 |
| TOTAL REVENUE | 0 | 0 | 0 | -193,507 | -206,726 |
| Total County Cost | 587,070 | 521,676 | 541,206 | 396,474 | 441,473 |
| Total Human Services Coalition - | <u> </u> | 521,676 | 541,206 | 396,474 | 441,473 |

Note: 2002-2006 are adopted budgets

Mandated Payments are payments the County it is required to make according to state or federal law, or as a result of court decisions.

Mandated Responsibilities are services the County is required to provide, including administration of mandated payments.

Tompkins Community Action

701 Spencer Road Ithaca, NY,14850

Lee Dillon, Executive Director

Phone: 273-8816

Email: lee.dillon@tcaction.org

Tompkins Community Action, Inc. is a private, not-for-profit charitable organization that began in 1964 as a grassroots effort to improve the lives of low-income children, families, and individuals in Tompkins County. The agency assists a consumer mix of over 6500 households and individuals through implementation of approximately 20 programs annually, tailored to the needs of an ever-changing community. The agency leverages federal, state, county & private funds to provide services that include subsidized, supportive, permanent and transitional housing; weatherization and energy services programs; early childhood education and support programs; and youth employment exploration and placement and after school programs that include academic support, and enrichment activities.

Mission Statement:

"Tompkins Community Action partners with low-income households and individuals as they develop to their full potential."

| 2700 TOMPKINS COMMUNITY ACTION, INC LOCALLY CONTROLLED SPENDING | | | | | | |
|---|---------|---------|---------|---------|---------|--|
| | 2002 | 2003 | 2004 | 2005 | 2006 | |
| CONTRACTUAL | 194,433 | 173,045 | 155,740 | 173,045 | 173,045 | |
| TOTAL EXPENSE | 194,433 | 173,045 | 155,740 | 173,045 | 173,045 | |
| Total County Cost | 194,433 | 173,045 | 155,740 | 173,045 | 173,045 | |
| Total Tompkins Community Action | 194,433 | 173,045 | 155,740 | 173,045 | 173,045 | |

Note: 2002-2006 are adopted budgets

Mandated Payments are payments the County it is required to make according to state or federal law, or as a result of court decisions.

Mandated Responsibilities are services the County is required to provide, including administration of mandated payments.

Locally Controlled Spending are costs of operating County government and maintaining non-mandated programs that the Legislature has approved.

PLANNING, DEVELOPMENT & ENVIRON. QUALITY COMMITTEE

County Departments

Planning Department 121 E Court Street Ithaca, NY,14850 Edward Marx, Commissioner

Email: planning@tompkins-co.org

Phone: 274-5560

The Tompkins County Planning Department provides planning and related services to County government and local municipalities. The Department is charged by the County charter with preparing a comprehensive plan for the development of the county; collecting and distributing data and information on the County's population, land use, housing, environment, and community facilities; preparing planning studies and analyses; and acting as a resource for county agencies and communities in seeking funding from sources other than County government. The department's vision is to encourage and involve people in participatory planning to create communities where natural and historic resources are preserved, jobs are available, sprawl is contained, neighborhoods are vibrant, services are accessible, and all citizens have opportunities to improve the quality of their lives.

2800 COMMUNITY PLANNING & DEV. - LOCALLY CONTROLLED SPENDING

| | 2002 | 2003 | 2004 | 2005 | 2006 |
|---------------------------|---------|----------|----------|----------|----------|
| CONTRACTUAL | 136,968 | 231,250 | 201,844 | 230,094 | 234,304 |
| EMPLOYEE BENEFITS | 57,503 | 119,514 | 170,613 | 170,235 | 163,375 |
| EQUIPMENT | 0 | 6,425 | 7,050 | 7,550 | 7,550 |
| PERSONAL SERVICES | 221,169 | 442,646 | 437,470 | 436,499 | 418,909 |
| ROLLOVER | -83,463 | -103,700 | -167,837 | -37,000 | -22,000 |
| SUPPLIES | 7,050 | 13,130 | 14,475 | 11,650 | 11,650 |
| TOTAL EXPENSE | 339,227 | 709,265 | 663,615 | 819,028 | 813,788 |
| DEPARTMENTAL INCOME | -1,000 | -1,000 | -1,000 | -1,000 | -1,000 |
| FEDERAL AID | 0 | -97,500 | -97,500 | -97,500 | -97,500 |
| INTERFUND REVENUES | 0 | -32,000 | -37,350 | -42,000 | -42,000 |
| INTERGOVNMENTAL CHARGES | 0 | 0 | -7,500 | -15,000 | -3,300 |
| MISCELL LOCAL SOURCES | -10,000 | -15,500 | -500 | -650 | -650 |
| STATE AID | -10,000 | -12,500 | -30,500 | -30,500 | -30,500 |
| TOTAL REVENUE | -21,000 | -158,500 | -174,350 | -186,650 | -174,950 |
| Total County Cost | 318,227 | 550,765 | 489,265 | 632,378 | 638,838 |
| Total Planning Department | 318,227 | 550,765 | 489,265 | 632,378 | 638,838 |

Note: 2002-2006 are adopted budgets

Mandated Payments are payments the County it is required to make according to state or federal law, or as a result of court decisions.

Mandated Responsibilities are services the County is required to provide, including administration of mandated payments.

Locally Controlled Spending are costs of operating County government and maintaining non-mandated programs that the Legislature has approved.

Workforce Development - Employment and Training

171 East State Street, PMB 154 Ithaca, NY,14850 Phone: 607 272-7570 ext. 141

Julia Mattick, Director Email: jmattick@tompkins-co.org

The Office of Employment and Training provides Workforce Investment Act Title IB Programs that offer employment services for Adults, Dislocated Workers and Youth. Employment services may include job development, job readiness, employment assessment, one-on-one employment counseling and training. New regulations state there are no income eligibility guidelines, however, intensive and training services are priority based, as determined by the local workforce investment board. In addition, workforce development services are provided to area businesses to assist them with obtaining, retaining, and training employees to meet the needs of their business.

2750 WORKFORCE DEVELOPMENT CTR - LOCALLY CONTROLLED SPENDING

| | 2002 | 2003 | 2004 | 2005 | 2006 |
|-------------------------------|------------|-----------|----------|----------|----------|
| CONTRACTUAL | 970,151 | 675,199 | 157,971 | 167,906 | 70,550 |
| EMPLOYEE BENEFITS | 63,968 | 65,238 | 97,661 | 132,483 | 93,742 |
| EQUIPMENT | 4,625 | 500 | 2,900 | 1,700 | 500 |
| PERSONAL SERVICES | 246,032 | 250,366 | 260,816 | 339,698 | 240,365 |
| SUPPLIES | 6,700 | 14,200 | 8,200 | 6,600 | 3,650 |
| TOTAL EXPENSE | 1,291,476 | 1,005,503 | 527,548 | 648,387 | 408,807 |
| DEPARTMENTAL INCOME | 0 | -98,000 | -115,000 | 0 | -12,000 |
| FEDERAL AID | 0 | -306,750 | -100,610 | -65,000 | -44,507 |
| INTERGOVNMENTAL CHARGES | -1,291,476 | -600,753 | -311,938 | -583,387 | 0 |
| MISCELL LOCAL SOURCES | 0 | 0 | 0 | 0 | -352,300 |
| Total County Cost | 0 | 0 | 0 | 0 | 0 |
| Total Workforce Development - | | 0 | 0 | | 0 |

Workforce Development Center

200 East State Street, Suite 102B Ithaca, Phone: 274-7526

The Workforce Investment Board enhances the productivity and competitiveness of Tompkins County by developing and coordinating employment and training resources that meet employer workforce needs and facilitate employment and development opportunities for individuals. Key to these efforts, is a continuous contact with the business community. This is done in partnership with economic development to ensure that workforce priorities are aligned with economic development strategies in a manner that is responsive to current needs and future demand.

2750 WORKFORCE DEVELOPMENT CTR - LOCALLY CONTROLLED SPENDING

| | 2002 | 2003 | 2004 | 2005 | 2006 |
|------------------------------------|------------|------------|----------|----------|----------|
| CONTRACTUAL | 1,773,510 | 1,121,898 | 565,157 | 785,834 | 811,284 |
| EMPLOYEE BENEFITS | 30,808 | 33,413 | 25,721 | 41,397 | 37,899 |
| EQUIPMENT | 0 | 200 | 0 | . 0 | 0 |
| PERSONAL SERVICES | 118,492 | 124,502 | 65,953 | 106,472 | 97,177 |
| SUPPLIES | 20,500 | 6,300 | 2,795 | 2,795 | 2,300 |
| TOTAL EXPENSE | 1,943,310 | 1,286,313 | 659,626 | 936,498 | 948,660 |
| FEDERAL AID | -1,943,310 | -1,225,563 | -633,376 | -869,418 | -896,216 |
| INTERGOVNMENTAL CHARGES | 0 | -25,000 | -26,250 | -26,250 | 0 |
| STATE AID | 0 | -35,750 | 0 | -40,830 | 0 |
| TOTAL REVENUE | -1,943,310 | -1,286,313 | -659,626 | -936,498 | -896,216 |
| Total County Cost | 0 | 0 | 0 | 0 | 52,444 |
| Total Workforce Development Center | | | 0 | | 52,444 |

Note: 2002-2006 are adopted budgets

Mandated Payments are payments the County it is required to make according to state or federal law, or as a result of court decisions.

Mandated Responsibilities are services the County is required to provide, including administration of mandated payments.

County Supported Agencies

Community Celebrations

This budget item supports activities such as Flag Day and Veterans Day memorial celebrations.

0205 CELEBRATIONS - LOCALLY CONTROLLED SPENDING

| | 2002 | 2003 | 2004 | 2005 | 2006 |
|------------------------------|--------|--------|--------|--------|--------|
| CONTRACTUAL | 5,032 | 4,726 | 4,726 | 4,726 | 4,726 |
| TOTAL EXPENSE | 5,032 | 4,726 | 4,726 | 4,726 | 4,726 |
| MISCELL LOCAL SOURCES | -3,500 | -3,500 | -3,500 | -3,500 | -3,500 |
| TOTAL REVENUE | -3,500 | -3,500 | -3,500 | -3,500 | -3,500 |
| Total County Cost | 1,532 | 1,226 | 1,226 | 1,226 | 1,226 |
| Total Community Celebrations | 1,532 | 1,226 | 1,226 | 1,226 | 1,226 |

Ithaca-Tompkins County Transportation Council

121 E Court Street Ithaca, NY,14850 Phone: 607-274-5570

Fernando De Aragon, Director Email: fdearagon@tompkins-co.org

The Ithaca-Tompkins County Transportation Council (ITCTC) is the Metropolitan Planning Organization (MPO) for Tompkins County. The ITCTC is charged with facilitating county-wide transportation planning and is responsible for working jointly and cooperatively with all transportation related agencies in Tompkins County, to promote comprehensive inter modal transportation planning; and providing transportation related information and analyses. The ITCTC is responsible for preparing and updating the Transportation Improvement Plan, a five year program of federally funded transportation projects; and the Transportation Long Rang Plan, a county-wide plan with a 20 year horizon. Tompkins County is the host organization for the ITCTC, which is wholly federally funded.

3155 ITHACA TOMPKINS TRANSP. - LOCALLY CONTROLLED SPENDING

This program provides federally-mandated metropolitan transportation planning services. The basic mission of this program is to provide interagency transportation and planning services that are "continuing, cooperative, and comprehensive" and are in compliance with 23 CFR 450. The ITCTC is governed by the ITCTC Policy Committee, made up of representatives from the 11 local governments, NYS, C.U., and USDOT. It operates under a separate memorandum of understanding among the participating entities. Tompkins County is the "Host Agency". The ITCTC annually adopts a Unified Planning Work Program which specifies and details activities to be accomplished using federal surface transportation funds. This program is 100% federally funded.

| | 2002 | 2003 | 2004 | 2005 | 2006 |
|------------------------------|----------|----------|----------|-------------|----------|
| CONTRACTUAL | 21,607 | 49,650 | 47,000 | 55,200 | 40,700 |
| EMPLOYEE BENEFITS | 43,022 | 36,990 | 55,292 | 57,502 | 58,652 |
| EQUIPMENT | 6,100 | 10,000 | 10,000 | 10,000 | 10,000 |
| PERSONAL SERVICES | 165,470 | 137,000 | 141,775 | 147,441 | 150,389 |
| SUPPLIES | 2,700 | 4,300 | 4,300 | 5,500 | 5,500 |
| TOTAL EXPENSE | 238,899 | 237,940 | 258,367 | 275,643 | 265,241 |
| FEDERAL AID | -238,899 | -237,940 | -258,367 | -275,643 | -265,241 |
| Total County Cost | | 0 | 0 | 0 | 0 |
| Total Ithaca-Tompkins County | | 0 | 0 | | 0 |

Note: 2002-2006 are adopted budgets

Mandated Payments are payments the County it is required to make according to state or federal law, or as a result of court decisions.

Mandated Responsibilities are services the County is required to provide, including administration of mandated payments.

Soil & Water Conservation District

903 Hanshaw Road Ithaca, NY,14850

Craig Schutt, District Manager

Phone: 257-3820/6

Email: craigschutt@hotmail.com

The mission of the Tompkins County Soil and Water Conservation District is to assist citizens and units of local government in making sound decisions concerning the management of soil, water, and related natural resources. The District is governed by a Board of Directors and is operated by six full-time staff members including a District Manager, Secretary/ Treasurer, Grazing Technician, Resource Conservation Specialist, Education Coordinator and a Conservation Technician. The District staff members provide technical assistance to the residents of Tompkins County in the areas of soil, water, and other natural resource conservation issues.

1705 SOIL & WATER CONSERVATION - LOCALLY CONTROLLED SPENDING

| | 2002 | 2003 | 2004 | 2005 | 2006 |
|--|--------|--------|--------|---------|---------|
| CONTRACTUAL | 74,323 | 74,323 | 74,323 | 100,000 | 104,000 |
| TOTAL EXPENSE | 74,323 | 74,323 | 74,323 | 100,000 | 104,000 |
| Total County Cost | 74,323 | 74,323 | 74,323 | 100,000 | 104,000 |
| Total Soil & Water Conservation District | 74,323 | 74,323 | 74,323 | 100,000 | 104,000 |

Tompkins Consolidated Area Transit

Willow Avenue Ithaca, NY,14850

Joe Turcotte, General Manager

Phone: 277-9388 x444

Email: information@tcatmail.com

Tompkins Consolidated Area Transit (TCAT) is a joint venture of Cornell University, the City of Ithaca, and Tompkins County to provide public transit service to Tompkins County and a portion of Tioga County. The program also supports Gadabout transportation services to senior citizens and disabled persons and para-transit service in compliance with the Americans with Disabilities Act.

4800 PUBLIC TRANSPORTATION - LOCALLY CONTROLLED SPENDING

| | 2002 | 2003 | 2004 | 2005 | 2006 |
|--|------------|------------|------------|------------|------------|
| CONTRACTUAL | 3,851,946 | 3,845,693 | 3,850,930 | 3,950,930 | 4,061,548 |
| EMPLOYEE BENEFITS | 13,520 | 14,793 | 22,063 | 36,780 | 22,636 |
| PERSONAL SERVICES | 52,000 | 54,790 | 56,571 | 56,571 | 58,043 |
| NON PROPERTY TAXES | 0 | 0 | -172,000 | -364,000 | -364,000 |
| STATE AID | -3,000,000 | -3,000,000 | -3,000,000 | -3,000,000 | -3,000,000 |
| Total County Cost | 917,466 | 915,276 | 757,564 | 680,281 | 778,227 |
| Total Tompkins Consolidated Area Transit | 917,466 | 915,276 | 757,564 | 680,281 | 778,227 |

Note: 2002-2006 are adopted budgets

Mandated Payments are payments the County it is required to make according to state or federal law, or as a result of court decisions.

Mandated Responsibilities are services the County is required to provide, including administration of mandated payments.

Tompkins County Area Development

200 East Buffalo Street Ithaca, NY,14850

Michael Stamm, Executive Director

Phone: 273-0005

Email: mbstamm@lightlink.com

Tompkins County Area Development's core mission is to retain and create quality employment opportunities for local residents as well as strengthen the local tax base. TCAD helps existing businesses to expand, helps entrepreneurs start new businesses, and attracts business to the community from other locations. Guided by its Economic Development Strategy, TCAD also seeks to improve the infrastructure that supports business development and enhances the general quality of life. This includes airport service, workforce development, sewer and water infrastructure, industrial sites, and technical support to businesses and municipalities.

3000 T.C. AREA DEVELOPMENT - LOCALLY CONTROLLED SPENDING

| | 2002 | 2003 | 2004 | 2005 | 2006 |
|--|--------|--------|--------|--------|--------|
| CONTRACTUAL | 75,825 | 60,660 | 10,000 | 10,000 | 10,000 |
| TOTAL EXPENSE | 75,825 | 60,660 | 10,000 | 10,000 | 10,000 |
| Total County Cost | 75,825 | 60,660 | 10,000 | 10,000 | 10,000 |
| Total Tompkins County Area Development | 75,825 | 60,660 | 10,000 | 10,000 | 10,000 |

Tourism Promotion & Community Arts Partnership

125 E. Court Street Ithaca, NY,14850

Jackie Kippola, Risk Manager

Phone: 607-274-5551

Email: jkippola@tompkins-co.org

Tourism Promotion & Community Arts Partnership is funded by the Hotel Room Occupancy Tax, which was established by Local Law No. 4 in 1989. Tourism Promotion & Community Arts Partnership's mission is to strengthen Tompkins County's tourism products and marketing to insure a healthy tourism industry in the county. The Convention and Visitors Bureau is supported by these funds, and other initiatives are also financed by this program to encourage the development of, and out-of-county marketing for, attractions, events, and activities that will increase stay-over visitors in Tompkins County. Hotel room occupancy taxes are used for the enhancement of the general economy of Tompkins County though promotion of tourism, particularly through support of the Convention and Visitors Bureau.

3100 TOURISM - LOCALLY CONTROLLED SPENDING

| | 2002 | 2003 | 2004 | 2005 | 2006 |
|--|----------|----------|------------|------------|------------|
| CONTRACTUAL | 650,000 | 979,530 | 1,245,000 | 1,349,200 | 1,328,865 |
| TOTAL EXPENSE | 650,000 | 979,530 | 1,245,000 | 1,349,200 | 1,328,865 |
| NON PROPERTY TAXES | -650,000 | -979,530 | -1,140,000 | -1,200,000 | -1,328,865 |
| TOTAL REVENUE | -650,000 | -979,530 | -1,140,000 | -1,200,000 | -1,328,865 |
| Total County Cost | 0 | 0 | 105,000 | 149,200 | 0 |
| Total Tourism Promotion & Community Arts | 0 | 0 | 105,000 | 149,200 | 0 |

Note: 2002-2006 are adopted budgets

Mandated Payments are payments the County it is required to make according to state or federal law, or as a result of court decisions.

Mandated Responsibilities are services the County is required to provide, including administration of mandated payments.

PUBLIC SAFETY COMMITTEE

County Departments

Assigned Counsel

171 E. State Street, Center Ithaca Box 149 Phone: 272-7487

Robert Stolp, Supervising Attorney *Email:*

Assigned Counsel receives and reviews all applications for free attorney services and determines eligibility. Financial eligibility levels include: automatic eligibility for public assistance, poverty level, and inability to afford counsel. Attorneys are provided for charges including violations, misdemeanors, felonies, and appeals in criminal court, and most matters in family court.

3200 PLANNING AND COORDINATION - ASSIGNED COUNSEL - MANDATED RESPONSIBILITY

This budget item provides the administrative support for the Assigned Council program, including salaries, computers, fax machines, copier, telephone, postage, office supplies and equipment rental.

| | 2002 | 2003 | 2004 | 2005 | 2006 |
|-------------------|---------|---------|---------|---------|---------|
| CONTRACTUAL | 7,067 | 6,242 | 6,045 | 6,045 | 4,000 |
| EMPLOYEE BENEFITS | 23,716 | 25,163 | 36,299 | 36,637 | 37,036 |
| EQUIPMENT | 5,512 | 0 | 0 | 0 | 1,000 |
| PERSONAL SERVICES | 91,217 | 93,704 | 93,075 | 93,940 | 94,964 |
| ROLLOVER | -5,512 | -1,882 | 0 | -1,203 | 0 |
| SUPPLIES | 700 | 700 | 700 | 700 | 1,000 |
| TOTAL EXPENSE | 122,700 | 123,927 | 136,119 | 136,119 | 138,000 |
| Total County Cost | 122,700 | 123,927 | 136,119 | 136,119 | 138,000 |

3205 ASSIGNED COUNSEL ATTYS. - MANDATED PAYMENTS

This mandated program of the Assigned Council office pays for attorneys assigned to clients who are indigent. Assigned cases cover all criminal law proceedings and some family court proceedings such as custody, visitation, neglect and abuse, violations of support and other specialized matters. The program extends to all town and village courts, county court and family court.

| | 2002 | 2003 | 2004 | 2005 | 2006 |
|------------------------|---------|---------|-----------|-----------|-----------|
| CONTRACTUAL | 650,000 | 650,000 | 1,300,000 | 1,200,000 | 1,450,000 |
| TOTAL EXPENSE | 650,000 | 650,000 | 1,300,000 | 1,200,000 | 1,450,000 |
| MISCELL LOCAL SOURCES | 0 | 0 | 0 | -200,000 | -273,000 |
| Total County Cost | 650,000 | 650,000 | 1,300,000 | 1,000,000 | 1,177,000 |
| Total Assigned Counsel | 772,700 | 773,927 | 1,436,119 | 1,136,119 | 1,315,000 |

Note: 2002-2006 are adopted budgets

District Attorney 320 N Tioga St Ithaca, NY,14850 George Dentes (Retired), District Attorney

Gwen Wilkinson (2006 Elect)** The Tompkins County District Attorney's Office is responsible for prosecuting criminal offenses defined under State law, committed within Tompkins County. A broad range of offenses are prosecuted, including the most serious felonies (murder, rape, robbery, etc.) down to traffic infractions (e.g., speeding).

3300 CRIMINAL PROSECUTION - MANDATED RESPONSIBILITY

The role of the District Attorney's Office is defined in County Law 700(1), which states, "It shall be the duty of every district attorney to conduct all prosecutions for crimes and offenses cognizable by the courts of the county for which he shall have been elected or appointed."

Phone: (607) 274-5461

We thus prosecute a wide range of offenses, including the most serious felonies (e.g., murder, rape, robbery, burglary, child abuse, aggravated assault, drug trafficking) down to misdemeanors (e.g., DWI, petit larceny, simple assault, drug possession), violations (e.g., harassment, disorderly conduct), and even traffic offenses (e.g., speeding). Our attorneys appear in County Court, the Grand Jury, Ithaca City Court, 9 town courts, and 2 village courts, as well as appellate courts in Albany.

In most cases, our work begins when the defendant is first arraigned in court and ends after trial or guilty plea when the defendant is sentenced, but we are also involved as needed in pre-arrest investigative steps (e.g., issuing subpoenas and drafting search warrants) and in post-judgment proceedings (e.g., violations of probation, appeals, habeas corpus, and extradition).

We aid the victims of crimes by explaining the court process, guiding them through court appearances, obtaining their input regarding the desired outcome, and seeking restitution for their out-of-pocket losses.

| | 2002 | 2003 | 2004 | 2005 | 2006 |
|-------------------------|----------|----------|-----------|-----------|-----------|
| CONTRACTUAL | 44,511 | 51,862 | 45,184 | 46,004 | 46,002 |
| EMPLOYEE BENEFITS | 159,923 | 198,437 | 284,225 | 297,573 | 302,862 |
| PERSONAL SERVICES | 615,090 | 734,957 | 728,785 | 763,011 | 776,570 |
| ROLLOVER | 0 | 0 | -35,986 | 0 | -20,631 |
| SUPPLIES | 16,088 | 14,088 | 13,298 | 14,838 | 14,838 |
| TOTAL EXPENSE | 835,612 | 999,344 | 1,035,506 | 1,121,426 | 1,119,641 |
| MISCELL LOCAL SOURCES | -46,220 | -46,220 | -50,183 | -53,955 | -55,358 |
| STATE AID | -135,000 | -137,322 | -118,695 | -118,695 | -113,671 |
| TOTAL REVENUE | -181,220 | -183,542 | -168,878 | -172,650 | -169,029 |
| Total County Cost | 654,392 | 815,802 | 866,628 | 948,776 | 950,612 |
| Total District Attorney | <u> </u> | 815,802 | 866,628 | 948,776 | 950,612 |

Note: 2002-2006 are adopted budgets

Mandated Payments are payments the County it is required to make according to state or federal law, or as a result of court decisions.

Mandated Responsibilities are services the County is required to provide, including administration of mandated payments.

Emergency Response

92 Brown Road Ithaca, NY,14850

Lee Shurtleff, Director

Phone: 257-3888

Email: Ishurtleff@tompkins-co.org

The Department of Emergency Response oversees the countywide emergency dispatch and communications system that allows residents to dial 911 to receive emergency medical, fire, police, or other emergency help from any phone in Tompkins County. The E-911 system, through the use of computer-aided dispatch, is able to locate the address and phone ID of the caller and also to maintain communication with fire, police, hospital, and other emergency personnel in the field. The department implements Mutual Aid/Disaster Plans which provide for fire, emergency, medical, and other agency assistance when local services have exceeded their equipment and personnel resources. In coordination with Tompkins-Cortland Community College, the department provides training of emergency medical personnel; and with the office of Fire Prevention and Control of New York State, provides fire training for 16 local fire departments.

3500 PLANNING AND COORDINATION - EMERGENCY RESPONSE - LOCALLY CONTROLLED

The Director, Department of Emergency Response oversees the E911 Communications daily operation. The purpose of E911 Communications is to receive calls for public safety, obtain vital information, determine and dispatch appropriate emergency response, and establish and maintain continuous two-way voice communications with emergency responders. The program encompasses all aspects of the County's extensive wireless communications network and provides critical information and data to responders and affiliated agencies. Additionally, the Department coordinates training and response activities for fire and emergency medical services throughout the County and implements multiple emergency management plans.

| | 2002 | 2003 | 2004 | 2005 | 2006 |
|-----------------------|-----------|-----------|-----------|-----------|-----------|
| CONTRACTUAL | 218,624 | 281,085 | 352,416 | 242,928 | 296,100 |
| EMPLOYEE BENEFITS | 196,929 | 220,880 | 369,227 | 446,174 | 466,808 |
| EQUIPMENT | 0 | 63,000 | 0 | 0 | 0 |
| PERSONAL SERVICES | 782,616 | 818,075 | 946,735 | 1,144,033 | 1,196,936 |
| ROLLOVER | 0 | -48,603 | 0 | -14,000 | 0 |
| SUPPLIES | 34,400 | 34,400 | 28,400 | 28,400 | 26,500 |
| TOTAL EXPENSE | 1,232,569 | 1,368,837 | 1,696,778 | 1,847,535 | 1,986,344 |
| FEDERAL AID | -16,313 | -53,074 | -17,871 | -23,511 | 0 |
| INTERFUND REVENUES | -3,546 | -3,546 | -2,716 | -2,716 | -2,000 |
| MISCELL LOCAL SOURCES | 0 | 0 | -73,500 | -147,000 | 0 |
| NON PROPERTY TAXES | -152,800 | -280,000 | -300,000 | -250,000 | -417,000 |
| STATE AID | 0 | -10,000 | -10,000 | -10,000 | -33,510 |
| TOTAL REVENUE | -172,659 | -346,620 | -404,087 | -433,227 | -452,510 |
| Total County Cost | 1,059,910 | 1,022,217 | 1,292,691 | 1,414,308 | 1,533,834 |

3504 FIREFIGHTING & EMS - LOCALLY CONTROLLED SPENDING

Pursuant to the Municipal Health Services Plan, County Emergency Medical Service activities, including training, response and communications, are coordinated by the Department of Emergency Response in cooperation with the County Health Department.

| | 2002 | 2003 | 2004 | 2005 | 2006 |
|--------------------------|-----------|-----------|-----------|-----------|-----------|
| CONTRACTUAL | 31,180 | 31,180 | 31,180 | 31,180 | 0 |
| EMPLOYEE BENEFITS | 23,770 | 23,463 | 28,648 | 33,979 | 34,605 |
| PERSONAL SERVICES | 91,423 | 86,898 | 73,456 | 87,125 | 88,732 |
| ROLLOVER | 0 | -29,398 | 0 | 0 | 0 |
| SUPPLIES | 3,600 | 3,600 | 3,600 | 3,600 | 500 |
| TOTAL EXPENSE | 149,973 | 115,743 | 136,884 | 155,884 | 123,837 |
| STATE AID | -37,861 | -29,559 | -36,572 | -36,572 | -26,770 |
| TOTAL REVENUE | -37,861 | -29,559 | -36,572 | -36,572 | -26,770 |
| Total County Cost | 112,112 | 86,184 | 100,312 | 119,312 | 97,067 |
| Total Emergency Response | 1,172,022 | 1,108,401 | 1,393,003 | 1,533,620 | 1,630,901 |

Note: 2002-2006 are adopted budgets

Mandated Payments are payments the County it is required to make according to state or federal law, or as a result of court decisions.

Mandated Responsibilities are services the County is required to provide, including administration of mandated payments.

Probation and Community Justice Department

320 W State Street Ithaca, NY,14850

Kathryn Leinthall, Director Email: kleinthall@tompkins-co.org

The Department of Probation and Community Justice provides the following mandatory services, stipulated within the Executive Law, as follows (1) Intake, defined as a service for Family Court cases, designed to resolve problems on a voluntary basis and refer only those matters that require Court intervention; (2) Investigations, defined as a service whereby Probation Officers look into the legal and social background of persons who have been convicted of crimes, or of those charged with violations of articles within the Family Court Act, or of persons interested in finalizing a private adoption, in order to offer a recommendation to the Court with regard to sentence or disposition; (3) Supervision, defined as the monitoring of individuals sentenced to or placed on Probation, for the purpose of guaranteeing their compliance with specific Court-ordered conditions. The Probation Department also offers discretionary services including a wide range of alternative programs, designed to function together as a system of graduated sanctions. The services include differential supervision, community service, specialized caseloads, electronic monitoring, drug courts, and day reporting. Additionally, probation officers conduct drug testing and monitor compliance. When probationers fail to comply with their conditions of Probation, officers are charged with the responsibility of reporting to the courts and, if necessary, filing a Violation of Probation. Additionally, clients who perform well while under supervision are recommended for early, honorable discharge from Probation.

Phone: 607-274-5380

3700 ALTERNATIVES TO INCARC. - LOCALLY CONTROLLED SPENDING

This Probation Department program is designed to identify individuals appropriate for alternatives to incarceration services or in combination with a reduced period of incarceration. The program encompasses Pre-Trial Services, Drug Court, and Community Service Programs.

| | 2002 | 2003 | 2004 | 2005 | 2006 |
|--------------------------|----------|----------|----------|----------|----------|
| CONTRACTUAL | 11,338 | 10,905 | 123,273 | 137,337 | 76,830 |
| EMPLOYEE BENEFITS | 119,021 | 113,221 | 201,407 | 198,968 | 218,636 |
| EQUIPMENT | 1,200 | 1,200 | 1,200 | 2,600 | 5,475 |
| PERSONAL SERVICES | 457,772 | 419,336 | 516,430 | 510,178 | 560,603 |
| ROLLOVER | -5,808 | 0 | -58,030 | 0 | -9,286 |
| SUPPLIES | 2,740 | 2,740 | 4,040 | 4,730 | 5,250 |
| TOTAL EXPENSE | 586,263 | 547,402 | 788,320 | 853,813 | 857,508 |
| DEPARTMENTAL INCOME | -19,446 | -760 | -760 | -760 | -760 |
| FEDERAL AID | -1,000 | 0 | 0 | 0 | 0 |
| STATE AID | -156,204 | -140,692 | -144,494 | -143,570 | -165,189 |
| TOTAL REVENUE | -176,650 | -141,452 | -145,254 | -144,330 | -165,949 |
| Total County Cost | 409.613 | 405.950 | 643.066 | 709.483 | 691.559 |

Note: 2002-2006 are adopted budgets

Mandated Payments are payments the County it is required to make according to state or federal law, or as a result of court decisions.

Mandated Responsibilities are services the County is required to provide, including administration of mandated payments.

3800 CORE PROBATION SERVICES - MANDATED RESPONSIBILITY

The mandated functions of the Probation Department are Intake, Investigations and Supervision. These services are designed to divert from the courts any matters that can be remedied through voluntary agreements; to provide the courts and other agencies with accurate information to assist in decision-making; to provide public protection while preparing court-ordered individuals for independent, law-abiding living while providing restitution and/or reparation to victims of criminal acts.

| | 2002 | 2003 | 2004 | 2005 | 2006 |
|--------------------------|-----------|-----------|-----------|-----------|-----------|
| CONTRACTUAL | 46,451 | 41,623 | 42,841 | 33.116 | 36,398 |
| EMPLOYEE BENEFITS | 231,766 | 265,855 | 399,026 | 416,685 | 436,279 |
| EQUIPMENT | 4,800 | 4,800 | 4,800 | 10,400 | 21,901 |
| PERSONAL SERVICES | 891,912 | 984,644 | 1,023,143 | 1,068,430 | 1,118,666 |
| ROLLOVER | -23,235 | -38,029 | -65,078 | 0 | -37,146 |
| SUPPLIES | 5,120 | 5,120 | 5,220 | 5,220 | 4,500 |
| TOTAL EXPENSE | 1,156,814 | 1,264,013 | 1,409,952 | 1,533,851 | 1,580,598 |
| DEPARTMENTAL INCOME | -21,540 | -26,540 | -26,540 | -26,540 | -26,540 |
| MISCELL LOCAL SOURCES | -5,100 | -2,000 | -2,000 | -144,953 | -145,620 |
| STATE AID | -320,986 | -303,307 | -260,058 | -253,141 | -271,766 |
| TOTAL REVENUE | -347,626 | -331,847 | -288,598 | -424,634 | -443,926 |
| Total County Cost | 809.188 | 932.166 | 1.121.354 | 1.109.217 | 1.136.672 |

3850 PLNG. & COORD. (PROBAT.) - MANDATED RESPONSIBILITY

This program provides planning and coordination for Probation and Alternatives to Incarceration (ATI) services.

| | 2002 | 2003 | 2004 | 2005 | 2006 |
|-----------------------|---------|---------|---------|---------|---------|
| CONTRACTUAL | 200 | 200 | 200 | 838 | 217 |
| EMPLOYEE BENEFITS | 29,004 | 31,402 | 56,314 | 56,125 | 57,692 |
| PERSONAL SERVICES | 111,553 | 116,304 | 144,396 | 143,911 | 147,928 |
| MISCELL LOCAL SOURCES | 0 | 0 | -28,720 | -28,997 | -28,997 |
| STATE AID | -37,482 | -33,495 | -29,251 | -30,535 | -30,953 |
| TOTAL REVENUE | -37,482 | -33,495 | -57,971 | -59,532 | -59,950 |
| Total County Cost | 103,275 | 114,411 | 142,939 | 141,342 | 145,887 |

4450 ATI INITIATIVES - LOCALLY CONTROLLED SPENDING

This Probation Department program is designed to expand the range of alternatives to incarceration in order to offer a full range of client services best known as a system of graduated sanctions offered through regular Probation and through programs available at the Community Justice Center. Reliance is placed on the use of existing services augmented by the creation of new programs of an educational and therapeutic nature.

| | 2002 | 2003 | 2004 | 2005 | 2006 |
|-----------------------|----------|----------|----------|----------|---------|
| CONTRACTUAL | 283,149 | 41,368 | 48,790 | 27,694 | 26,991 |
| EMPLOYEE BENEFITS | 77,173 | 21,967 | 47,219 | 60,667 | 58,857 |
| EQUIPMENT | 46,740 | 2,540 | 0 | 5,000 | 5,000 |
| PERSONAL SERVICES | 201,367 | 81,358 | 121,074 | 155,555 | 150,916 |
| ROLLOVER | 0 | -144,080 | -162,355 | -121,773 | -17,317 |
| SUPPLIES | 113,200 | 8,800 | 6,200 | 6,304 | 6,800 |
| TOTAL EXPENSE | 721,629 | 11,953 | 60,928 | 133,447 | 231,247 |
| MISCELL LOCAL SOURCES | -40,563 | 0 | 0 | 0 | 0 |
| STATE AID | -114,877 | 10,498 | -28,977 | -39,835 | -38,143 |
| TOTAL REVENUE | -155,440 | 10,498 | -28,977 | -39,835 | -38,143 |
| Total County Cost | 566,189 | 22,451 | 31,951 | 93,612 | 193,104 |

Note: 2002-2006 are adopted budgets

Mandated Payments are payments the County it is required to make according to state or federal law, or as a result of court decisions.

Mandated Responsibilities are services the County is required to provide, including administration of mandated payments.

4550 CRIMINAL JUSTICE COORD - LOCALLY CONTROLLED SPENDING

This program was established specifically for the implementation of the domestic violence STOP grant from New York State.

| | 2002 | 2003 | 2004 | 2005 | 2006 |
|---------------------------------------|-----------|-----------|-----------|-----------|-----------|
| CONTRACTUAL | 287,754 | 0 | 0 | 9,387 | 7,510 |
| EMPLOYEE BENEFITS | 13,768 | 0 | 0 | 488 | 390 |
| EQUIPMENT | 1,040 | 0 | 0 | 0 | 0 |
| PERSONAL SERVICES | 52,953 | 0 | 0 | 1,250 | 1,000 |
| SUPPLIES | 3,600 | 0 | 0 | 0 | 0 |
| TOTAL EXPENSE | 359,115 | 0 | 0 | 11,125 | 8,900 |
| FEDERAL AID | -299,115 | 0 | 0 | 0 | 0 |
| STATE AID | -60,000 | 0 | 0 | -11,125 | -8,900 |
| TOTAL REVENUE | -359,115 | 0 | 0 | -11,125 | -8,900 |
| Total County Cost | 0 | 0 | 0 | 0 | 0 |
| Total Probation and Community Justice | 1,888,265 | 1,474,978 | 1,939,310 | 2,053,654 | 2,167,222 |

Note: 2002-2006 are adopted budgets

Mandated Payments are payments the County it is required to make according to state or federal law, or as a result of court decisions. Mandated Responsibilities are services the County is required to provide, including administration of mandated payments. Locally Controlled Spending are costs of operating County government and maintaining non-mandated programs that the Legislature has approved.

Sheriff's Office

779 Warren Road Ithaca, NY,14850

Peter Meskill, Sheriff Email: pmeskill@tompkins-co.org

The Tompkins County Sheriff's Office, in collaboration with surrounding community agencies, is an active participant in building and strengthening community partnerships that progressively foster the public safety interests of the County's residents and visitors. The Sheriff's Office team continually strives to inspire the confidence and respect of the community it serves, through all-inclusive leadership and accountability. The Sheriff's Office encourages innovative concepts that promote development in new directions, focus on achieving exceptional service to the public, and continually aim to be a model of excellence in the area of law enforcement.

4000 CIVIL DIVISION (SHERIFF) - MANDATED RESPONSIBILITY

The Civil Division of the Tompkins County Sheriff's Office performs administrative, clerical, civil and reception functions for the entire Sheriffs Office. The goal of this division is to manage and maintain all records, fulfill all civil functions of the office and provide support and planning, define policy and procedures, set goals and objectives for the entire Sheriff's Office and monitor all agency activities.

Phone: 257-1345

| | 2002 | 2003 | 2004 | 2005 | 2006 |
|-----------------------|----------|----------|----------|----------|----------|
| CONTRACTUAL | 25,600 | 19,952 | 20,200 | 22,500 | 22,500 |
| EMPLOYEE BENEFITS | 105,068 | 92,995 | 145,522 | 138,191 | 141,518 |
| PERSONAL SERVICES | 404,111 | 344,428 | 373,134 | 354,335 | 362,867 |
| SUPPLIES | 16,850 | 15,250 | 15,250 | 14,750 | 14,750 |
| TOTAL EXPENSE | 551,629 | 472,625 | 554,106 | 529,776 | 541,635 |
| DEPARTMENTAL INCOME | -120,000 | -120,000 | -120,000 | -140,000 | -140,000 |
| LICENSE & PERMITS | -2,880 | -2,880 | -2,500 | -2,500 | -2,500 |
| MISCELL LOCAL SOURCES | -500 | -500 | 0 | 0 | 0 |
| Total County Cost | 428,249 | 349,245 | 431,606 | 387,276 | 399,135 |

4200 LAW ENFORCEMENT DIVISION - LOCALLY CONTROLLED SPENDING

The goal of the Law Enforcement Division is to provide a county-wide law enforcement presence, routine patrols, pro-active programs to minimize crime and highway accidents and provide enough personnel to answer and thoroughly investigate complaints in a timely fashion. We also strive to ensure all reported crimes of a felony nature and serious misdemeanors are investigated in a complete, efficient and expeditious manner that delivers the service that the public demands and expects. The division also reviews, reports, and assists the administration with internal affairs investigations.

| | 2002 | 2003 | 2004 | 2005 | 2006 |
|---------------------------|-----------|-----------|-----------|-----------|-----------|
| CONTRACTUAL | 69,900 | 58,900 | 61,900 | 61,900 | 71,900 |
| EMPLOYEE BENEFITS | 431,880 | 529,559 | 805,046 | 843,089 | 871,323 |
| EQUIPMENT | 131,000 | 124,460 | 123,000 | 158,000 | 158,000 |
| PERSONAL SERVICES | 1,661,078 | 1,949,586 | 2,064,226 | 2,173,314 | 2,234,232 |
| ROLLOVER | 0 | -232,080 | 0 | 0 | 0 |
| SUPPLIES | 102,550 | 111,500 | 112,300 | 137,700 | 152,700 |
| TOTAL EXPENSE | 2,396,408 | 2,541,925 | 3,166,472 | 3,374,003 | 3,488,155 |
| FEDERAL AID | -2,500 | -12,700 | -255,000 | -235,000 | -241,000 |
| FINES & FORFEITURES | 0 | -255,500 | 0 | 0 | 0 |
| MISCELL LOCAL SOURCES | -25,000 | -25,000 | -20,000 | -40,000 | -40,000 |
| SALE OF PROPERTY/COMPEN F | -16,000 | -34,500 | -25,000 | -25,000 | -20,000 |
| STATE AID | -44,000 | -44,000 | -47,500 | -72,000 | -40,500 |
| TOTAL REVENUE | -87,500 | -371,700 | -347,500 | -372,000 | -341,500 |
| Total County Cost | 2,308,908 | 2,170,225 | 2,818,972 | 3,002,003 | 3,146,655 |

Note: 2002-2006 are adopted budgets

Mandated Payments are payments the County it is required to make according to state or federal law, or as a result of court decisions.

Mandated Responsibilities are services the County is required to provide, including administration of mandated payments.

4300 COURT SECURITY - LOCALLY CONTROLLED SPENDING

The Court Security Unit, administered by the Sheriff's Office, is responsible for ensuring the daily safety of all public and staff members conducting business at the Tompkins County Court House.

| | 2002 | 2003 | 2004 | 2005 | 2006 |
|------------------------|-----------|-----------|-----------|-----------|-----------|
| CONTRACTUAL | 1,650 | 1,650 | 1,200 | 1,200 | 1,200 |
| EMPLOYEE BENEFITS | 31,423 | 33,655 | 44,653 | 44,653 | 44,653 |
| PERSONAL SERVICES | 164,452 | 158,278 | 162,830 | 162,830 | 162,830 |
| SUPPLIES | 1,400 | 1,400 | 1,400 | 1,400 | 1,400 |
| TOTAL EXPENSE | 198,925 | 194,983 | 210,083 | 210,083 | 210,083 |
| STATE AID | -198,925 | -194,983 | -210,083 | -210,083 | -210,083 |
| TOTAL REVENUE | -198,925 | -194,983 | -210,083 | -210,083 | -210,083 |
| Total County Cost | 0 | 0 | 0 | 0 | 0 |
| Total Sheriff's Office | 2,737,157 | 2,519,470 | 3,250,578 | 3,389,279 | 3,545,790 |

Sheriff's Office - Jail

Peter Meskill, Sheriff

It is the responsibility of the Corrections Division of the Tompkins County Sheriff's Office to provide a safe and secure environment for inmates committed to the custody of the Sheriff, as well as for service providers, visitors, and staff.

4400 CORRECTIONS - MANDATED RESPONSIBILITY

The goal of the Corrections Divison of the County Sheriff's Office is to provide a safe and secure facility for people remanded to the custody of the Sheriff.

| | 2002 | 2003 | 2004 | 2005 | 2006 |
|-------------------------|-----------|-----------|-----------|-----------|-----------|
| CONTRACTUAL | 34,875 | 30,375 | 29,900 | 49,935 | 51,935 |
| EMPLOYEE BENEFITS | 420,830 | 562,656 | 895,945 | 807,658 | 832,966 |
| EQUIPMENT | 8,000 | 6,500 | 12,000 | 12,000 | 12,000 |
| PERSONAL SERVICES | 1,618,581 | 2,083,912 | 2,297,296 | 2,071,248 | 2,135,811 |
| ROLLOVER | -111,000 | -33,799 | 0 | -18,000 | 0 |
| SUPPLIES | 221,850 | 222,050 | 220,200 | 222,500 | 242,373 |
| TOTAL EXPENSE | 2,193,136 | 2,871,694 | 3,455,341 | 3,145,341 | 3,275,085 |
| FEDERAL AID | -500 | -6,000 | 0 | 0 | 0 |
| MISCELL LOCAL SOURCES | -3,000 | -5,000 | 0 | 0 | 0 |
| STATE AID | -20,000 | -20,000 | -79,000 | -89,000 | -94,000 |
| USE OF MONEY & PROPERTY | -40,000 | -57,000 | -36,000 | -36,000 | -31,000 |
| TOTAL REVENUE | -63,500 | -88,000 | -115,000 | -125,000 | -125,000 |
| Total County Cost | 2,129,636 | 2,783,694 | 3,340,341 | 3,020,341 | 3,150,085 |

4405 MEDICAL AND BOARDING - MANDATED PAYMENTS

This funding covers provision of medical care and/or boarding for inmates of the Tompkins County Jail as set forth by the New York State Commission of Corrections.

| | 2002 | 2003 | 2004 | 2005 | 2006 |
|-------------------------------|-----------|-----------|-----------|-----------|-----------|
| CONTRACTUAL | 155,000 | 175,000 | 225,000 | 261,162 | 261,162 |
| Total County Cost | 155,000 | 175,000 | 225,000 | 261,162 | 261,162 |
| Total Sheriff's Office - Jail | 2,284,636 | 2,958,694 | 3,565,341 | 3,281,503 | 3,411,247 |

Note: 2002-2006 are adopted budgets

Mandated Payments are payments the County it is required to make according to state or federal law, or as a result of court decisions.

Mandated Responsibilities are services the County is required to provide, including administration of mandated payments.

Stop DWI - Planning Department

121 E Court Street Ithaca, NY,14850

Joan Jurkowich, Coordinator

Phone: 274-5560

Email: planning@tompkins-co.org

Tompkins County Stop-DWI addresses the need for increased public safety on our roads due to the continued presence of drunk/drugged drivers. Through public information and education efforts, information about impaired driving is disseminated. The program also provides assistance to victims, families and friends. The overall mission is to create a greater level of public safety presence on the roads of Tompkins County and to reduce alcohol-related traffic injuries and fatalities.

3900 STOP DWI - LOCALLY CONTROLLED SPENDING

| | 2002 | 2003 | 2004 | 2005 | 2006 |
|--------------------------------------|----------|----------|----------|----------|----------|
| CONTRACTUAL | 126,510 | 126,785 | 165,198 | 165,563 | 175,941 |
| EMPLOYEE BENEFITS | 13,700 | 14,900 | 0 | 0 | 0 |
| EQUIPMENT | 23,900 | 25,670 | 15,002 | 20,437 | 15,559 |
| PERSONAL SERVICES | 53,092 | 55,185 | 0 | . 0 | 0 |
| SUPPLIES | 8,000 | 9,950 | 7,250 | 6,000 | 6,000 |
| TOTAL EXPENSE | 225,202 | 232,490 | 187,450 | 192,000 | 197,500 |
| FINES & FORFEITURES | -225,202 | -232,490 | -187,450 | -192,000 | -197,500 |
| Total County Cost | 0 | 0 | 0 | 0 | 0 |
| Total Stop DWI - Planning Department | | 0 | 0 | = | 0 |

County Supported Agencies

Community Dispute Resolution Center

402 E State Street Ithaca, NY,14850 Judy Saul, Executive Director

Judy Saul, Executive Director

Email: saul@cdrc.org

The Community Dispute Resolution Center (CDRC) helps individuals, groups and organizations resolve consumer/merchant complaints, landlord/tenant complaints, neighborhood problems, family conflicts, interpersonal disputes, and minor criminal

Phone: 273-9347

complaints through the processes of conciliation, mediation and education about cooperative conflict resolution.

4504 COMM. DISPUTE RESO. CTR. - LOCALLY CONTROLLED SPENDING

| | 2002 | 2003 | 2004 | 2005 | 2006 |
|------------------------------------|--------|--------|--------|---------|---------|
| CONTRACTUAL | 45,815 | 40,080 | 41,143 | 41,143 | 41,143 |
| TOTAL EXPENSE | 45,815 | 40,080 | 41,143 | 41,143 | 41,143 |
| NON PROPERTY TAXES | 0 | 0 | 0 | -16,799 | -16,799 |
| TOTAL REVENUE | 0 | 0 | 0 | -16,799 | -16,799 |
| Total County Cost | 45,815 | 40,080 | 41,143 | 24,344 | 24,344 |
| Total Community Dispute Resolution | 45,815 | 40,080 | 41,143 | 24,344 | 24,344 |

Note: 2002-2006 are adopted budgets

Mandated Payments are payments the County it is required to make according to state or federal law, or as a result of court decisions.

Mandated Responsibilities are services the County is required to provide, including administration of mandated payments.

OAR Bail Program

403 N Plain Street Ithaca, NY,14850

Olan Mack, Executive Director

Phone: 272-7885

Email: oartc@cornell.edu

The Bail Program, in addition to keeping families together or returning providers to their workplace, saves the County over \$150,000 in incarceration costs annually.

4509 OAR BAIL FUND - LOCALLY CONTROLLED SPENDING

| | 2002 | 2003 | 2004 | 2005 | 2006 |
|------------------------|--------|--------|--------|--------|--------|
| CONTRACTUAL | 62,232 | 59,786 | 61,979 | 64,979 | 71,979 |
| TOTAL EXPENSE | 62,232 | 59,786 | 61,979 | 64,979 | 71,979 |
| Total County Cost | 62,232 | 59,786 | 61,979 | 64,979 | 71,979 |
| Total OAR Bail Program | 62,232 | 59,786 | 61,979 | 64,979 | 71,979 |

Offender Aid & Restoration

403 N Plain Street Ithaca, NY,14850

Olan Mack, Executive Director

Email: oartc@cornell.edu

Offender Aid and Restoration (OAR) is a not-for-profit organization founded in 1976 to provide services and advocacy for people incarcerated in the Tompkins County Jail. OAR also provides support for the inmate's family and friends as well as ex-inmates in the community. The agency helps clients obtain equal justice before the law regardless of race, gender or economic status by providing resources, support and advocacy.

4508 OFFENDER AID & RESTORAT. - LOCALLY CONTROLLED SPENDING

| | 2002 | 2003 | 2004 | 2005 | 2006 |
|----------------------------------|---------------|--------|--------|--------|--------|
| CONTRACTUAL | 76,476 | 65,675 | 62,483 | 65,483 | 67,816 |
| ROLLOVER | 0 | 0 | 0 | 0 | -333 |
| TOTAL EXPENSE | 76,476 | 65,675 | 62,483 | 65,483 | 67,483 |
| NON PROPERTY TAXES | 0 | 0 | 0 | -4,871 | -5,204 |
| TOTAL REVENUE | 0 | 0 | 0 | -4,871 | -5,204 |
| Total County Cost | 76,476 | 65,675 | 62,483 | 60,612 | 62,279 |
| Total Offender Aid & Restoration | <u>76,476</u> | 65,675 | 62,483 | 60,612 | 62,279 |

Note: 2002-2006 are adopted budgets

Mandated Payments are payments the County it is required to make according to state or federal law, or as a result of court decisions.

Mandated Responsibilities are services the County is required to provide, including administration of mandated payments.

Glossary of Terms

Actual Budget – The actual amount of money, after adjustments, that is spent in one fiscal year.

Adopted Budget – Annual budget approved by a majority of the Legislature.

Agency – Community not-for-profit or nongovernmental organization with whom the County contracts for specific services, or funds in direct support of the agency's mission.

Allocation – Designation, by the appropriate authority, of funds to be spent.

Appropriation – A specific amount of money authorized to be spent.

Assessed Value – The assessed value is based on the market value which is defined by the Institute of Assessing Officers as "The most probable sale price of a property in terms of money in a competitive and open market, assuming that the buyer and seller are acting prudently and knowledgeable, allowing sufficient time for the sale, and assuming that the transaction is not affected by undue pressures."

Base budget – Also called "target budget," a base budget includes only the targeted amount of general revenue, any authorized rollover, and dedicated revenues. Any request or allocation above the base budget is "over target."

Bond – Used as a verb, "to bond" means to borrow money through the issuance of municipal bonds (noun) that guarantee a certain amount of interest to the bond holders.

Bond Anticipation Note (BAN) – A one-year note given to a bank in return for borrowed funds. The County may renew a BAN up to four times, after which the debt must either be paid off or converted to long-term borrowing (see Serial Bond). Interest rate on BANs may vary annually.

Benefits (or Fringe Benefits) – Employee compensation other than salary. Includes County share of health insurance premiums, Social Security tax, worker's compensation, Employee Assistance Program, administration of flex spending accounts, disability, dental insurance, wellness, and unemployment payments.

Budget – All spending authorizations and revenue estimates adopted for any fiscal/calendar year.

Capital Program – A planning guide to major, non-recurring construction, equipment purchase, and land purchase projects for the current and following five years. No non-recurring major project may be undertaken unless it is authorized in the Capital Program, but inclusion in the Program, by itself, does not authorize a project. After Capital Program approval, funds must still be appropriated in the County budget, and in nearly all cases bids must be issued and approved. If borrowing is involved, authorization by the County Legislature is required.

Cash Balance – Same as Fund Balance (see below).

COLA – Cost of living adjustment. An increase in costs based on an actual or projected increase in one of the U.S. Department of Labor or Department of Commerce indices of inflation.

Contingent Fund – An account to which funds have been appropriated for unforeseen expenses and opportunities. Money in the contingent fund must be transferred to another account from which it may then be spent.

Contractual – A spending category, defined by the statute in the New York State Comptroller's Uniform System of Accounts, that includes authorized spending for all items other than employee compensation, equipment, and supplies. Includes service and professional contracts, rent, and building repairs.

Core Service – A service delivered as part of an ongoing program of County government.

County Cost – A cost covered by locallygenerated funds, e.g. from sales tax, property tax, interest income, or other general revenues. Also called Locally-Controlled Spending or "Local Share."

Debt Load – The total amount of interest the County owes on money borrowed.

Dedicated Revenue – Revenue that is to be used for a specific purpose. Dedicated revenues include departmental fees, State aid, Federal aid, grants, repayments, and proceeds of sale of supplies, equipment, property, or services.

Deficit (or Net Deficit) – Spending in excess of revenues.

Department – The fundamental administrative unit of County government as identified in the Charter and Code.

Division – A unit of County government within a department.

Equipment – Durable goods with a value of \$50 or more. (Real property is also included in the definition of "equipment" by instruction of the New York State Comptroller's Uniform System of Accounts.)

Fiscal Lever – Spending that directly generates income. This consists primarily of matching funding, e.g. a dollar-for-dollar match. In some cases fiscal leverage works in reverse; that is, reduction in general revenues provided to a program may result in a loss of other funding.

Fiscal Policy – Established procedure for budget management.

Fiscal Target – See Target

Fringe pool (See also Benefits) – A set of accounts for the payment of all County fringe benefit obligations. The Legislature establishes the procedures for payments into and out of the pool. Payments by departments are established by the Legislature and are based, to the great extent possible, on a uniform percentage of payroll.

Functional Unit – A budget category defined by the New York State Comptroller's Uniform System of Accounts that is used in all counties, cities, towns, and villages in the state. This system allows for comparison from municipality to municipality of spending in program areas such as health, human services, law enforcement and corrections, etc.

Fund – A set of accounts within the County budget so separate and distinct from the remainder of the budget that the State Comptroller has determined that they must be segregated into various funds. Each of these funds operates like an independent budget and retains its own year-end balance. Payments from one fund to another are "interfund transfers."

Fund Balance – Any monies in the possession of Tompkins County that have not been appropriated or reserved for any specific purpose.

General Revenue – Monies received on behalf of Tompkins County as a whole and not generated by or for a specific budgeting unit. General revenues include:

- Sales tax
- Property taxes
- · Payments in lieu of taxes
- Interest earnings
- Gains from sale of real property that was not acquired by and for a particular program
- Penalty and interest on delinquent property taxes

Levy (or Tax Levy) – The amount of real property tax that must be collected to balance the budget, after all other revenues are accounted for. The total amount of property tax collected in one fiscal year.

Locally-Controlled Spending (or Local Share)

– That portion of the budget that is made up of locally-generated monies, e.g. from sales tax, property tax, department fees, or other general revenues. Locally-controlled spending, or "Local Share," does not include outside funding, such as state or federal aid, grants, or reimbursements. Also called "County Cost."

Maintenance of Effort – Currently budgeted line items that due to financial constraints will be cut if additional funding isn't provided.

Mandate – State or federal law, administrative regulation or interpretation thereof, or a decision of any court, that compels a County department or other unit of local government to do something or refrain from doing something, or to do something in a specific manner.

Mandated Responsibilities - are services the County is required to provide, including administration of mandated payments. Examples are Probation and Medicaid administration. The County can have some control over the cost by applying efficiencies or otherwise controlling the cost of *how* the mandated services are delivered.

Modified Budget – When the Department's budget is modified outside of the annual budget process by resolution.

One-time – A budget allocation that applies to one fiscal year only. A one-time allocation does not increase a base or target budget.

Over-Target Request – A request for funding above the target or base budget of a program or programs. An over-target request may be for new initiatives, for maintenance of effort, for "addbacks" of previously cut items, for replacement of equipment, for continuation of previous year over-target funding or for any other legitimate purpose of County government.

PAR Form – The Project Approval Request Form is a tool to effectuate a collaborated and coordinated process for review and approval of county sponsored projects. For the PAR purposes, Project is defined as physical, infrastructure, or programmatic additions, deletions, or modifications to buildings, highways, bridges, or other facilities.

Personal Services – Employee salaries; does not include fringe benefits.

Program – A service which is a recognized part of a department's ongoing operation and is made available to residents, clients, patients, and customers during the normal business hours of the department, and the administrative activity to support that service. The service provided lends itself to measurement of input and of outcomes.

Program Committee – A group of Legislators, appointed by the Chair of the Legislature, whose function is to oversee the activities and budgets of a set of departments and programs. Examples are the Public Safety Committee and Health and Human Services Committee. Also called "standing committee."

Rollover – Funds certified by the Director of Finance as year-end surplus within a budgeting unit. Upon the Legislature's approval, these funds may be appropriated for use in the current or following year's budget.

Self-Insurance – Money held aside, in lieu of paying insurance premiums, to pay for certain claims against the County.

Serial Bond (see also Bond Anticipation Note)

 A certificate issued by County government pledging its full faith and credit to pay the holder a specific sum, plus a specific rate of interest, on a specific date.

Target (or Fiscal Target) – The upper limit of the County sponsorship that budgeting units or designated programs may request in their budget without initiating an over-target request.

Tax Rate – The amount of real property tax charged per \$1,000 of assessed value.

Tentative Budget – Recommended or proposed budget, prior to adoption.

TILOR – (Target In Liu of Rollover) – The Department requests a permanent target increase, and offers to use departmental surplus funds to offset the expense for one year. The results is a deferred tax levy increase.

Transfer – A reduction in one appropriation and a corresponding, i.e. precisely matching, increase in another appropriation.